


2010

# TULSA SHOCK MEDIA GUIDE



# MEDIA | CHEAT SHEET

## 2010 TULSA SHOCK



**11**  
**CHANTE BLACK**  
Center • 1 Year Pro  
6'5" • 188  
Duke '09



**45**  
**KARA BRAXTON**  
C/F • 5 Years Pro  
6'6" • 225  
Georgia '05



**0**  
**SHANNA CROSSLEY**  
Guard • 3 Years Pro  
5'10" • 155  
Tennessee '06



**4**  
**AMBER HOLT**  
Forward • 2 Years Pro  
6'0" • 170  
Middle Tennessee St. '08



**22**  
**ALEXIS HORNBUCKLE**  
Guard • 2 Years Pro  
5'11" • 155  
Tennessee '08



**20**  
**MARION JONES**  
Guard • Rookie  
5'10" • 150  
North Carolina '03



**3**  
**NATASHA LACY**  
Guard • Rookie  
5'10" • 165  
Texas-El Paso '08



**12**  
**IVORY LATTA**  
Guard • 3 Years Pro  
5'6" • 143  
North Carolina '07



**23**  
**PLENETTE PIERSON**  
F/C • 7 Years Pro  
6'2" • 178  
Texas Tech '03



**5**  
**SCHOLANDA ROBINSON**  
Guard • 4 Years Pro  
5'11" • 162  
Louisiana State '06



**24**  
**OLAYINKA SANNI**  
Center • 2 Years Pro  
6'2" • 205  
West Virginia '08



**32**  
**CHRISTI THOMAS**  
F/C • 6 Years Pro  
6'4" • 198  
Georgia '04



**21**  
**AMANDA THOMPSON**  
Forward • Rookie  
6'1" • 170  
Oklahoma '10



**33**  
**ICISS TILLIS**  
C/F • 3 Years Pro  
6'5" • 165  
Duke '04



**1**  
**SHAVONTE ZELLEOUS**  
Guard • 1 Year Pro  
5'10" • 155  
Pittsburgh '09

# TULSA SHOCK



## CREDITS

Editors . . . . . Pardeep Toor, Bo Hussey  
Design, Layout and Production . . . . . Brian Deese, Bo Hussey  
Photography . . . . . Layne Murdoch  
© 2010 Tulsa Shock

All WNBA and team insignia depicted in this publication are the property of WNBA Properties, Inc. and the respective teams of the WNBA and may not be reproduced for commercial purposes without the prior written consent of WNBA Properties, Inc.

The information contained in this publication was compiled by the Tulsa Shock and is provided as a courtesy to our fans and the press and may be used only for personal or editorial purposes. Any commercial use of this information is prohibited without the prior written consent of the Tulsa Shock.





# TABLE OF CONTENTS

Credits . . . . . 1  
 Media Guidelines Information . . . . . 3  
 Staff Directory . . . . . 4

**FRONT OFFICE**

Ownership Group . . . . . 6  
 President, Steve Swetoha . . . . . 8  
 Coach & GM, Nolan Richardson . . . . . 10  
 Assistant Coach, Wayne Stehlik . . . . . 12  
 Director of Basketball Operations  
 and Assistant Coach, Tammy A. Bagby . . . . . 13  
 Staff Photos . . . . . 14

**PLAYER PROFILES**

Chante Black . . . . . 16  
 Kara Braxton . . . . . 18  
 Shanna Crossley . . . . . 20  
 Amber Holt . . . . . 22  
 Alexis Hornbuckle . . . . . 24  
 Ivory Latta . . . . . 26  
 Pienette Pierson . . . . . 28  
 Scholanda Robinson . . . . . 30  
 Olyinka Sanni . . . . . 32  
 Christi Thomas . . . . . 34  
 Iciss Tillis . . . . . 36  
 Shavonte Zellous . . . . . 38  
 Marion Jones . . . . . 40  
 Natasha Lacy . . . . . 41  
 Amanda Thompson . . . . . 42  
 Shock Roster . . . . . 43  
 How They Were Assembled . . . . . 44

**2009 SEASON REVIEW**

Shock Final Statistics . . . . . 46  
 Playoff Round-by-Round Stats . . . . . 47  
 Game-by-Game Results . . . . . 48  
 Highs and Lows . . . . . 49  
 Miscellaneous Stats . . . . . 50

**SHOCK HISTORY**

Detroit Shock History . . . . . 52  
 2008 Season in Review . . . . . 54  
 2008 Playoffs in Review . . . . . 55  
 2007 Season in Review . . . . . 56  
 2007 Playoffs in Review . . . . . 57  
 2006 Season in Review . . . . . 58  
 2006 Playoffs in Review . . . . . 59  
 2005 Season in Review . . . . . 60  
 2005 Playoffs in Review . . . . . 61  
 2004 Season in Review . . . . . 62  
 2004 Playoffs in Review . . . . . 63  
 2003 Season in Review . . . . . 64  
 2003 Playoffs in Review . . . . . 65  
 2002 Season in Review . . . . . 66  
 2001 Season in Review . . . . . 67

2000 Season in Review . . . . . 68  
 1999 Season in Review . . . . . 69  
 1999 Playoffs in Review . . . . . 70  
 1998 Season in Review . . . . . 71  
 All-Time Transactions . . . . . 72  
 All-Time Trade History . . . . . 75  
 All-Time Draft History . . . . . 76  
 All-Time Coaching History . . . . . 77  
 All-Time Roster (Alphabetical) . . . . . 78  
 Preseason Results . . . . . 88  
 Shock Honors . . . . . 89

**RECORDS**

All-Time Leaders . . . . . 92  
 Shock Team Highs . . . . . 94  
 Shock Team Lows . . . . . 96  
 Shock Miscellaneous Team . . . . . 98  
 Shock Individual Highs . . . . . 100  
 Shock Overtime . . . . . 102  
 Opponent Team Highs/Lows . . . . . 104  
 Opponent Individual Highs . . . . . 106  
 Opponent Overtime . . . . . 108  
 Year-By-Year Leaders . . . . . 110  
 Year-By-Year Comparison . . . . . 112

**OPPONENTS**

2009 WNBA Standings . . . . . 114  
 2009 WNBA Honor Roll . . . . . 115  
 WNBA Stats . . . . . 116  
 WNBA Leaders . . . . . 119  
 Atlanta Dream . . . . . 120  
 Chicago Sky . . . . . 122  
 Connecticut Sun . . . . . 124  
 Indiana Fever . . . . . 126  
 Los Angeles Sparks . . . . . 128  
 Minnesota Lynx . . . . . 130  
 New York Liberty . . . . . 132  
 Phoenix Mercury . . . . . 134  
 San Antonio Silver Stars . . . . . 136  
 Seattle Storm . . . . . 138  
 Washington Mystics . . . . . 140  
 Year-by-Year vs. Opponents . . . . . 142

**MISCELLANEOUS**

About the City of Tulsa . . . . . 144  
 BOK Center . . . . . 145  
 WNBA History . . . . . 146  
 WNBA Cares . . . . . 151  
 WNBA Court Diagram . . . . . 152  
 Officials List . . . . . 153  
 Media . . . . . 154  
 Partners . . . . . 155  
 Tickets . . . . . 156  
 Schedule . . . . . 157

# MEDIA GUIDELINES INFORMATION

## OVERVIEW

During the season, updated team information is available by contacting either member of the Shock Public Relations Department. The Shock organization welcomes media coverage and will make every effort to accommodate any related needs.

## CREDENTIALS

Official Shock media passes (or WNBA passes when appropriate) are required for admission to Shock games and for admission to media facilities inside the BOK Center. These passes are working passes and are intended for the use of working media members only. For credential information, please contact Pardeep Toor.

## ALL REQUESTS 5 HOURS PRIOR TO GAME TIME

Please make certain all requests for credentials are confirmed by the Public Relations Department prior to arriving at the arena. Credentials may be obtained 2.5 hours prior to each game at the press gate, located outside the loading dock media entrance of the arena. Credentials must be visibly worn at all times and are non-transferable.

## PHOTOGRAPHERS

Accredited photographers will be permitted courtside in the BOK Center and will be stationed in one of two quadrants—either the west side of the basket stanchion on the north end of the floor or the east side of the basket stanchion on the north end of the floor.

## ABSOLUTELY NO TRIPODS ALLOWED

Photographers must be seated stationary, at least four feet behind the baseline at all times. Photographers are not permitted on the court at any time during the game and cannot shoot from public walkways or gathering areas. Orders for strobe lights or credentials should be requested through the Shock PR Office. Photo credentials will be issued in the same manner as other credentials, although requests should be submitted by the photo editor. Official Shock photographers' passes allow admission to the BOK Center, the media room and to the locker rooms. The recommended film speed under all conditions is ASA 400. Recommended films are: Kodak Tri-X (for black and white), Kodacolor 400 (for color negative film for prints) and Ektachrome 400 (for color transparency slide film). When photographing events on the floor (lighting tends to be less in the stands), the recommended exposure is: 1/125 of a second at F 5.6 for evening or nighttime events. Equipment not needed during the game must be stored off court. One additional camera can be stored either beside or directly behind the photographer. Credentials for cinematographers should be requested through the Shock PR Office and are available on a game-by-game basis. With credentials, cinematographers will be allowed courtside.

## RUBBER LENS SHADES

In order to reduce the risk of injury to players, rubber lens shades are now required for all still photographers, broadcasters, news and entertainment video and film crews who are authorized to shoot WNBA game action. Any additional light sources must be either removed or covered with bubble wrap.

Rubber lens covers are available by contacting: Robert's Distributors, Inc.  
255 S. Meridian Street  
Indianapolis, IN 46225  
(800) 726-5544

## PARKING

Members of the media who have been issued credentials will be granted parking privileges in press parking area, located on the corner of First and Boulder - Lot D.

## MEDIA WORKROOM

The media workroom is located next to the Shock locker room by concourse 108. The room is open 2.5 hours prior to tip-off and features comfortable work areas for your convenience. Telephone and fax service is available, as well as game notes, media guides, statistics, post-game quotes and out-of-town scores. Snacks and beverages are also provided for working media members, and admission is by official Shock passes. Press credentials are required for admission into the media room. Should you need any additional assistance or service, please do not hesitate to ask Pardeep Toor.

## PRE- AND POST-GAME INTERVIEWS

In accordance with WNBA policy, both the Shock and visiting locker rooms will be open to accredited media members for a 45 minute period prior to each game (6:00-6:45 for a 7:30 p.m. game) and 10 minutes following the conclusion of each game. It is recommended that any interview lasting longer than five minutes in duration be arranged in advance through the Shock PR department (any live television pre- or post-game interviews should also be arranged in advance through the PR department). ONLY working media members with valid credentials will be admitted to the locker room. No still photography is allowed in either teams' locker room. Cell phones are not permitted in locker rooms. ABSOLUTELY NO AUTOGRAPHS ALLOWED DURING MEDIA ACCESS PERIOD.

## INTERVIEW ROOM

Tulsa Shock Head Coach Nolan Richardson will meet the media just outside the Shock locker room, approximately 10 minutes after the conclusion of each game. The Shock's locker room will be open to the media immediately after Richardson's post-game press conference.

## GAME NOTES, STATISTICS & STATISTICIANS

Game notes and statistics are available in the Shock media room 2.5 hours prior to each game. Statistics are distributed to the working media following each quarter. Post-game quotes and notes are distributed as quickly as possible at the conclusion of each game. Local statisticians are available to assist visiting television and radio broadcasters and can be arranged by contacting the Shock Public Relations Department several days in advance. Once a request is made, the statisticians must be compensated whether they are used or not.

## FAX SERVICE

The Shock will provide complementary fax service to members of the working media following each game.

## AUTOGRAPHS

SEEKING AUTOGRAPHS OR SOUVENIR ITEMS FROM PLAYERS OR COACHES IS STRICTLY PROHIBITED AND SUBJECT TO FORFEITURE OF CREDENTIAL.

## PRESS ROW

Seating at the Shock courtside press row is absolutely limited to media persons covering that particular game. Space is by reservation prior to noon of game day. Others will be accommodated in the press overflow area on a space-available basis.

## TELEVISION

Two games will be televised nationally on ESPN2, six games on Fox Sports Oklahoma and 11 on Cox Cable. All games will be broadcast over the internet at [www.tulsashock.com](http://www.tulsashock.com).

## PRACTICE POLICY

All Shock practices and shootarounds during the 2010 WNBA season will be open to the media from start to finish. Players and coaches will be available for interviews following each practice session. Please contact Pardeep Toor in the Shock Public Relations Office for further information





# STAFF DIRECTORY

## OWNERSHIP GROUP


Bill Cameron, David Box, Pat Chernicky, Chris Christian, Sam and Rita Combs, Pat and Don Hardin, Paula Marshall, Stuart and Linda Price, Katie and Scott Schofield

## FRONT OFFICE

President	Steve Swetohra
Head Coach & General Manager	Nolan Richardson
Assistant Coach	Wayne Stehlik
Director of Basketball Operations & Assistant Coach	Tammy A. Bagby
Vice President of Marketing	Eric Newendorp
Director of Sponsorships	Marlene Livaudais
Director of Ticket Sales	Danita Johnson
Controller	Nancy Montee
Account Executive	Krysten Barns
Account Executive	Ebony Belcher
Account Executive	Tana Karn
Account Executive	Bryan Karns
Account Executive	Whitney Tisdale
Account Executive	AJ Weir
Community Relations Coordinator	Lauren Harris
Executive Assistant to the President	Christal Pellerin
Game Entertainment Assistant	Chris Antwine
Game Entertainment Intern	Suzanne Hannay
Game Entertainment Intern	Caleb Harlan
Inside Sales Executive	William Davis
Inside Sales Executive	Jordan Gaines
Manager of Game Operations	Johnny Watson
Manager of Ticket Operations	Christopher Flores
Media Relations Manager	Pardeep Toor
Sales and Service Intern	Natahlie Smith
Sponsorship Activation Coordinator	Reshina Warren
Marketing Intern	Katie Nicholas

Tulsa Shock | Williams Center Tower One | One West Third Street | Suite 1100 | Tulsa, OK 74103

1-877-90-HOOPS (46677) | [www.tulsashock.net](http://www.tulsashock.net)



**LEADERSHIP**



## Bill Cameron

### Majority Owner

William "Bill" Cameron currently serves as Chairman of the Board and Chief Executive Officer of American Fidelity Assurance Company (AFA). He is also Chairman of the Board of First Fidelity Bank, N.A., and a director of Insurica. He has served as an officer of American Fidelity companies since 1986 in a variety of capacities.

Additionally, Cameron serves on the board NBA's Oklahoma City Thunder and the AFL's Tulsa Talons.

Cameron is active in several community and civic organizations. He is the past chairman of the Oklahoma City Public Schools Foundation. He serves on the board and executive committee of the Amazon Conservation Team, Arlington, Virginia and, additionally, he serves on the following Oklahoma based civic boards, Oklahoma State Chamber of Commerce, Oklahoma City Museum of Art, State Fair of Oklahoma, Oklahoma Business and Education Coalition, Oklahoma Medical Research Foundation, and Westminster School. Cameron is also a past regional chair and international board member of the Young Presidents' Organization.

He is also active in the U.S. Life & Health Insurance industry's trade associations through his service as a director and a member of the executive committee of America's Health Insurance Plans and a former board member for American Council of Life Insurers

In 1982, Cameron received his B.A. in history from Dartmouth College in Hanover, New Hampshire. He has three daughters, two of whom play basketball and one dances ballet.







## **David Box** Majority Owner

David Box is President and CEO of Box Ventures. As a graduate of the University of Oklahoma and a native of Oklahoma, Box has created a diverse portfolio of companies that include: Box Talent Agency, Box Real Estate, Box Ventures, The Greens Country Club and Cameron – Box Sports, which includes an interest in the Tulsa Talons arena football team. From his humble beginnings as a concert promoter to currently employing over 120 team members, Box is a true entrepreneur.

Recently celebrating its 23rd anniversary, Box Talent agency is a driving force behind Tulsa and Oklahoma City's entertainment industry. Over the years David has produced a number of highly successful concerts for national artists that have included Toby Keith, John Mayer and the Dixie Chicks. David is the "go to" guy for everything entertainment and has served as a consultant for George Shinn, owner of the New Orleans Hornet's and Willie's Place – a venue owned by Willie Nelson. The agency is well known throughout the region and represents many of Oklahoma and Texas's most requested party bands. As exclusive booking agents for multiple clubs within the region, Box Talent is always looking for new artists and venues with a fresh prospective.

With over one million square feet of real estate in Oklahoma, Box is consistently looking to expand on his diverse portfolio. Box's holdings include property on Norman's historical Campus Corner, key commercial space in Oklahoma City's up and coming district's that include Midtown, Western Avenue, and 23rd Street. Additionally, Box is majority owner of the Greens Country Club in Oklahoma City. The club includes an 18-hole championship golf course, state of the art tennis facility, a beautiful 30,000 square foot clubhouse and three swimming pools.

In addition to his business interest, Box is active in his community. He has served as Vice-Chair on the Integris Young Philanthropist Board, keynote speaker at many local chamber events, and has produced a wide range of benefit/charity events, including Rolling Stone's magazine Nationwide College tour, headlined by Dave Matthews and Big Head Todd for victims of the Oklahoma City Bombing.

### **Ownership Group**

- Pat Chernicky
- Chris Christian
- Sam and Rita Combs
- Pat and Don Hardin
- Paula Marshall
- Stuart and Linda Price
- Katie and Scott Schofield






## Steve Swetoha

President

Steve Swetoha is the President of the Shock where he oversees the franchise's entire business operations including sales, marketing, advertising, broadcasting, community relations, finance, game entertainment, customer retention, youth basketball and operations. He brings more than 20 years of sports marketing, sales, promotions, customer service and business operations to Tulsa.

Swetoha most recently served as the Executive Director of the ACC Football Championship in Charlotte, North Carolina where he was responsible for all of the sales and marketing along with planning the entire ACC Football Championship games to be played in Charlotte in 2010 and 2011.

Swetoha began his career as the director of inside sales for the NHL's Pittsburgh Penguins and was the Vice President of Sales and Operations for the IHL's Cleveland Lumberjacks. He was the Director of Sales for RDV Sports which is the ownership entity of the Orlando Magic and Orlando Miracle of the WNBA. Swetoha has also worked with the Jacksonville Jaguars where he was responsible for the sales and marketing of suites, club seats, season and group tickets along with customer retention and volunteer sales programs.



# LEADERSHIP


Swetoha also served at the Senior Vice President of Sales and Service with the Charlotte Bobcats. During his tenure with the Bobcats and Sting he was responsible for suite sales, premium sales, season and group tickets. He also managed customer retention, premium services, ticket operations and special events for the Bobcats and Sting. Swetoha was the organization's first employees in 2003 and along with his responsibilities was the Vice President of Business Operations with the Charlotte Sting, that included responsibilities in corporate partnerships, marketing, communications, community relations and finance.

Swetoha was an active member of the Charlotte community serving on boards such as the Second Harvest Food Bank, Community Schools and was a volunteer at St. Matthew church. Swetoha was a part-time adjunct professor at Johnson and Wales University in the Sports Entertainment and Event Program of the Hospitality College.

Swetoha received his Bachelors of Science degree with an emphasis in Sport Management from Robert Morris University and received his Master's Degree in Sports Leadership from Duquesne University.

Swetoha has one son, Matthew who is 13.





## Nolan Richardson

### Coach and General Manager

College basketball Hall of Fame coach Nolan Richardson was named head coach and general manager of the Shock on October 20, 2009.


Richardson has been coaching basketball for over 40 years and is the only coach in history to have won a championship at every college level: the National Junior College Tournament (1980), National Invitational Tournament (1981) and NCAA Tournament (1994).

Richardson began his coaching career at Bowie High School in El Paso, Texas. He then moved to Western Texas College, where he won the National Junior College championship in 1980. He was the head coach at Tulsa from 1981 to 1985, leading Tulsa to the NIT championship in 1981 and compiling a 119-37 record over five seasons. In 1985, Richardson became the head coach at the University of Arkansas, where he gained national recognition.


Richardson took the University of Arkansas to the Final Four three times, losing to Duke in the semifinals in 1990, winning the National Championship in 1994 against Duke, and losing in the Championship game to UCLA in 1995. He was named the National Coach of the Year in 1994. His teams typically played an up tempo game with intense pressure defense - a style that was known as "40 Minutes of Hell." He is the winningest coach in Arkansas history, compiling a 389-169 record in 17 seasons.

From 2005 to 2007, Richardson served as the head coach of the Panamanian National Team. In March 2007, Richardson was named as the head coach of the Mexican National Team.

Richardson was born in El Paso, Texas, and raised in El Paso's "Segundo Barrio" or "Second Ward", and speaks Spanish fluently. He played collegiately at Texas Western College (now the University of Texas at El Paso) playing for two years under the future Basketball Hall of Famer Don Haskins.



# LEADERSHIP





## Wayne Stehlik


Assistant Coach

Wayne Stehlik spent over 25 years in college athletics. A long-time assistant under Nolan Richardson at the University of Arkansas, Stehlik spent 17 seasons (1985-2002) at Arkansas, which were highlighted by 12 20-win campaigns, four 30-win seasons, three Final Fours and the 1994 NCAA National Championship with a 31-3 record. Arkansas averaged 27 wins per season during the decade of the 1990s and their 270 wins from 1990-99 were more than all but four programs in the NCAA Division I ranks.

From 2002-2005, Wayne served as the Director of Development for women's athletics at the University of Arkansas. His coaching experiences runs deep as he has also served as the Head Basketball Coach at Baker University in Baldwin City Kansas, following assistant positions at University of Kansas (M.S.1982) and Nebraska Wesleyan University.(B.S 1979)

Immediately, prior to coming on board with the Tulsa Shock, he served as Activities Director for the Fayetteville High School Athletic Department, in Fayetteville, Arkansas. The FHS Athletic Department ranked as one of the Top 20 high school athletic programs in the country, according to Sports Illustrated. In addition to his work at Fayetteville High School, Stehlik also started his own company called Play 2 Win Athletic Consulting. P2W is designed to help Student-Athletes, Parents, Coaches and Administrators adapt to the ever changing world of 21st century athletics. He was also instrumental in initiating the NWA Tip-Off Club, of which he currently serves as President.

Wayne is married to Tracey Mays Stehlik and they have two daughters, Mollie and Maggie.



## **Tammy A. Bagby**

**Director of Basketball Operations  
and Assistant Coach**

Tammy Bagby has over 15 years of professional and collegiate coaching experience. Bagby was an assistant women's basketball coach for three years at Morgan State University (MEAC) and for seven years at Clark Atlanta University (SIAC).

She won a 1999 S.I.A.C Conference Championship under head coach Angelyne Brown. Bagby helped produce an All-American guard, a conference assist leader and shooting guards who reached the 1,000pts+ Club.

In 2007, Bagby continued her assistant coaching success at Tennessee State University (OVC), where her teams earned two winning season during her two-year stint.





# LEADERSHIP



**Chris Antwine**  
Game Entertainment  
Assistant



**Krysten Barns**  
Account  
Executive



**Ebony Belcher**  
Account  
Executive



**William Davis**  
Inside Sales  
Executive



**Christopher Flores**  
Manager of  
Ticket Operations



**Jordan Gaines**  
Inside Sales  
Executive



**Lauren Harris**  
Community Relations  
Coordinator



**Danita Johnson**  
Director of  
Ticket Sales



**Tana Karn**  
Account  
Executive



**Bryan Karns**  
Account  
Executive



**Marlene Livaudais**  
Director of  
Sponsorships



**Nancy Montee**  
Controller



**Eric Newendorp**  
Vice President of  
Marketing



**Katie Nicholas**  
Marketing Intern



**Christal Pellerin**  
Executive Assistant  
to the President



**Nathalie Smith**  
Sales and Service  
Intern



**Whitney Tisdale**  
Account  
Executive



**Pardeep Toor**  
Media Relations  
Manager



**Reshina Warren**  
Sponsorship Activation  
Coordinator




**Johnny Watson**  
Game Operations  
Manager



**AJ Weir**  
Account  
Executive





**PLAYER PROFILES**



Chante  
**BLACK**  
#11 • CENTER



**HEIGHT**

6'5"

**WEIGHT**

188

**BIRTH DATE**

11/12/85

**COLLEGE**


Duke '09

**WNBA EXPERIENCE**

1 Year

**DRAFTED BY**

Connecticut  
10th overall  
2009



# CHANTE BLACK

## WNBA CAREER

**2009** Appeared in 33 games as a rookie, starting eight for the Connecticut Sun... Averaged 2.9 ppg and 3.2 rpg in 13.0 mpg... Ranked 17th in the WNBA in blocks per game (0.82)... Ranked 16th in the WNBA in total blocks (27)... Ranked 12th in WNBA in offensive rebounds per 40 minutes (3.8)... Ranked 14th in WNBA in rebounds per 40 minutes (10.0)... Ranked sixth in the WNBA in blocks per 40 minutes (2.52)... Scored a season and career-high 11 points against San Antonio 6/21/09... Grabbed a season and career-high 9 rebounds vs. Atlanta on 6/14/09.

## COLLEGE

Was just the third player in ACC history to register over 1,400 points, 900 rebounds and 250 blocked shots... Notched 26 double-doubles... Became the 24th player in Duke history to register 1,000 career points... As a senior, started all 33 games, while collecting Associated Press Third Team All-America, USBWA All-America, John R. Wooden Award finalist, ACC Defensive Player of the Year, All-ACC Defensive Team, and First Team All-ACC accolades... Named State Farm Region II Finalist... Recorded 10 double-doubles and had 31 double-figure scoring games... Opened the season with a career-high 28 points to go along with 10 rebounds and four blocks against 14th-ranked Oklahoma State... In her junior season, earned Associated Press Honorable Mention All-America honors, named to the Oklahoma City Regional All-Tournament team, a State Farm All-America finalist and on the All-ACC second team... Ranked 26th nationally in blocked shots (2.3) and 40th in field goal percentage (52.5)... Redshirted the 2006-07 season due to a knee injury suffered in preseason practice... Was an All-ACC Freshman Honorable Mention selection in her first season with the Blue Devils... Averaged 6.2 points, 7.6 rebounds, 1.4 blocks and 1.1 assists in 34 games... Earned All-ACC Tournament second team honors after averaging 9.7 points, 10.3 rebounds and 1.3 blocks.

## PERSONAL

Full name is Chante L'amour BlackBorn November 12, 1985, in Austin, Texas... Daughter of Mazie Black... Member of Who's Who Among American High School Students as a junior and senior and the honor roll each of her four years at East Forsyth... Received a Bachelor of Arts degree in biological anthropology & anatomy and women's studies in May of 2008 and is now obtaining a Bachelor of Science in biological anthropology & anatomy... Played for the silver medal-winning South Team at the USA Basketball Youth Developmental Festival in 2003... As a senior at East Forsyth, averaged 19.8 points, 16.3 rebounds, 4.8 blocks and 4.2 assists... Gatorade North Carolina Player of the Year... Played in the McDonald's All-America game and the WBCA All-America game... Winner of the 2004 Winston-Salem Journal's Mary Garber Award, given annually to the top female high school player in Northwest North Carolina... Named third team USA Today All-America, third team Parade All-America and honorable mention Slam Magazine All-America... Led East Forsyth to the 4A Section II title... Named Street & Smith's third team All-America, 4A Metro Player of the Year and second team All-State as a junior... A two-time Winston-Salem Journal All-Northwest team and 2001 and 2002 Street & Smith's Honorable Mention All-America A Nike All-America.

## WNBA REGULAR SEASON CAREER STATISTICS

YEAR	TEAM	G	GS	MIN	FGM	FGA	PCT	3P	3PA	PCT	FTM	FTA	PCT	OR	DR	REB	AS	PF	ST	TO	BLK	PTS
2009	Connecticut	33	8	428	35	92	.380	0	1	.000	27	43	.628	41	66	107	6	54	13	25	27	97

## WNBA REGULAR SEASON CAREER HIGHS

	TOTAL	OPPONENT	DATE
Pts	11	San Antonio	June 21, 2009
Rebs	9	Atlanta	June 14, 2009
Asts	1	6 times	
Stls	2	2 times	
Blks	3	2 times	
Min	26	Detroit	July 11, 2009





Kara

**BRAXTON**

#45 • CENTER/FORWARD



**HEIGHT**

6'6"

**WEIGHT**

225

**BIRTH DATE**

2/18/83

**COLLEGE**

Georgia '05

**WNBA EXPERIENCE**

5 Years

**DRAFTED BY**

Detroit  
7th Overall  
2005



# KARA BRAXTON

## WNBA CAREER

**2009** Appeared in 28 games, of which she started two, for the Detroit Shock and played in five playoff games... Set new career highs with 9.0 points, 6.0 rebounds, and 18.0 minutes... Shot a career-high 52.7 percent from the field... Averaged 9.6 ppg, 6.8 rpg on 54.1 percent shooting from the field in 19.2 mpg in five playoff games... Topped the 1,000-point mark for her WNBA career... Ranked fifth on her team in scoring, third in rebounding and led the squad in field-goal percentage... Scored a season-high 25 points against Atlanta on 7/22/10 Grabbed a career-high 13 rebounds against Connecticut on 7/11/09.

**2008** Appeared in 33 games, including 10 starts, and averaged 8.9 points and 5.1 rebounds in 17.9 minutes per game... In 10 games as a starter averaged 9.1 points and 6.1 rebounds in 19.4 minutes per game... Swatted away a career-high 24 blocks... Played in the 100th game of her career at Minnesota (5/18)... Scored a career-high 26 points vs. Atlanta (6/29)... Tied her career high in assists with four vs. Connecticut (7/8)... Registered her 50th career block vs. Washington (7/11)... Grabbed the 500th rebound of her career vs. Los Angeles (7/22)... Tied her season high in rebounds with nine and career high in minutes played with 35 vs. San Antonio (7/27).

**2008 Playoffs** Appeared in all nine Shock playoff games (all starts) en route to her second WNBA championship... Averaged 8.6 points, 5.3 rebounds and 1.0 assists in 20.0 minutes per game... Scored her 200th career playoff point in Game 2 of the WNBA Finals (at San Antonio, 10/3)... Tied her career playoff high in assists (3) while tying her playoff high in steals (1) and blocks (1) at San Antonio (10/1)... Second on the team in rebounding with 4.9 rebounds per game... Her 26 minutes played vs. Indiana (9/21) set a career playoff-high in minutes played... Pulled down her 100th career playoff rebound at Indiana (9/19).

**2007** Voted a starter to her first WNBA All-Star game... Picked up her first double-double of the season with 17 pts and 12 rebounds at Phoenix on 6/22 (both were season highs)... Missed two games due to WNBA suspension, the Shock were 0-2 without her... Missed one game due to a sprained right ankle, the Shock were 1-0 without her... Surpassed the 500-point mark with a 15-point outing vs. the Washington Mystics on July 28th.

**2007 Playoffs** Won her first WNBA championship... Tied her career playoff highs in steals (with two) vs. Indiana (9/3)... Scored the 100th point of her playoff career vs. Indiana (9/3)... Picked up her first post-season double-double with playoff career highs in pts (19) and rebs (12) in Game 1 of the WNBA Finals vs. Phoenix (9/5)... Tied her career playoff highs in blocks with two vs. Phoenix (9/5)... Averaged 6.0 points and 3.7 rebounds during the 2007 postseason... **2006** Finished second amongst reserves in scoring (4.3) and rebounding (3.4)... Led the team in scoring on one occasion and in rebounding three times... Connected on 47.8 percent of her field goal attempts in home games and 34.2 percent on the road... **2006 Playoffs** Was the Shock's second leading scorer (5.0) and rebounder (2.8) off the bench in the postseason and in the WNBA Finals (5.8 and 2.6)... **2005** Selected to the All-WNBA rookie team... Ranked fourth among rookies in scoring (6.9), fifth in rebounding (3.0) and third in field goal percentage (97-of-210, .462)... Established a Shock rookie record by scoring 18 points in her first pro game vs. Connecticut on May 21... Picked up the first start of her WNBA career on June 24 vs. Washington... Averaged 8.4 points and connected on 52.2 percent of her field goal attempts in 17 home games and 5.3 points and 38.9 percent shooting in 16 road games. **2005 Playoffs** Was Detroit's leading scorer (7.5) and tied for the team's leading rebounder (3.5) off the bench in their two-game loss to the Connecticut Sun.

## COLLEGE

Averaged 13.7 points, 8.0 rebounds, 1.2 assists, 1.3 blocks, 1.4 steals and 25.5 minutes while shooting 47.8% (108-226 FG) in 20 games in 2003-04, her junior season... Did not play during her senior season at Georgia due to pregnancy... Finished her three-year collegiate career at Georgia with averages of 15.4 points, 7.3 rebounds, 2.0 assists, 1.93 blocks, 1.53 steals, and 24.3 minutes while shooting 52.6% (400-836 FG) in 71 games... In her sophomore season she was tabbed first-team pre-season All-SEC at the league's media day... Posted double-doubles in seven of 21 games including back-to-back outing against No. 15 South Carolina and No. 18 Vanderbilt... In 2002, named All-SEC First Team and SEC Freshman of the Year with averages of 16.3 points, 6.8 rebounds, 2.3 assists and 24.5 minutes while shooting 54.0% (198-367 FG) from the field.

## PERSONAL

Full name is Kara Liana Braxton... Born in Tallahassee, FL, spent 12 years as a resident of Jackson, MI... Gave birth to son, Jelani, on January 15, 2005... Daughter to Christine Brown and Quentin Braxton... Father starred collegiately at Portland (Ore.) State and was drafted by the Portland Trail Blazers in 1975.

## WNBA REGULAR SEASON CAREER STATISTICS


YEAR	TEAM	G	GS	MIN	FGM	FGA	PCT	3P	3PA	PCT	FTM	FTA	PCT	OR	DR	REB	AS	PF	ST	TO	BLK	PTS
2005	Detroit	33	2	455	97	210	.462	0	1	.000	33	60	.550	42	58	100	14	78	18	52	13	227
2006	Detroit	34	1	360	58	143	.406	0	2	.000	30	48	.625	42	75	117	26	83	11	53	11	146
2007	Detroit	31	20	545	84	188	.447	0	0	---	39	58	.672	54	112	166	16	91	14	62	16	207
2008	Detroit	33	10	590	107	258	.415	0	2	.000	81	109	.743	48	120	168	27	84	14	54	24	295
2009	Detroit	28	2	504	106	201	.527	0	0	---	40	62	.645	66	101	167	41	79	19	51	18	252
<b>Totals</b>		<b>159</b>	<b>35</b>	<b>2,455</b>	<b>452</b>	<b>1,000</b>	<b>.452</b>	<b>0</b>	<b>5</b>	<b>.000</b>	<b>223</b>	<b>337</b>	<b>.662</b>	<b>252</b>	<b>466</b>	<b>718</b>	<b>124</b>	<b>415</b>	<b>76</b>	<b>272</b>	<b>82</b>	<b>1127</b>

## WNBA PLAYOFF STATISTICS

YEAR	TEAM	G	GS	MIN	FGM	FGA	PCT	3P	3PA	PCT	FTM	FTA	PCT	OR	DR	REB	AS	PF	ST	TO	BLK	PTS
2005	Detroit	2	0	36	5	18	.278	0	0	---	5	6	.833	4	3	7	2	5	0	3	0	15
2006	Detroit	10	0	128	22	52	.423	0	0	---	6	11	.545	8	20	28	6	27	8	18	4	50
2007	Detroit	11	0	170	30	64	.469	0	1	.000	17	24	.708	21	39	60	5	29	3	20	8	77
2008	Detroit	9	9	180	32	64	.500	0	0	---	13	20	.650	20	28	48	9	22	4	17	5	77
2009	Detroit	5	0	96	20	37	.541	0	0	---	8	14	.571	12	22	34	7	10	4	12	7	48
<b>TOTALS</b>		<b>37</b>	<b>9</b>	<b>605</b>	<b>109</b>	<b>235</b>	<b>.464</b>	<b>0</b>	<b>1</b>	<b>.000</b>	<b>49</b>	<b>75</b>	<b>.653</b>	<b>65</b>	<b>112</b>	<b>177</b>	<b>29</b>	<b>93</b>	<b>19</b>	<b>70</b>	<b>24</b>	<b>267</b>

## WNBA REGULAR SEASON CAREER HIGHS

	TOTAL	OPPONENT	DATE
Pts	26	Atlanta	June 29, 2008
Rebs	13	Connecticut	July 11, 2009
Asts	4	3 times	
Stls	5	Seattle	June 8, 2005
Blks	4	New York	August 4, 2009
Min	35	Twice	



Shanna  
**CROSSLEY**  
#0 • GUARD



**HEIGHT**

5'10"

**WEIGHT**

155

**BIRTH DATE**

9/7/83

**COLLEGE**

Tennessee '06

**WNBA EXPERIENCE**

3 Years



# SHANNA CROSSLEY

## WNBA CAREER

**2009** Appeared in 19 games of which she started one for the San Antonio Silver Stars... Averaged 5.0 ppg on 46.1 percent shooting from the field, 44.4 percent from three and 83.3 percent from three... Averaged 5.7 ppg in 10.3 mins/game in three playoff games... Scored a season-high 16 points against Los Angeles on 09/08/09... Made a season-high five three-pointers against Indiana on 8/27/09. **2008** Had shoulder surgery during the 2007-08 offseason to repair a partially torn labrum. **2007** Played in all 34 games, starting one... Scored 16 points in a quarter on May 23 against Connecticut... Tied a franchise record for 3-pointers made in a game after hitting 7 of 11 3-pt field goal attempts on Aug. 2 against Phoenix (also ties for second in league history)... Followed the seven treys with six against Los Angeles two days later... Scored in double-figures 11 times, including three 20-plus point performances, scoring 26 against L.A. on Aug. 4, 21 against Phoenix on Aug. 2, and 20 at Minnesota (her only start) on Aug. 19... Finished 10th in the league in 3-Pt percentage at a .409 clip and ranked fourth in 3-Pt made per game (2.2)... On the season averaged 16.1 minutes, 9.2 points, 1.4 rebounds, 0.8 steals and 0.41 steals per game... In the playoffs, averaged 8.2 points during 11.6 minutes per game (all five games)... Scored 20 points on 7 of 12 shooting, including 6 of 10 from beyond the arc in the final playoff game Sept. 1 at Phoenix. **2006** Played in all 34 games as a rookie... averaged 6.6 points per game, 1.2 rebounds per game and 1.0 assists per game... scored a season-best 18 points in the last game of the season August 12 vs. Phoenix, chipping in three rebounds and two assists... scored in double-figures 12 times and led the team in points, assists and steals each once and blocks twice... ranked 14th in the league in three-point field goal percentage at a .378 (48-127) clip... was among the top 20 rookie league leaders in seven categories: 7th scoring average (6.6), 20th rebounds per game (1.2), 11th assists per game(1.0), 10th field goal percentage (.379), 2nd three-point field goal percentage (.378), 16th blocks per game (.12), and 10th in minutes per game (16.5).

## COLLEGE

Finished her career at Tennessee with 78 double-digit scoring performances, ranked first in single-game three-pointers made (7 vs. Alabama, 2/19/06), first in single-season free throw percentage (.957 in 2003-04), first in career free throw percentage (.916), first in single season three-point field goals made (103 in 2005-06), first in career three-point field goals made (266), first in career three-point field goal percentage (.425), second in career games played (144) and ninth on the all-time scoring list with 1,706 career points... holds the NCAA single-season (.957 in 2003-04) and career (.916) free throw standards... named to the all-region team at the 2006 NCAA Cleveland Regional... All-SEC First Team selection in 2006, making her the ninth Lady Vol to earn a spot on the conference teams at least three times in her career... Named an ESPN the Magazine First Team Academic All-American... preseason candidate for the State Farm Wade Trophy and Naismith Award.

## PERSONAL

Parents are Kem and Lynette Zolman... majored in journalism and electronic media... a strong believer in community service, volunteered her time with Race for the Cure, the Muscular Dystrophy Association, the Dogwood Arts Parade, the Toyota Literacy program and singing Christmas carols at area nursing homes... an active member of the Fellowship of Christian Athletes... Served as the spokesperson for the 2006 Silver Stars 5K Run/Walk presented by Astrazeneca... has one brother, Josh... in October 2006, married college sweetheart, former Tennessee running back Andrew Crossley.

## WNBA REGULAR SEASON CAREER STATISTICS

YEAR	TEAM	G	GS	MIN	FGM	FGA	PCT	3P	3PA	PCT	FTM	FTA	PCT	OR	DR	REB	AS	PF	ST	TO	BLK	PTS
2006	S. Antonio	34	0	549	83	219	.379	48	127	.378	12	18	.667	7	34	41	34	21	11	38	4	226
2007	S. Antonio	34	1	548	107	272	.393	74	181	.409	26	29	.897	4	42	46	27	35	14	40	2	314
2009	S. Antonio	19	1	176	35	76	.461	20	45	.444	5	6	.833	0	10	10	6	11	2	5	0	95
<b>TOTALS</b>		<b>87</b>	<b>2</b>	<b>1273</b>	<b>225</b>	<b>567</b>	<b>.397</b>	<b>142</b>	<b>353</b>	<b>.402</b>	<b>43</b>	<b>53</b>	<b>.811</b>	<b>11</b>	<b>86</b>	<b>97</b>	<b>67</b>	<b>67</b>	<b>27</b>	<b>83</b>	<b>6</b>	<b>635</b>


## WNBA PLAYOFF STATISTICS

YEAR	TEAM	G	GS	MIN	FGM	FGA	PCT	3P	3PA	PCT	FTM	FTA	PCT	OR	DR	REB	AS	PF	ST	TO	BLK	PTS
2007	S. Antonio	5	0	58	14	33	.424	10	21	.476	3	3	1.000	0	2	2	4	9	2	6	0	41
2009	S. Antonio	3	0	31	5	15	.333	5	10	.500	2	2	1.000	0	1	1	0	3	0	2	0	17
<b>TOTALS</b>		<b>8</b>	<b>0</b>	<b>89</b>	<b>19</b>	<b>48</b>	<b>.396</b>	<b>15</b>	<b>31</b>	<b>.484</b>	<b>5</b>	<b>5</b>	<b>1.000</b>	<b>0</b>	<b>3</b>	<b>3</b>	<b>4</b>	<b>12</b>	<b>2</b>	<b>8</b>	<b>0</b>	<b>58</b>

## WNBA REGULAR SEASON CAREER HIGHS

	TOTAL	OPPONENT	DATE
Pts	26	Los Angeles	August 4, 2007
Rebs	5	Minnesota	June 16, 2006
Asts	3	6 times	
Sts	3	Houston	May 29, 2007
Blks	1	6 times	
Min	38	Minnesota	August 19, 2007





# Amber **HOLT**

#4 • FORWARD



**HEIGHT**

6'0"

**WEIGHT**

170

**BIRTH DATE**

6/7/85

**COLLEGE**


Middle Tennessee  
State '08

**WNBA EXPERIENCE**

2 Years

**DRAFTED BY**

Connecticut  
9th overall  
2008





# AMBER HOLT

## WNBA CAREER

**2009** Appeared in 23 games, starting seven of them, for the Connecticut Sun... Averaged 6.0 ppg, 3.2 rpg and 1.9 apg in 21 mins/game... Ranked seventh on her team in scoring (6.0 ppg)... Ranked fifth on the team in rebounds (3.20)... Ranked third on team in free-throw shooting (83.0 percent)... Scored a season-high 18 points against New York on 9/4/09. **2008** Named to the WNBA All-Rookie Team after being selected by the Sun with the 9th overall pick in the 2008 WNBA Draft... Guard/forward was the only player on the Sun roster to start all 34 games... One of just two rookies in the league to start every game of the season... Reached double figures in 10 games... Scored a career-best 19 points against Detroit (6/24), with four made threes and eight rebounds... Had a career-best eight assists against Atlanta (6/27)... Made a career-high seven shots in win over Sacramento (5/24)... Was third on the team in assists (65), tied for fourth in made field goals (81), fifth in scoring average (6.5 ppg), and seventh on the team in total rebounds (105). **2008 Playoffs** Had seven points and five rebounds in Game 2 of the series against New York... Averaged four rebounds per game for the series.

## COLLEGE

Was named a First Team All-American by CBSSports.com, voted Third Team All-American by the Associated Press, Honorable Mention All-American by the Women's Basketball Coaches Association and to the 10-member US Basketball Writers Association All-America team as a senior... Led the nation in scoring during her senior season, averaging 27.4 points per game... Finished the season with 930 points, the fifth most ever scored by any player in one season in NCAA history... Set numerous Middle Tennessee single season scoring records as a senior, including total points with 930... Holt also set single-season marks for scoring average (27.4), field goals (352), FG attempts (680), free throws (206), FT attempts (261) and 30-point scoring games (14)... Was one of two players in the nation to score 40 or more points in a game twice during the 2007-08 season, with 41 points against LSU on Dec. 28 and 44 points at Louisiana-Monroe on Jan. 24... Her 44 points is a MTSU program record, breaking a 21-year-old mark held previously by Kim Webb... Also scored 30 or more points in 14 contests as a senior... In her two years at MTSU, scored 1,497 points, good for ninth on the all-time list, and her average of 22.0 points per game also tops the Blue Raider annals... Prior to attending Middle Tennessee, spent two years at Southeastern Illinois College, where she was named Second Team NJCAA All-America as a freshman and Kodak All-American and First Team NJCAA All-America as a sophomore... Led SIC to a 33-3 record and a fifth-place finish at the NJCAA Tournament as a sophomore... Spent one semester at Western Kentucky before heading to SIC.

## PERSONAL

Amber Shirell Holt... Daughter of Cassandra Holt... Has two brothers, Cortez and DeMarkus Dennis... A native of Duluth, Ga... Averaged 19.1 points, 7.0 rebounds and 4.5 assists as a senior at Meadowcreek High School while leading the Lady Mustangs to a 20-7 record... First Team All-State performer as a junior, helping MHS to a 24-6 overall record and a runner-up finish in the 2002 Class AAAAA State Tournament.

## WNBA REGULAR SEASON CAREER STATISTICS

YEAR	TEAM	G	GS	MIN	FGM	FGA	PCT	3P	3PA	PCT	FTM	FTA	PCT	OR	DR	REB	AS	PF	ST	TO	BLK	PTS
2008	Connecticut	34	34	714	81	199	.407	25	76	.329	35	45	.778	37	68	105	65	67	15	31	5	222
2009	Connecticut	23	7	380	40	123	.325	13	50	.260	44	53	.830	13	61	74	44	39	9	14	2	137
<b>TOTALS</b>		<b>57</b>	<b>41</b>	<b>1094</b>	<b>121</b>	<b>322</b>	<b>.376</b>	<b>38</b>	<b>126</b>	<b>.302</b>	<b>79</b>	<b>98</b>	<b>.806</b>	<b>50</b>	<b>129</b>	<b>179</b>	<b>109</b>	<b>106</b>	<b>24</b>	<b>45</b>	<b>7</b>	<b>359</b>


## WNBA PLAYOFF STATISTICS

YEAR	TEAM	G	GS	MIN	FGM	FGA	PCT	3P	3PA	PCT	FTM	FTA	PCT	OR	DR	REB	AS	PF	ST	TO	BLK	PTS
2008	Connecticut	3	1	55	3	16	.188	1	6	.167	4	4	1.00	4	8	12	4	2	1	2	0	11

## WNBA REGULAR SEASON CAREER HIGHS

	TOTAL	OPPONENT	DATE
Pts	19	Detroit	June 24, 2008
Rebs	8	Twice	
Asts	8	Atlanta	June 27, 2008
Sts	2	4 times	
Blks	2	Indiana	August 28, 2008
Min	32	San Antonio	September 7, 2008





Alexis  
**HORNBUCKLE**  
#22 • GUARD



**HEIGHT**

5'11"

**WEIGHT**

155

**BIRTH DATE**

10/16/85

**COLLEGE**

Tennessee '08

**WNBA EXPERIENCE**

2 Years

**DRAFTED BY**

Detroit  
4th overall  
2008



# ALEXIS HORNBUCKLE

## WNBA CAREER

**2009** Appeared in 32 games, starting 21 of them, for the Detroit Shock. . . Averaged 6.7 ppg, 4.9 rpg, 2.7 apg and 1.3 spg in 26.6 mpg. . . Ranked 11th in the WNBA in three-point field-goal percentage (39.1) . . . Ranked second on her team in steal per game (1.31) . . . Ranked first on her team in three-point shooting percentage (39.1) . . . Scored a season-high 14 points against Minnesota on 9/9/09 . . . Grabbed a season-high 12 rebounds against Connecticut on 7/5/09 . . . Had a career-high seven assists against San Antonio on 8/23/09. **2009 Playoffs** Averaged 10.6 ppg, 6.0 rpg and 4.0 apg, 1.8 spg on 48.9 shooting from the field in 35.4 mins/game in post-season games. . . Scored 15 point in three of her five playoff games. . . Ranked fifth in the playoffs in assists per game (4.0). **2008** Appeared in all 34 games averaging 5.4 points, 4.1 rebounds, 2.1 assists and 2.3 steals in 22.0 minutes per game. . . Led the league in steals (79) and steals per game. . . Scored eight points, grabbed two rebounds and recorded seven steals in her first WNBA game vs. Houston (5/17) . . . The seven steals set a franchise record for steals in a game. . . Picked up her first career double-double when she scored 11 pts and grabbed 15 rebounds at Phoenix (6/14) . . . Her 15 rebounds, at Phoenix (6/14), set a franchise record for rebounds by a guard. . . Led the Shock in rebounds four times and assists three times. **2008 Playoffs** Appeared in all nine games en route to her first WNBA Championship with the Detroit Shock. . . Became the first player to win both the NCAA championship and WNBA championship in the same calendar year. . . Averaged 6.3 points, 4.9 rebounds, 2.1 assists and 1.2 steals in 24.4 minutes per game. . . Led the team in rebounds three times and in assists five times. . . Scored her playoff high nine points three times in the postseason including in the championship clinching game (10/5) . . . ranked third in the league in steals in the postseason with 11.

## COLLEGE

Career Won the NCAA National Championship twice while at Tennessee in '07 & '08 . . . Named the All-SEC First Team in '07 & '08 . . . Named to the All-SEC Defensive Team in '08 . . . Selected to the SEC All-Tournament Team in '07 . . . Selected to the All-SEC Freshman Team in '05 . . . As a freshman was awarded Tennessee's diamond ring for best unifying the team . . . At the conclusion of the '06-'07 season, joined Chamique Holdsclaw and Tamika Catchings as the only three Lady Vols to amass 900+ points, 500+ rebounds, 350+ assists, 250+ steals and 50+ blocks. . . Moved past Tamika Catchings (211) and into second place in the UT record books for career steals (207) . . . recorded at least 100 assists in four straight seasons. . . Played in her 21st NCAA Tournament game vs. Stanford moving her into a tie for fifth place in NCAA history. . . Her eight steals set a new UT record for thefts in an NCAA Tournament game and are the fourth-most in a first/second round NCAA Tournament game by any woman since 1988. . . Picked up her 500th career assist, and hit the game winning shot with 0.3 seconds left to beat LSU and advance to the Championship game in the 2008 NCAA tournament.

## PERSONAL

Alexis Kay'ree Hornbuckle was born on Oct. 16, 1985, in Charleston, W.Va. . . Her parents are Jerome and Quandora Hornbuckle. . . Has a brother Cedric, 22. . . Was enrolled in the College of Arts & Sciences while at Tennessee. . . Was also an all-state and all-county soccer player during her days at South Charleston H.S., while lettering three times in soccer and twice in track, in addition to basketball. . . Was the 2002 state high jump champ. . . Lists former WNBA Houston Comets superstar Cynthia Cooper as the athlete after whom she has modeled her game. . . Lists playing in the WNBA and owning a physical therapy/sports medicine business as her career objectives. . . Names former NBA all-star Julius Erving (Dr. J) as the celebrity she most admires.

## WNBA REGULAR SEASON CAREER STATISTICS

YEAR	TEAM	G	GS	MIN	FGM	FGA	PCT	3P	3PA	PCT	FTM	FTA	PCT	OR	DR	REB	AS	PF	ST	TO	BLK	PTS
2008	Detroit	34	0	747	63	178	.354	16	45	.356	42	66	.636	53	85	138	71	97	79	49	10	184
2009	Detroit	32	21	850	81	213	.380	25	64	.391	26	48	.542	46	112	158	86	93	42	69	9	213
<b>Totals</b>		<b>66</b>	<b>21</b>	<b>1597</b>	<b>144</b>	<b>391</b>	<b>.368</b>	<b>41</b>	<b>109</b>	<b>.376</b>	<b>68</b>	<b>114</b>	<b>.596</b>	<b>99</b>	<b>197</b>	<b>296</b>	<b>157</b>	<b>190</b>	<b>121</b>	<b>118</b>	<b>19</b>	<b>397</b>

## WNBA PLAYOFF STATISTICS

YEAR	TEAM	G	GS	MIN	FGM	FGA	PCT	3P	3PA	PCT	FTM	FTA	PCT	OR	DR	REB	AS	PF	ST	TO	BLK	PTS
2008	Detroit	9	0	220	18	42	.429	6	16	.375	15	20	.750	12	32	44	19	21	11	12	7	57
2009	Detroit	5	5	177	22	45	.489	3	9	.333	6	6	1.00	8	22	30	20	19	9	16	3	53
<b>Totals</b>		<b>14</b>	<b>5</b>	<b>397</b>	<b>40</b>	<b>87</b>	<b>.460</b>	<b>9</b>	<b>25</b>	<b>.360</b>	<b>21</b>	<b>26</b>	<b>.808</b>	<b>20</b>	<b>54</b>	<b>74</b>	<b>39</b>	<b>40</b>	<b>20</b>	<b>28</b>	<b>10</b>	<b>110</b>

## WNBA REGULAR SEASON CAREER HIGHS

	TOTAL	OPPONENT	DATE
Pts	14	Twice	
Rebs	15	Phoenix	June 14, 2008
Asts	7	San Antonio	August 23, 2009
Stls	7	Houston	May 17, 2008
Blks	2	Connecticut	July 5, 2009
Min	40	New York	September 10, 2009





Ivory  
**LATTA**  
#12 • GUARD



**HEIGHT**  
5'6"


**WEIGHT**  
143

**BIRTH DATE**  
9/25/84

**COLLEGE**  
North Carolina '07

**WNBA EXPERIENCE**  
3 Years

**DRAFTED BY**  
Detroit  
11th overall  
2007



# IVORY LATTA

## WNBA CAREER

**2009** Appeared in 24 games off the bench for the Atlanta Dream... Averaged 6.1 ppg and 1.4 apg in 14.6 minutes/game... Scored a season-high 22 points at Detroit on 7/22/09... Established career highs in FTM and FTA by going 10-for-10 at Detroit on 7/22/09. **2009 Playoffs** In two games against the Detroit Shock, averaged 13.5 ppg, 2.0 rpg and 2.5 apg in 37.5 mins/game... Ranked ninth in playoff free throw shooting (.889) and fifth in mins/game (37.5). **2008** Acquired by the Atlanta Dream from the Detroit Shock in the 2008 expansion draft... Averaged career highs of 11.4 points, 3.6 assists, 2.1 rebounds, 1.3 steals and 28.2 minutes per game... Appeared in 34 games including 31 starts... Scored a career-high 28 points against Detroit on 6/22/08... Twice handed out a career high 10 assists... Recorded a career high 5 steals at Sacramento on 7/18/08. **2007** Made her season debut vs. the Sacramento Monarchs on 5/19... Scored the first points of her WNBA career on 5/30 vs. Washington... Started her first WNBA game vs. Indiana on 8/11 posting 3 points and 1 rebound. **2007 Playoffs:** Averaged 1.9 ppg, in her first 47 minutes of WNBA postseason action... Averaged 3.0 ppg and 7.1 mpg in her rookie season with the Shock... Ranked second in the league in 3-point percentage (44.9%)..

## COLLEGE

Averaged 16.6 ppg during her collegiate career... Led UNC to back-to-back Final Four appearances (2006 and 2007)... Honored as an AP All-American, Wade Trophy Finalist and Naismith Trophy candidate (2007)... Named to the 2007 All-ACC First Team... Was named the 2006 Player of the Year by ESPN.com, USBWA, GballMag.com and Basketball Times National Player of the Year... Nancy Lieberman Award Winner as Point Guard of the Year (2006)... Runner-up for Associated Player of the Year honors (2006)... Consensus All-American (2006)... ACC Player of the Year (2006)... Most Outstanding Player in the NCAA Tournament Cleveland Regional (2006)... One of four finalists for the Honda Award (2006)... WBCA National Player of the Month for February (2006)... In 2006, led UNC in scoring with 18.4 points per game (second in the ACC) and in assists with 5.2 per game (fourth in the ACC)... Led the ACC in free throw percentage (85.2)... ACC Tournament MVP (2005, 2006)... WBCA National Player for the Month of March (2005)... All-ACC First Team (2007, 2005)... AP All-American Third Team (2005)... ACC Preseason Rookie of the Year (2004)... All-ACC Second Team (2004)... All-ACC Freshmen Team (2004).

## PERSONAL

Majored in exercise and sports science. Is the all-time leading scorer in South Carolina history (boys and girls) with a total of 4,319 career points. She shattered the girls' record in scoring, formerly held by Allison Feaster with 3,427, by almost 1,000 points. Other recognition included a resolution read on the floor of the U.S. House of Representatives by U.S. Representative John Spratt and a key to the city of York, S.C., which celebrated Ivory Latta Day on Jan. 10, 2003. Voted Homecoming Queen in high school.

## WNBA REGULAR SEASON CAREER STATISTICS

YEAR	TEAM	G	GS	MIN	FGM	FGA	PCT	3P	3PA	PCT	FTM	FTA	PCT	OR	DR	REB	AS	PF	ST	TO	BLK	PTS
2007	Detroit	31	1	221	34	87	.391	22	49	.449	3	7	.429	4	15	19	20	24	8	16	2	93
2008	Atlanta	34	31	960	124	343	.362	55	160	.344	85	106	.802	13	59	72	123	83	45	61	1	388
2009	Atlanta	24	0	350	45	110	.309	18	50	.360	48	46	.25	3	13	16	34	32	13	26	1	146
<b>Totals</b>		<b>89</b>	<b>32</b>	<b>1531</b>	<b>203</b>	<b>540</b>	<b>.376</b>	<b>95</b>	<b>259</b>	<b>.367</b>	<b>126</b>	<b>159</b>	<b>.792</b>	<b>20</b>	<b>87</b>	<b>107</b>	<b>177</b>	<b>139</b>	<b>66</b>	<b>103</b>	<b>4</b>	<b>627</b>


## WNBA PLAYOFF STATISTICS

YEAR	TEAM	G	GS	MIN	FGM	FGA	PCT	3P	3PA	PCT	FTM	FTA	PCT	OR	DR	REB	AS	PF	ST	TO	BLK	PTS
2007	Detroit	10	0	47	5	19	.263	5	15	.333	4	6	.667	0	3	3	3	3	2	2	0	19
2009	Atlanta	2	2	75	8	20	.300	3	9	.333	8	9	.889	2	2	4	5	5	1	3	0	27
<b>TOTALS</b>		<b>12</b>	<b>2</b>	<b>122</b>	<b>13</b>	<b>39</b>	<b>.333</b>	<b>8</b>	<b>24</b>	<b>.333</b>	<b>12</b>	<b>15</b>	<b>.800</b>	<b>2</b>	<b>5</b>	<b>7</b>	<b>8</b>	<b>8</b>	<b>3</b>	<b>5</b>	<b>0</b>	<b>46</b>

## WNBA REGULAR SEASON CAREER HIGHS

	TOTAL	OPPONENT	DATE
Pts	26	Detroit	6/22/08
Rebs	6	Phoenix	7/19/08
Asts	10	Twice	
Stls	5	Sacramento	7/18/08
Blks	1	4 times	
Min	37	5 times	





Plenette  
**PIERSON**  
#23 • FORWARD-CENTER



**HEIGHT**

6'2"

**WEIGHT**

178

**BIRTH DATE**

8/31/81

**COLLEGE**

Texas Tech '03

**WNBA**

**EXPERIENCE**

7 Years

**DRAFTED BY**

Phoenix  
4th overall  
2003



# PLENETTE PIERSON

## WNBA CAREER

**2009** Appeared in one game for the Detroit Shock before being sidelined with a shoulder injury for the remainder of the season... Played five minutes in her only game, recording a steal, a block and two personal fouls. **2008** Appeared in 28 games and averaged a career-high in points (11.9), assists (1.9) and blocks (1.2) in 23.2 minutes per game... Led the Shock in scoring on five occasions, rebounds – five times and in assists on four occasions... Had seven multiple block games finishing with a career-high 34 blocks... Recorded her 100th career block vs. Seattle (6/4)... Tied her career high of six blocks at Los Angeles (6/11)... Picked up her only double-double of the season, and sixth of her career, when she scored 15 points and pulled down 11 rebounds vs. Minnesota (6/20)... Dished her 200th career assist vs. Connecticut (6/26)... Pulled down her 500th rebound in a Shock uniform at Washington (7/18), putting her eighth on the Shock All-time rebounding list... Tied her career high in assists with five vs. Phoenix (9/9). **2008 Playoffs** Appeared in six games en route to winning her second WNBA championship with the Detroit Shock... Missed three games with a dislocated shoulder/torn labrum after getting injured in Game 2 of the first round... Averaged 7.8 points, 3.0 rebounds and 1.7 assists in 17.8 minutes per game... Led the team in scoring once, rebounds once and assists twice... Scored her 250th career playoff point vs. New York (9/28)... Set a playoff career high in assists (5) and tied her playoff career high in steals (3) vs. Indiana (9/21)... Scored 11 points and added six rebounds, two assists and one steal in her first playoff game of the 2008 WNBA playoffs at Indiana (9/19). **2007** Was the team's leading scorer and rebounder off the bench... Led the Shock in scoring on five occasions, rebounds on six and in assists on four... Reached double figures 22 times, second most on the team... Named the WNBA's inaugural Sixth Woman of the Year... Picked up her 1,000th career point in the Shock's home opener vs. Sacramento (5/19)... Her five consecutive games of scoring in double figures in the first five games of the season set a career record... Her four blocked shots in the first half at New York (6/8) tied the Shock record for blocks in a half... Her four steals vs. New York (7/6) set a career high in steals and also put her over the 100 mark in career steals. **2007 Playoffs** Started her first career playoff game at New York (8/24)... Tied a Shock postseason record with four blocked shots at Indiana (8/31)... Hit career playoff marks of 100 rebounds and 125 points vs. Indiana (9/2)... Set a career playoff high in points with 26 vs. Phoenix (9/5)... Scored the 200th playoff point of her career at Phoenix (9/13)... **2006** Appeared in 34 games and averaged 6.5 points and 3.9 assists in 16.6 minutes per game... Was the team's leading scorer and rebounder off the bench... Paced the team in scoring and rebounding on two occasions... **2006 Playoffs** Appeared in all 10 playoff games en route to winning her first WNBA championship... Averaged 8.8 points, 5.4 rebounds and 1.7 assists in 18.9 minutes per game... Led all bench players in scoring, rebounds, assists and blocks... **2005** Averaged 7.7 points and 4.9 rebounds for Phoenix while connecting on 34.3 percent of her field goal attempts... Averaged 7.7 points and 2.7 rebounds with the Shock while connecting on 43.7 percent of her field goal attempts... Finished third on the Shock in free throws made (67) and attempted (96)... Scored a season-high 22 points in her first game with the Shock vs. Sacramento on July 1, in the process becoming the first Shock player since Kedra Holland-Corn (23) on August 6, 2003 at Washington to score 20 or more points off the bench... Led the Shock in scoring on two occasions... Connected on the first three-pointer of her career vs. Houston on July 5... Due to her being traded from the Mercury to the Shock, Pierson played in a total of 35 games (12 with Phoenix, 23 with Detroit) which puts her solely in second for amount of games played in one season... Attempted 19 free-throws at Washington (8/27) which ties her for third in free-throw attempts in a single game. **2005 Playoffs** Scored four points and grabbed four rebounds in Detroit's Game 1 loss to Connecticut (8/31) and failed to score in Game 2 (9/2)... **2004** Started 25 games and appeared in 31 games... Averaged 9.4 points and 4.2 rebounds in 25.9 minutes per game... Finished second on the Mercury in free throw attempts (109) and third in blocked shots (17)... Missed three games with a sore/strained right hamstring (The Mercury were 2-1 in her absence). **2003** Appeared in 33 games starting five games... Averaged 6.0 points and 2.4 rebounds in 18.2 minutes per game... Led the Mercury in minutes played off the bench, free throws (64) and free throw attempts (101)... Shot 19 free-throw attempts vs. Los Angeles (8/8) which ties her for third in free-throw attempts in a single game.

## COLLEGE

Averaged 17.8 points and 6.9 rebounds per game as a senior... Shot .510 (238-467) from the floor... Named to the All-Big 12 First team... Named AP All-American Third Team... Played in only four games as a junior averaging 14.5 ppg and 9.0 rpg... Averaged 14.7 points and 7.4 rebounds as a sophomore... Named second-team All Big 12 by the Dallas Morning News that year after scoring in double figures in 23 of 32 games and recording eight double-doubles... Started all 33 games as a freshman averaging 13.6 points and 6.9 rebounds... Named Big 12 Conference Freshman of the Year... Scored in double figures in 25 games.

## PERSONAL

Full name is Plenette Michelle Pierson... Majored in Communication Studies... Describes herself as "goofy"... Lists Yolanda Griffith as the best player she's ever faced... Lists "Love and Basketball" as favorite movie... Enjoys buffalo wings, spaghetti or chicken as a pre-game meal... If she wasn't a basketball player she would like to be a hand model.

## WNBA REGULAR SEASON CAREER STATISTICS


YEAR	TEAM	G	GS	MIN	FGM	FGA	PCT	3P	3PA	PCT	FTM	FTA	PCT	OR	DR	REB	AS	PF	ST	TO	BLK	PTS
2003	Phoenix	33	5	602	67	177	.379	0	2	.000	64	101	.634	37	43	80	22	87	19	42	13	198
2004	Phoenix	31	25	803	112	253	.443	0	3	.000	66	109	.606	46	85	131	26	102	26	49	17	290
2005	Phoenix	12	11	318	36	105	.343	0	1	.000	20	29	.690	19	40	59	13	39	10	32	13	92
	Detroit	23	0	444	55	126	.437	1	1	1.000	67	96	.698	27	35	62	21	54	14	42	6	178
2006	Detroit	34	0	566	82	180	.456	0	3	.000	56	80	.700	44	88	132	24	84	18	37	14	220
2007	Detroit	34	0	858	149	312	.478	0	5	.000	98	130	.754	70	127	197	59	110	26	79	29	396
2008	Detroit	28	0	649	122	267	.457	0	2	.000	88	117	.752	64	72	136	63	99	24	48	34	332
2009	Detroit	1	0	5	0	2	.000	0	0	---	0	0	---	0	0	0	0	2	1	0	1	0
<b>Totals</b>		<b>196</b>	<b>41</b>	<b>4246</b>	<b>623</b>	<b>1422</b>	<b>.438</b>	<b>1</b>	<b>17</b>	<b>.059</b>	<b>459</b>	<b>662</b>	<b>.693</b>	<b>307</b>	<b>490</b>	<b>797</b>	<b>228</b>	<b>577</b>	<b>138</b>	<b>329</b>	<b>127</b>	<b>1706</b>

## WNBA PLAYOFF STATISTICS

YEAR	TEAM	G	GS	MIN	FGM	FGA	PCT	3P	3PA	PCT	FTM	FTA	PCT	OR	DR	REB	AS	PF	ST	TO	BLK	PTS
2005	Detroit	2	0	20	2	5	.400	0	0	---	0	2	.000	3	3	6	0	5	1	0	0	4
2006	Detroit	10	0	189	26	61	.426	0	0	---	36	51	.706	17	37	54	17	27	6	14	9	88
2007	Detroit	11	1	281	46	109	.422	1	2	.500	30	41	.732	32	47	79	18	43	7	28	12	123
2008	Detroit	6	0	107	18	38	.474	0	0	---	11	13	.846	7	11	18	10	12	4	11	2	47
<b>Totals</b>		<b>29</b>	<b>1</b>	<b>597</b>	<b>92</b>	<b>213</b>	<b>.474</b>	<b>1</b>	<b>2</b>	<b>.500</b>	<b>77</b>	<b>107</b>	<b>.720</b>	<b>59</b>	<b>98</b>	<b>157</b>	<b>45</b>	<b>87</b>	<b>18</b>	<b>53</b>	<b>23</b>	<b>262</b>

## WNBA REGULAR SEASON CAREER HIGHS

TOTAL	OPPONENT	DATE
Pts	@ Los Angeles	July 15, 2003
Rebs	Phoenix	July 8, 2007
Asts	Four times	
Stls	New York	July 6, 2007
Blks	Twice	
Min	Houston	September 19, 2004



# Scholanda **ROBINSON** #5 • GUARD



**HEIGHT**  
5'11"

**WEIGHT**  
162

**BIRTH DATE**  
1/9/83

**COLLEGE**  
Louisiana State '06

**WNBA EXPERIENCE**  
4 Years

**DRAFTED BY**  
Sacramento  
14th Overall  
2006





# SCHOLANDA ROBINSON

## WNBA CAREER

**2009** Appeared in all 34 regular season games, starting 29 of them, with the Sacramento Monarchs... Averaged 6.6 points and a career-high 1.6 rebounds in a career-high 18.6 mins/game... Ranked 17th in the league in steals per 40 minutes (2.09)... Scored a season-high 15 points against Detroit on 6/28/09... Recorded a career-high 4 assists at Connecticut on 9/01/09... Has increased her minutes/game in each of her four seasons in the league.

**2008** Averaged 6.8 points, 1.1 rebounds, 1.1 steals and 18.4 minutes in 29 games played... Set a new career high with 17 points at Atlanta on 7/22/08.

**2008 Playoffs** Appeared in 3 games for Sacramento averaging 5.0 points and 2.3 steals in 19.7 minutes per game. **2007** Averaged 5.8 points, 1.4 rebounds, 1.1 steals and 15.4 minutes in 34 regular season games played... Scored in double figures in five games... Scored a season-high 13 points vs. Detroit (6/23). **2007 Playoffs** Averaged 3.3 points, 1.7 rebounds, 1.0 steals and 18.3 minutes through three playoff games... **2006** Averaged 5.2 points, 1.1 rebounds and 15.2 minutes in 33 games played (21 started)... Scored a season-high 15 points vs. Los Angeles (6/23)... Recorded a season-high four steals vs. Connecticut (7/15). **2006 Playoffs** Averaged 3.3 points, 1.0 rebounds and 8.2 minutes in nine playoff games.

## COLLEGE

Finished her collegiate career ranked 15th all-time on LSU's career scoring list and seventh all-time in steals (231)... Started all 35 games in 2005-06 averaging 8.6 points (41.0 FG%), 2.5 rebounds, 2.2 assists, 0.6 blocks and 1.8 steals per game... Earned Second-Team All-SEC honors... Became the 25th player in school history to reach the 1,000 point milestone... Also became the seventh player in school history to record over 200 steals and the fifth player to make over 100 three-pointers... Started all 36 games in 2004-05, averaging 8.9 points, 2.5 rebounds, 2.1 assists, 0.9 blocks and 2.2 steals per game... Led the team with 78 steals, the 10th best single-season total in school history... Ended the season ranked fifth in the SEC in steals, 15th in 3-point field goal percentage and 14th in blocked shots... Voted third team All-Louisiana by the LSWA... Returned to the team in 2003-04 after missing the 2002-03 season to give birth to her daughter... Played in all 35 games and started four averaging 8.5 points, 2.3 rebounds, 0.6 assists, 0.4 blocks and 1.3 steals per game... Poured in a career-high 25 points in just 23 minutes at Alabama in a 103-68 victory on Feb. 5... Played in 29 games in 2001-02 and started in nine, averaging 10.6 points, 4.2 rebounds, 1.7 assists, 0.4 blocks and 1.6 steals... Started the first eight games of her career at LSU and poured in a then-career-best 22 points in her collegiate debut against Grambling on Nov. 20... Finished the season fourth on the team in scoring with a 10.6 average.

## PERSONAL

Full name is Scholanda Michelle Robinson (Dorrell)... Married Frederick Robinson on June 15, 2002... The couple has one daughter, Aishida, born Jan. 29, 2003... Daughter to Jennifer Boothe-Byer... Has two siblings, Lathanza Williams and G. Jelani Frederick... Led her high school team to the Florida State Title her senior year scoring 25 points in the championship game... Named a Street and Smith High School All-American. USA Today honorable mention All-USA selection... Ranked in the Blue Star Report as the sixth best high school player in the nation... Rated as one of the top-10 high school guards in the country by All-Star Girl's Report.

## WNBA REGULAR SEASON CAREER STATISTICS

YEAR	TEAM	G	GS	MIN	FGM	FGA	PCT	3P	3PA	PCT	FTM	FTA	PCT	OR	DR	REB	AS	PF	ST	TO	BLK	PTS
2006	Sacramento	33	21	498	64	172	.372	25	85	.294	18	22	.818	9	27	36	17	43	29	39	4	171
2007	Sacramento	34	0	525	69	170	.406	8	32	.250	50	70	.714	23	25	48	30	55	37	46	10	196
2008	Sacramento	29	3	535	66	163	.405	11	30	.367	55	79	.696	10	22	32	24	53	32	66	6	198
2009	Sacramento	34	29	633	79	193	.409	8	25	.320	59	87	.678	19	34	53	27	70	33	54	7	225
<b>TOTALS</b>		<b>130</b>	<b>53</b>	<b>2191</b>	<b>278</b>	<b>698</b>	<b>.409</b>	<b>52</b>	<b>172</b>	<b>.302</b>	<b>182</b>	<b>258</b>	<b>.705</b>	<b>61</b>	<b>108</b>	<b>169</b>	<b>98</b>	<b>221</b>	<b>131</b>	<b>205</b>	<b>27</b>	<b>790</b>


## WNBA PLAYOFF STATISTICS

YEAR	TEAM	G	GS	MIN	FGM	FGA	PCT	3P	3PA	PCT	FTM	FTA	PCT	OR	DR	REB	AS	PF	ST	TO	BLK	PTS
2006	Sacramento	9	0	72	10	24	.417	3	8	.375	7	8	.875	4	5	9	4	6	6	6	0	30
2007	Sacramento	3	0	55	3	11	.273	0	1	.000	4	6	.667	2	3	5	2	3	3	7	2	10
2008	Sacramento	3	0	59	6	14	.429	2	3	.667	1	2	.500	1	0	1	0	9	7	11	2	15
<b>TOTALS</b>		<b>15</b>	<b>0</b>	<b>186</b>	<b>19</b>	<b>49</b>	<b>.388</b>	<b>5</b>	<b>12</b>	<b>.417</b>	<b>12</b>	<b>16</b>	<b>.750</b>	<b>7</b>	<b>8</b>	<b>15</b>	<b>6</b>	<b>18</b>	<b>16</b>	<b>24</b>	<b>4</b>	<b>55</b>

## WNBA REGULAR SEASON CAREER HIGHS

	TOTAL	OPPONENT	DATE
Pts	17	Atlanta	July 22, 2008
Rebs	5	Twice	
Asts	4	Connecticut	September 1, 2009
Stls	4	4 times	
Blks	1	27 times	
Min	32	Phoenix	June 13, 2009





# Olayinka **SANNI** #24 • CENTER



**HEIGHT**

6'2"

**WEIGHT**

205

**BIRTH DATE**

8/21/86

**COLLEGE**


West Virginia '08

**WNBA EXPERIENCE**

2 Years

**DRAFTED BY**

Detroit  
18th Overall  
2008



# OLAYINKA SANNNI

## WNBA CAREER

**2009** Appeared in 31 games (1 start) and averaged 3.8 points and 1.8 rebounds on 48 percent shooting from the field, in 9.6 minutes per game... Ranked 14th in the WNBA in Offensive Rebounds Per 40 Minutes (3.6)... Scored a season-high 13 points against Washington on 6/10/09... Grabbed a career-high 8 rebounds at Los Angeles on 6/6/09. **2008** Appeared in 31 games (nine starts) and averaged 3.4 points and 2.1 rebounds in 10.5 minutes per game... Averaged 4.2 points and 3.0 rebounds in her nine starts... Started her first game vs. Indiana (5/21) and was 2-2 from the field and from the free-throw line... Picked up her first career steal and block at Indiana (5/31)... Set career highs in points (16), steals (5) and minutes played (33) at Houston (7/24)... Scored her 100th point vs. Phoenix (9/9). **2008 Playoffs** Appeared in all nine playoff games en route to winning the WNBA Championship with the Detroit Shock and averaged 1.8 points and 1.8 rebounds in 7.3 minutes per game... Scored four points and pulled down one rebound in her first career playoff game at Indiana (9/19).

## COLLEGE

Selected as a member of the All-Big East First Team in 2007 and 2008 for West Virginia... Finished her career at WVU as the school's single game, single season, and career field goal percentage leader... Ranks seventh all-time in WVU history with 1,602 career points... 15 career double-doubles... Started every game for WVU as a senior, leading the team in total points for the season with 533... Averaged career-highs of points per game (16.2) and rebounds per game (7.1) that season... Selected to the 2006-2007 LMU/Ayres Thanksgiving Classic all-tournament team... In 2005-06, set WVU single season field goal percentage record at 58.3% (162/278).

## PERSONAL

Hometown is Chicago Heights, Ill... nickname is "Yinka"... daughter of Olatunji and Olubunmi Sanni... majored in communications.

## WNBA REGULAR SEASON CAREER STATISTICS

YEAR	TEAM	G	GS	MIN	FGM	FGA	PCT	3P	3PA	PCT	FTM	FTA	PCT	OR	DR	REB	AS	PF	ST	TO	BLK	PTS
2008	Detroit	31	9	325	41	82	.500	0	1	.000	24	37	.649	26	38	64	6	59	11	40	7	106
2009	Detroit	31	1	298	47	98	.480	0	0	---	25	36	.694	27	30	57	16	56	11	30	5	119
<b>TOTALS</b>		<b>62</b>	<b>10</b>	<b>624</b>	<b>88</b>	<b>180</b>	<b>.489</b>	<b>0</b>	<b>1</b>	<b>.000</b>	<b>49</b>	<b>73</b>	<b>.671</b>	<b>53</b>	<b>68</b>	<b>121</b>	<b>22</b>	<b>115</b>	<b>22</b>	<b>70</b>	<b>12</b>	<b>225</b>


## WNBA PLAYOFF STATISTICS

YEAR	TEAM	G	GS	MIN	FGM	FGA	PCT	3P	3PA	PCT	FTM	FTA	PCT	OR	DR	REB	AS	PF	ST	TO	BLK	PTS
2008	Detroit	9	0	66	7	16	.438	0	0	---	2	4	.500	5	11	16	3	11	3	4	0	16
2009	Detroit	3	0	13	5	8	.625	0	0	---	0	0	---	1	2	3	0	3	0	0	3	10
<b>TOTALS</b>		<b>12</b>	<b>0</b>	<b>79</b>	<b>12</b>	<b>24</b>	<b>.500</b>	<b>0</b>	<b>0</b>	<b>---</b>	<b>2</b>	<b>4</b>	<b>.500</b>	<b>6</b>	<b>13</b>	<b>19</b>	<b>3</b>	<b>14</b>	<b>3</b>	<b>4</b>	<b>3</b>	<b>26</b>

## WNBA REGULAR SEASON CAREER HIGHS

	TOTAL	OPPONENT	DATE
Pts	16	Houston	July 24, 2008
Rebs	8	Los Angeles	June 6, 2009
Asts	3	Washington	June 10, 2009
Stls	5	@ Houston	July 24, 2008
Blks	2	3 times	
Min	33	@ Houston	July 24, 2008





Christi  
**THOMAS**  
#32 • FORWARD/CENTER



**HEIGHT**

6'4"

**WEIGHT**

198

**BIRTH DATE**

8/14/82

**COLLEGE**

Georgia '04

**WNBA EXPERIENCE**

6 Years

**DRAFTED BY**

Los Angeles  
12th Overall  
2004



# CHRISTI THOMAS

## WNBA CAREER

**2009** Appeared in 11 games for the Minnesota Lynx scoring three total points and grabbing 15 rebounds in 6.0 minutes per game... Grabbed a season-high 5 rebounds at Seattle on 6/19/09. **2008** Averaged 1.5 points, 2.0 rebounds and 8.0 minutes in 20 games for Los Angeles. **2007** Appeared in a career-high 34 games, including 19 starts, for Los Angeles... Set career highs with 8.4 points and 5.3 rebounds in 18.8 minutes per outing... Scored a career-high 25 points on 10-of-18 shooting at Washington on June 15, 2007... Grabbed a career-high 13 rebounds against San Antonio on August 14, 2007. **2006** Averaged 6.1 points and 5.3 rebounds in 27 games for Los Angeles... Averaged a career-high 20.0 minutes per contest... Scored a season-high 18 points on 8-for-10 shooting and snatched 6 rebounds vs. Phoenix on 6/13/06. **2006 Playoffs** Averaged 6.0 points, 3.2 rebounds and 1.2 blocked shots in five playoffs games for Los Angeles. **2005** Appeared in 32 games for Los Angeles and averaged 3.8 points, 3.3 rebounds and 16.3 minutes... Shot a career-high 50.0 percent from the field (48-of-96). **2005 Playoffs** Averaged 4.0 points, 1.0 rebounds, 1.0 assists and 1.0 blocked shots in two playoff appearances. **2004** As a rookie, averaged 5.3 points, 3.9 rebounds and 17.6 minutes in 31 games. **2005 Playoffs** In her first playoff action, averaged a playoff career-high 8.0 points and 7.7 rebounds in 33.3 minutes per game.

## COLLEGE

AP All-American honorable mention (2004)... All-SEC First Team, coaches (2004)... All-SEC Second Team, media (2002)... All-SEC Second Team, media and coaches (2003)... SEC All-Tournament Team (2004)... All-Midwest Regional Team in NCAA Tournament (2003)... Member of Gold Medal winning 2003 USA World Championship for Young Women... Led the SEC in Blocks Per Game (1.9)... Averaged 20.3 points and 9.3 rebounds in Georgia's three 2003 NCAA Tournament games... Selected to All-Midwest Regional Team during the NCAA Tournament after scoring 13 points and grabbing 12 boards in Georgia's near upset of No. 1 Duke in the Sweet 16... Poured in a career high 31 points against Charlotte in the first round of the NCAA Tournament (2003)... In 2002, lived up to the recruiting hype which surrounded her by winning SEC Freshman of the Year honors and being a unanimous All-SEC Freshman pick by league coaches.

## WNBA REGULAR SEASON CAREER STATISTICS

YEAR	TEAM	G	GS	MIN	FGM	FGA	PCT	3P	3PA	PCT	FTM	FTA	PCT	OR	DR	REB	AS	PF	ST	TO	BLK	PTS
2004	Los Angeles	31	8	547	66	143	.462	5	11	.455	28	41	.683	43	77	120	23	80	18	27	14	165
2005	Los Angeles	32	0	520	48	96	.500	4	12	.333	22	32	.688	28	76	104	17	102	11	25	19	122
2006	Los Angeles	27	1	541	65	133	.489	4	20	.200	30	47	.638	43	100	143	26	80	20	42	14	164
2007	Los Angeles	34	19	640	114	237	.481	6	17	.353	53	70	.757	66	113	179	18	119	22	46	9	287
2008	Los Angeles	20	0	159	12	34	.353	1	6	.167	4	8	.500	10	30	40	6	33	2	8	8	29
2009	Minnesota	11	0	66	1	21	.048	0	7	.000	1	2	.500	5	10	15	3	15	3	6	5	3
<b>TOTALS</b>		<b>155</b>	<b>28</b>	<b>2472</b>	<b>306</b>	<b>664</b>	<b>.461</b>	<b>20</b>	<b>73</b>	<b>.274</b>	<b>138</b>	<b>200</b>	<b>.690</b>	<b>195</b>	<b>406</b>	<b>601</b>	<b>93</b>	<b>429</b>	<b>76</b>	<b>154</b>	<b>69</b>	<b>770</b>


## WNBA PLAYOFF STATISTICS

YEAR	TEAM	G	GS	MIN	FGM	FGA	PCT	3P	3PA	PCT	FTM	FTA	PCT	OR	DR	REB	AS	PF	ST	TO	BLK	PTS
2004	Los Angeles	3	3	100	12	22	.545	0	1	.000	0	0	---	11	12	23	2	14	1	2	1	24
2005	Los Angeles	2	0	38	3	4	.750	1	1	1.000	1	1	1.000	1	1	2	2	7	0	2	2	8
2006	Los Angeles	5	0	107	12	22	.545	2	3	.667	4	5	.800	1	15	16	4	13	3	1	6	30
<b>TOTALS</b>		<b>10</b>	<b>3</b>	<b>245</b>	<b>27</b>	<b>48</b>	<b>.563</b>	<b>3</b>	<b>5</b>	<b>.600</b>	<b>5</b>	<b>6</b>	<b>.833</b>	<b>13</b>	<b>28</b>	<b>41</b>	<b>8</b>	<b>34</b>	<b>4</b>	<b>5</b>	<b>9</b>	<b>62</b>

## WNBA REGULAR SEASON CAREER HIGHS

	TOTAL	OPPONENT	DATE
Pts	25	Washington	June 15, 2007
Rebs	13	San Antonio	August 14, 2007
Asts	3	10 times	
Stls	3	3 times	
Blks	3	Sacramento	July 10, 2008
Min	39	New York	June 3, 2006





Iciss

**TILLIS**

#33 • CENTER/FORWARD



**HEIGHT**

6'5"

**WEIGHT**

165

**BIRTH DATE**

6/6/81

**COLLEGE**


Duke '04

**WNBA EXPERIENCE**

2 Years

**DRAFTED BY**

Detroit  
11th Overall  
2004



## WNBA CAREER

**2007** Began the season in Los Angeles where she appeared in 3 games before signing with Detroit and making 8 appearances . . . Played a total of 34 minutes in those 11 games. **2006** Appeared in 25 games for New York after signing with the Liberty as a free agent on February 14, 2006 . . . Averaged 3.4 points, 2.2 rebounds and 10.2 minutes per outing . . . Twice scored a career-high 12 points. **2005** Was traded by Detroit to the Washington Mystics on April 14, 2005 in exchange for the 13th overall selection in the 2005 WNBA Draft . . . Waived by Washington on May 20, 2005. **2004** Averaged 2.7 points, 1.3 rebounds and 9.3 minutes in 31 games during her rookie season with the Shock . . . Finished the season second on the Shock in field goal percentage (35-of-74, .473) . . . Made the first start of her WNBA career at Connecticut on June 25 . . . Grabbed a career-high seven rebounds vs. Phoenix on September 1 . . . Handed out a career-high five assists vs. New York on September 14. **2004 Playoffs** Scored her lone basket of the postseason in Game One of the Shock's first-round series vs. the New York Liberty.

## COLLEGE

Named AP All-America honorable mention and All-ACC First Team in 2004, 2003 and 2002, becoming just the eighth player in ACC history to be named three times . . . Tillis was also named ACC Tournament MVP in 2004 and 2003, becoming only the fourth player to win the honor in consecutive seasons . . . In her senior season, she averaged 12.5 points, 6.7 rebounds, 1.34 blocks and 28.0 minutes while leading her Duke Blue Devils (30-4) to the Elite Eight of the 2004 NCAA Tournament before losing to Minnesota, 82-75 . . . Tillis was a 2003-04 Naismith Finalist for National Player of the Year . . . She averaged 14.5 points and 7.4 rebounds, 2.16 steals and 30.5 minutes in 37 games as a junior . . . Tillis was a member of the 2003 USA Pan American Games Team that captured a silver medal in Santo Domingo, Dominican Republic and was named to the All-ACC Defensive Team in 2002.

## PERSONAL

Full name is Iciss Rose Tillis . . . Born in Tulsa, Oklahoma . . . Daughter of Jesse Morris, Jr., and Melanie Hughes-Morris . . . Her father is James "Quick" Tillis, who was the first fighter to go the distance with Mike Tyson, losing a 10-round decision on May 3, 1986 . . . Majored in economics at Duke.

## WNBA REGULAR SEASON CAREER STATISTICS

YEAR	TEAM	G	GS	MIN	FGM	FGA	PCT	3P	3PA	PCT	FTM	FTA	PCT	OR	DR	REB	AS	PF	ST	TO	BLK	PTS
2004	Detroit	31	1	287	35	74	.374	6	18	.333	7	12	.583	13	26	39	13	23	9	23	8	83
2006	New York	25	0	256	32	89	.360	6	29	.207	16	22	.727	21	34	55	11	46	10	22	4	86
2007	Los Angeles	3	0	8	0	2	.000	0	0	---	0	0	---	0	1	1	0	3	0	4	0	0
2007	Detroit	8	1	26	2	6	.333	0	2	.000	0	0	---	2	5	7	1	3	0	7	0	4
<b>TOTALS</b>		<b>67</b>	<b>2</b>	<b>578</b>	<b>69</b>	<b>171</b>	<b>.404</b>	<b>12</b>	<b>49</b>	<b>.245</b>	<b>23</b>	<b>34</b>	<b>.676</b>	<b>36</b>	<b>66</b>	<b>102</b>	<b>25</b>	<b>75</b>	<b>19</b>	<b>56</b>	<b>12</b>	<b>173</b>

## WNBA PLAYOFF STATISTICS

YEAR	TEAM	G	GS	MIN	FGM	FGA	PCT	3P	3PA	PCT	FTM	FTA	PCT	OR	DR	REB	AS	PF	ST	TO	BLK	PTS
2004	Detroit	3	0	18	1	1	1.000	0	0	---	0	0	---	0	1	1	1	3	0	1	0	2

## WNBA REGULAR SEASON CAREER HIGHS

	TOTAL	OPPONENT	DATE
Pts	12	Twice	
Rebs	7	Phoenix	September 1, 2004
Asts	5	New York	September 14, 2004
Stls	2	Twice	
Blks	1	12 times	
Min	26	Sacramento	July 20, 2006





# Shavonte ZELLOUS

#1 • GUARD



**HEIGHT**  
5'10"

**WEIGHT**  
155

**BIRTH DATE**  
8/28/86

**COLLEGE**  
Pittsburgh '09

**WNBA EXPERIENCE**  
1 Year

**DRAFTED BY**  
Detroit  
11th Overall  
2009





# SHAVONTE ZELLOUS

## WNBA CAREER

**2009** Named to the 2009 adidas All-Rookie First Team after playing a major part in the Shock's late run to secure a spot in the playoffs... Ranked second among rookies in points (11.9), was second overall in the league in free throws made (155) and averaged 1.8 assists per game... Zellous scored in double-digits in 21 of the 34 games played... Scored a season and career-high 25 points at Atlanta on 6/26/09 when she connected on 17-of-19 free throws... Grabbed a season-high 7 rebounds twice (6/10/09 vs. Washington and 9/10/09 vs. New York). **2009 Playoffs** Averaged 15.6 points, 5 rebounds, 2.8 assists and 1.2 steals in 29 minutes in five playoff appearances for the Shock... Scored a playoff-high 23 points and added 5 assists and 4 rebounds against Indiana on 9/23/09 in Game One of the Eastern Conference Finals.

## COLLEGE

Received All-Big East First Team honors three times during her career at Pittsburgh (2007, 2008, 2009)... Named Big East Most Improved Player in 2007... Selected to the NCAA Spokane Region All-Tournament Team and to the Fifth Third Classic All-Tournament Team in 2008... Named Duck Invitational MVP in 2007... Averaged 22.6 points, 5.7 rebounds, 2.9 assists and 1.1 steals as a senior in 2008-09... Was 1st on the team and 6th in the nation in points per game... Scored her 2,000th career point against Notre Dame (2/3/09) as she became just the third player in Pitt women's history and just the fifth Pitt player to reach the milestone... She is also the 13th player in Big East history to have scored 2,000 points.

## PERSONAL

Daughter of Tangela Allen... Has one younger brother... Graduated prior to her senior season with a Bachelor of Science degree in administration of justice and pursued a second degree during her senior season.

## WNBA REGULAR SEASON CAREER STATISTICS

YEAR	TEAM	G	GS	MIN	FGM	FGA	PCT	3P	3PA	PCT	FTM	FTA	PCT	OR	DR	REB	AS	PF	ST	TO	BLK	PTS
2009	Detroit	34	4	802	118	297	.397	15	49	.306	155	181	.856	25	81	106	62	111	27	77	17	406

## WNBA PLAYOFF STATISTICS

YEAR	TEAM	G	GS	MIN	FGM	FGA	PCT	3P	3PA	PCT	FTM	FTA	PCT	OR	DR	REB	AS	PF	ST	TO	BLK	PTS
2009	Detroit	5	0	145	24	68	.353	7	17	.412	23	27	.852	8	17	25	14	15	6	7	3	78

## WNBA REGULAR SEASON CAREER HIGHS

	TOTAL	OPPONENT	DATE
Pts	25	Atlanta	June 26, 2009
Rebs	7	Twice	
Asts	5	3 times	
Stls	3	3 times	
Blks	2	3 times	
Min	37	Chicago	September 12, 2009





## Marion Jones

### #20 • GUARD

#### WNBA

Signed with the Shock as a free agent on March 10, 2010 . . . Originally drafted by the Phoenix Mercury in the 2003 WNBA Draft (3rd Round, 33rd Overall) but never played for the team . . . Is the only rookie in the WNBA over the age of 30 and is the eighth oldest player in the league in 2010.

#### COLLEGE CAREER

Despite only playing three years at the University of North Carolina, Jones was named to the Atlantic Coast Conference's 50th Anniversary women's basketball team . . . Jones was the starting point guard as a freshman on the Tar Heels team that won the national championship in 1994 . . . She averaged 14.1 points that season and in 1995 became the first Tar Heels sophomore to reach the 1,000-point mark . . . Jones was 9-0 in Atlanta Coast Conference Tournament play as a member of championship teams in 1994, 1994 and 1997 . . . She was named to the ACC All-Freshman team in 1994 and to the 1995 NCAA West Regional All-Tournament Team . . . She was an All-ACC pick in 1995 and 1997, and earned ACC Tournament Most Valuable Player and All-America honors from Basketball America in 1997 . . . She was also a third-team selection by the Basketball Times and the AP . . . Despite playing just three seasons, she ranks 14th all-time in scoring at UNC with 1,716 career points. She ranks third in career scoring average (16.8), fifth in field goal percentage (53.0), third in steals (334) and eighth in assists (403).

#### PERSONAL

Jones starred on the basketball court at Thousand Oaks High School and led the team to a California State Basketball Championship in 1992 before being named the California Division I Player of the Year as a senior . . . Jones graduated from North Carolina in 1997 with a degree in Broadcast-Journalism . . . As a member of the USA Track Team, she won gold medals in the 100 Meters and 4x100 Meter Relay in the 1997 World Championships . . . In 1998 she recorded personal

bests of 10.65 in the 100 Meters and 21.62 in the 200 Meters - these marks still stand in the record books . . . After defending her 100 Meter title at the 1999 World Championships, Jones went on to win five (5) medals, three (3) Gold and two (2) Bronze at the 2000 Olympic Games in Sydney, Australia . . . In 2007, she was stripped of those medals because of her admission to using performance-enhancing drugs . . . As a result of her confession, Jones was sentenced, and served 6-months in federal prison for lying to federal investigators . . . She voluntarily returned her five (5) Olympic medals, and publicly apologized to her family, friends and fans all over the world.

#### COLLEGE CAREER STATISTICS

YEAR	TEAM	G	GS	FGM	FGA	PCT	3P	3PA	PCT	FTM	FTA	PCT	REB	AS	ST	TO	BLK	PTS	AVG
1994	N. Carolina	35	31	198	374	.529	21	75	.280	77	108	.713	145	105	111	114	29	494	14.1
1995	N. Carolina	35	34	241	459	.525	34	114	.298	112	171	.655	174	168	124	112	30	628	17.9
1997	N. Carolina	32	28	231	431	.536	23	86	.267	109	166	.657	150	130	99	99	19	594	18.6
<b>Totals</b>		<b>102</b>	<b>93</b>	<b>670</b>	<b>1264</b>	<b>.530</b>	<b>78</b>	<b>275</b>	<b>.284</b>	<b>298</b>	<b>445</b>	<b>.670</b>	<b>469</b>	<b>403</b>	<b>334</b>	<b>325</b>	<b>78</b>	<b>1716</b>	<b>16.8</b>

# Natasha LACY

## #3 • GUARD



### COLLEGE CAREER

In three years with TCU and one with Texas El-Paso, Lacy finished with more than 1,300 points, 750 rebounds, 600 assists and 300 steals. . . She was a 2008 AP Honorable-Mention All-American and played a large role in the Texas El-Paso's record-setting 28-4 campaign in 2007-08. . . Lacy finished eighth in the country in steals per game, setting the single-season school record with 108 total thefts in the process. . . The 2008 Conference USA Newcomer of the Year was second on the squad in assists (156) and scoring (13.0 ppg), and third in rebounding (5.9 rpg) and total blocks (20) . . . Lacy filled up the stat sheet like very few can, as the 2008 second-team all-league honoree was second in C-USA in steals, fifth in assists, sixth in assist-to-turnover ratio, 10th in defensive rebounding, 12th in scoring and 17th in overall rebounding. . . Lacy transferred to Texas El-Paso following three seasons at TCU. . . She left TCU as one of the more decorated players in school history. . . Lacy ranked among the career leaders in scoring (11th, 945), rebounding (sixth, 579), assists (first, 456) and steals (second, 223). . . She was the only player in TCU history with more than 700 points, 500 rebounds and 400 assists. . . Lacy scored in double figures 48 times with seven 20-plus point performances. . . TCU compiled a 67-29 (.698) overall record and a 32-12 (.727) slate in conference games during her tenure. . . The Lady Frogs also appeared in three NCAA Tournaments and advanced to the second round twice. . . Lacy was a Second-team All-Mountain West selection as junior when she led the team in scoring (417, 14.4 ppg), rebounding (216, 7.4 rpg), assists (112, 3.9 apg) and minutes per game (31.7 mpg). . . She was a Third-team All-Conference USA honoree as a sophomore and TCU's Co-Offensive Player of the Year with Sandora Irvin. . . As a freshman, she was an Conference USA All-Freshman honoree and C-USA All-Tournament Team selection.

### HEIGHT

5'10"

### WEIGHT

165

### BIRTH DATE

7/8/85

### COLLEGE

Texas-El Paso '08

### WNBA EXPERIENCE

Rookie

### DRAFTED BY

Detroit

28th Overall

2008

### PERSONAL

Full name is Natasha Lacy. . . Born in El Paso, Texas. . . Daughter of Austin and Pauline Lacy. . . Has three older siblings, Keota Maryuen, Marcus and Austin. . . Earned three varsity letters at Montwood High School for coach Steve Barrera. . . Named Honorable Mention All-America by Street & Smith's . . . Rated as the ninth-best point guard in the nation and 23rd-best player overall by All-Star Girls Report. . . Played in the Texas Girls Coaches Association All-Star game. . . Averaged a triple-double during her senior season with 25 points, 10 rebounds, 10 assists, four steals and four blocks per game. . . After concluding her stellar collegiate career at UTEP in March 2008, Lacy went on to play professionally in Europe. Most recently she played for Maccabi Ashdod in the top league in Israel.

### COLLEGE CAREER STATISTICS

YEAR	TEAM	G	GS	MIN	FGM	FGA	PCT	3P	3PA	PCT	FTM	FTA	PCT	OR	DR	REB	AS	PF	ST	TO	BLK	PTS
2003-04	TCU	32	23	868	80	177	.452	11	42	.262	53	96	.552	35	141	176	165	75	87	121	10	224
2004-05	TCU	32	30	1006	105	307	.342	35	105	.333	59	95	.621	45	142	187	184	82	90	121	9	304
2005-06	TCU	29	27	920	147	355	.414	25	84	.298	98	144	.681	48	168	216	112	66	50	100	21	417
2007-08	UTEP	31	31	1082	161	372	.433	39	127	.307	93	130	.715	20	108	128	171	60	88	99	3	454
<b>TOTALS</b>		<b>124</b>	<b>111</b>	<b>3876</b>	<b>493</b>	<b>1211</b>	<b>.407</b>	<b>110</b>	<b>358</b>	<b>.307</b>	<b>303</b>	<b>465</b>	<b>.652</b>	<b>148</b>	<b>559</b>	<b>707</b>	<b>632</b>	<b>283</b>	<b>315</b>	<b>441</b>	<b>43</b>	<b>1399</b>





# Amanda THOMPSON

#21 • FORWARD

**HEIGHT**  
6'1"

**WEIGHT**  
170

**BIRTH DATE**  
11/18/87

**COLLEGE**  
Oklahoma '10

**WNBA EXPERIENCE**  
Rookie

**DRAFTED BY**  
Tulsa  
19th Overall  
2010

### COLLEGE CAREER

The first-ever draft pick of the Tulsa Shock, Thompson compiled one of the most remarkable all-around careers by a women's basketball player at Oklahoma . . . She became the first player in Sooner history to record 250 assists, 100 blocks and 100 steals in a career and also totaled 1,202 points and 940 rebounds . . . As a senior, Thompson averaged 13.1 points and 10.5 rebounds and was named to the All-Big 12 Championship Team and NCAA Kansas City Region All-Tournament Team as she helped the Sooners advance to back-to-back Final Four appearances . . . An All-Big 12 First Team and Academic All-Big 12 Second Team member, Thompson served as team captain for three seasons . . . Thompson is the only Sooner in history under 6-foot-2 to have 30 or more blocks in a season -- a feat she has achieved three times . . . She ranks third all-time on OU's career blocks charts, behind only Courtney Paris (446) and LaNae Jones (243) . . . Thompson finished her career sixth on the school's all-time rebounding list with 940 . . . Named to the All-Big 12 freshman team after averaging 5.7 points, 5.2 rebounds and 1.6 assists in 2006-07.

### PERSONAL

Full name is Amanda Clara Thompson . . . Daughter of Wanda Thompson and James Brooks . . . Born in Chicago . . . Cousin to 13-year NBA veteran Bryon Russell . . . Communication major at Oklahomas . . . Four-year varsity starter under head coach Corry (Carter) Irvin at Whitney Young High School . . . Whitney Young went 103-19 record over her career, which included a state runner-up finish as a junior . . . Started every game of her career . . . Averaged 21 points, 12 rebounds and five assists as a senior . . . Competed at 2006 USA U20 World Championship Trials . . . One of only five high school athletes among 38 invited to the 2006 trials . . . 2006 McDonald's All-American and three-time Parade All-American (2004, 2005, 2006).

### COLLEGE CAREER STATISTICS

YEAR	TEAM	G	GS	MIN	FGM	FGA	PCT	3P	3PA	PCT	FTM	FTA	PCT	OR	DR	REB	AS	PF	ST	TO	BLK	PTS
2006-07	Oklahoma	33	10	524	78	200	.390	0	0	---	31	55	.564	63	110	173	53	71	19	68	21	187
2007-08	Oklahoma	31	31	818	121	300	.403	3	7	.429	30	36	.833	74	129	203	75	83	51	79	34	275
2008-09	Oklahoma	36	31	786	104	252	.413	7	30	.233	29	41	.707	70	94	164	67	68	44	66	31	244
2009-10	Oklahoma	38	38	1282	199	484	.411	24	79	.304	74	90	.822	141	259	400	97	116	67	103	36	496
<b>TOTALS</b>		<b>138</b>	<b>110</b>	<b>3410</b>	<b>502</b>	<b>1236</b>	<b>.406</b>	<b>34</b>	<b>116</b>	<b>.293</b>	<b>164</b>	<b>222</b>	<b>.739</b>	<b>348</b>	<b>592</b>	<b>940</b>	<b>292</b>	<b>338</b>	<b>181</b>	<b>316</b>	<b>122</b>	<b>1202</b>

# 2010 SHOCK ROSTER

## ALPHABETICAL

NO	POS	NAME	HT	WT	DOB	COLLEGE/COUNTRY	YRS
11	C	Chante Black	6-5	188	11/12/85	Duke	1
45	C/F	Kara Braxton	6-6	225	2/18/83	Georgia	5
0	G	Shanna Crossley	5-10	155	9/7/83	Tennessee	3
4	F	Amber Holt	6-0	170	6/7/85	Middle Tennessee State	2
22	G	Alexis Hornbuckle	5-11	155	10/16/85	Tennessee	2
20	G	Marion Jones	5-10	150	10/12/75	North Carolina	R
3	G	Natasha Lacy	5-10	165	7/8/85	Texas-El Paso	R
12	G	Ivory Latta	5-6	143	9/25/84	North Carolina	3
23	F/C	Plenette Pierson	6-2	178	8/31/81	Texas Tech	7
5	G	Scholanda Robinson	5-11	162	1/9/83	Louisiana State	4
24	C	Olayinka Sanni	6-2	205	8/21/86	West Virginia	2
32	F/C	Christi Thomas	6-4	198	8/14/82	Georgia	6
21	F	Amanda Thompson	6-1	170	11/18/87	Oklahoma	R
33	C/F	Iciss Tillis	6-5	165	12/6/81	Duke	3
1	G	Shavonte Zellous	5-10	155	8/28/86	Pittsburgh	1

## Head Coach

Nolan Richardson (College - Texas-El Paso)

## Assistant Coaches

Wayne Stehlik (College - Nebraska Wesleyan)

Tammy Bagby (College - Langston)

## NUMERICAL

NO	POS	NAME	HT	WT	DOB	COLLEGE/COUNTRY	YRS
0	G	Shanna Crossley	5-10	155	9/7/83	Tennessee	3
1	G	Shavonte Zellous	5-10	155	8/28/86	Pittsburgh	1
3	G	Natasha Lacy	5-10	165	7/8/85	Texas-El Paso	R
4	F	Amber Holt	6-0	170	6/7/85	Middle Tennessee State	2
5	G	Scholanda Robinson	5-11	162	1/9/83	Louisiana State	4
11	C	Chante Black	6-5	188	11/12/85	Duke	1
12	G	Ivory Latta	5-6	143	9/25/84	North Carolina	3
20	G	Marion Jones	5-10	150	10/12/75	North Carolina	R
21	F	Amanda Thompson	6-1	170	11/18/87	Oklahoma	R
22	G	Alexis Hornbuckle	5-11	155	10/16/85	Tennessee	2
23	F-C	Plenette Pierson	6-2	178	8/31/81	Texas Tech	7
24	C	Olayinka Sanni	6-2	205	8/21/86	West Virginia	2
32	F-C	Christi Thomas	6-4	198	8/14/82	Georgia	6
33	C-F	Iciss Tillis	6-5	165	12/6/81	Duke	3
45	C-F	Kara Braxton	6-6	225	2/18/83	Georgia	5





# HOW THEY WERE ASSEMBLED

## WNBA DRAFT


PLAYER	DATE	BACKGROUND
<b>Kara Braxton</b>	April 16, 2005	With the seventh pick in the 2005 WNBA Draft, a 6-6 center from Georgia fell to the Shock. Braxton missed her senior season with the Lady Bulldogs due to pregnancy – she gave birth to a son in January of '05. She was named to the WNBA's All-Rookie Team in 2005.
<b>Alexis Hornbuckle</b>	April 9, 2008	The Shock acquired the fourth pick in the 2008 WNBA Draft in exchange for forward Swin Cash, which they used to select Tennessee guard Alexis Hornbuckle, who was fresh off of winning her second consecutive NCAA National Championship with the Lady Vols.
<b>Scholanda Robinson</b>	Dec. 14, 2009	Picked seventh overall during the Sacramento Monarch's 2009 Dispersal Draft.
<b>Olayinka Sanni</b>	April 9, 2008	The Shock selected Olayinka Sanni with their 18th Pick in the 2008 WNBA Draft which they acquired from Atlanta along with LaToya Thomas in exchange for Ivory Latta.
<b>Amanda Thompson</b>	April 7, 2010	Drafted in the second round (19th overall) in the 2010 WNBA Draft.
<b>Shavonte Zellous</b>	April 24, 2009	This combo guard from The University of Pittsburgh was drafted with the Shock's first draft pick in the 2009 draft.

## FREE AGENT ACQUISITIONS

PLAYER	DATE	BACKGROUND
<b>Marion Jones</b>	March 10, 2010	Signed as a free agent.
<b>Natasha Lacy</b>	April 22, 2010	Signed as a free agent.
<b>Ivory Latta</b>	April 22, 2010	Signed as a free agent.
<b>Christi Thomas</b>	April 28, 2010	Signed as a free agent.
<b>Iceiss Tillis</b>	April 22, 2010	Signed as a free agent.

## TRADES

PLAYER	DATE	BACKGROUND
<b>Chante Black</b>	April 7, 2010	Acquired in a 2010 Draft day deal where the Shock sent the seventh overall pick in 2010 and a second round pick in 2011 to the Connecticut Sun.
<b>Shanna Crossley</b>	April 14, 2010	Acquired from the San Antonio Silver Stars in exchange for Crystal Kelly.
<b>Amber Holt</b>	April 7, 2010	Acquired in a 2010 Draft day deal where the Shock sent the seventh overall pick in 2010 and a second round pick in 2011 to the Connecticut Sun.
<b>Plenette Pierson</b>	June 29, 2005	The Shock sent its second round pick in the 2006 WNBA Draft and Andrea Stinson to the Mercury in exchange



**2009 SEASON REVIEW**



# 2009 SHOCK FINAL STATS

## 2009 REGULAR SEASON (18-16)

PLAYER	G	GS	MIN	FGM	FGA	PCT	3P	3PA	PCT	FTM	FTA	PCT	OR	DR	REB	AST	PF	DQ	ST	TO	BLK	PTS	AVG
Nolan	33	33	1113	214	525	.408	40	123	.325	91	116	.784	36	105	141	116	91	1	44	73	10	559	16.9
Smith	27	27	894	128	294	.435	57	132	.432	56	61	.918	13	50	63	76	69	2	21	62	2	369	13.7
Zellous	34	4	802	118	297	.397	15	49	.306	155	181	.856	25	81	106	62	111	3	27	77	17	406	11.9
McWilliams	34	34	1032	139	283	.491	3	15	.200	51	68	.750	65	160	225	98	86	0	33	66	16	332	9.8
Braxton	28	2	504	106	201	.527	0	0	---	40	62	.645	66	101	167	41	79	0	19	51	18	252	9.0
Ford	29	29	755	97	227	.427	0	3	.000	55	100	.550	71	144	215	25	105	1	28	49	13	249	8.6
Baker	1	0	11	2	3	.667	0	0	---	3	3	1.000	1	0	1	1	0	1	0	1	0	7	7.0
Hornbuckle	32	21	850	81	213	.380	25	64	.391	26	48	.542	46	112	158	86	93	2	42	69	9	213	6.7
Teasley (TOT)	21	17	456	27	69	.391	17	47	.362	10	12	.833	3	28	31	59	44	0	15	28	5	81	3.9
Teasley (DET)	11	7	222	15	39	.385	10	30	.333	2	2	1.000	1	13	14	16	0	6	16	4	42	3.8	
Sanni	31	1	298	47	98	.480	0	0	---	25	36	.694	27	30	57	16	56	0	11	30	5	119	3.8
Kelly (TOT)	34	4	367	33	79	.418	0	1	.000	63	75	.840	26	27	53	12	56	0	11	33	3	129	3.8
Kelly (DET)	11	0	84	8	22	.364	0	0	---	15	18	.833	6	8	14	4	16	0	4	11	1	31	2.8
Haynie	20	2	161	17	40	.425	3	13	.231	7	9	.778	5	20	25	11	14	0	14	10	0	44	2.2
Davis-Gain	1	0	4	1	5	.200	0	3	.000	0	1	.000	2	0	2	0	0	0	0	0	0	2	2.0
DeForge	7	7	113	5	18	.278	0	4	.000	0	0	---	6	14	20	10	7	0	4	7	0	10	1.4
Farris	13	3	110	2	9	.222	0	0	---	13	16	.813	3	15	18	5	17	0	5	9	0	17	1.3
Miller	1	0	8	0	1	.000	0	0	---	0	0	---	0	0	0	0	1	0	1	0	0	0	0.0
Pierson	1	0	5	0	2	.000	0	0	---	0	0	---	0	0	0	0	2	0	1	0	1	0	0.0
Schumacher	1	0	10	0	0	---	0	0	---	0	0	---	0	0	0	0	2	0	0	0	1	0	0.0
<b>SHOCK</b>	<b>34</b>	<b>-</b>	<b>6975</b>	<b>980</b>	<b>2277</b>	<b>.430</b>	<b>153</b>	<b>436</b>	<b>.351</b>	<b>539</b>	<b>721</b>	<b>.748</b>	<b>373</b>	<b>853</b>	<b>1226</b>	<b>575</b>	<b>766</b>	<b>9</b>	<b>261</b>	<b>546</b>	<b>97</b>	<b>2652</b>	<b>78.0</b>
<b>OPPONENTS</b>	<b>34</b>	<b>-</b>	<b>6975</b>	<b>902</b>	<b>2201</b>	<b>.410</b>	<b>208</b>	<b>611</b>	<b>.340</b>	<b>632</b>	<b>813</b>	<b>.777</b>	<b>320</b>	<b>781</b>	<b>1101</b>	<b>524</b>	<b>716</b>	<b>7</b>	<b>279</b>	<b>531</b>	<b>110</b>	<b>2644</b>	<b>77.8</b>

### SINGLE-GAME HIGHS

PLAYER	MIN	REB	AST	ST	TO	BL	PTS
Nolan	45	14	9	4	5	2	34
Smith	40	7	5	2	6	1	31
Zellous	37	7	5	3	5	2	25
McWilliams	42	13	6	3	6	2	21
Braxton	31	13	4	3	5	4	25
Ford	35	12	4	3	4	2	22
Baker	11	1	1	1	1	0	7
Hornbuckle	40	12	7	3	5	2	14
Teasley (TOT)	41	6	11	3	4	2	12
Teasley (DET)	36	3	5	3	4	2	8
Sanni	28	8	3	2	4	2	13
Kelly (TOT)	22	8	2	2	4	1	12
Kelly (DET)	18	8	2	1	4	1	9
Haynie	22	4	3	4	2	0	8
Davis-Gain	4	2	0	0	0	0	2
DeForge	38	8	2	2	2	0	6
Farris	24	5	2	2	3	0	4
Miller	8	0	0	1	0	0	0
Pierson	5	0	0	1	0	1	0
Schumacher	10	0	0	0	1	0	0
<b>SHOCK</b>	<b>225</b>	<b>49</b>	<b>25</b>	<b>13</b>	<b>24</b>	<b>6</b>	<b>101</b>
<b>OPPONENTS</b>	<b>225</b>	<b>50</b>	<b>23</b>	<b>14</b>	<b>23</b>	<b>7</b>	<b>100</b>

### AVERAGE GAME CAREER HIGHS

### (C=SET, T=TIED THIS SEASON)

PTS	MIN	REB	AST	ST	TO	BLK	PTS	FG	FGA	FT	FTA	REB	AST	PTS	
33.7	4.3	3.5	1.33	2.2	0.30	0.07	16.9	16	30C	13	16	14C	11	44	
33.1	2.3	2.8	0.78	2.3	0.07	0.07	13.7	13	23	18	19	11	10	46	
23.6	3.1	1.8	0.79	2.3	0.50	0.50	11.9	8C	20C	17C	19C	7C	5C	25C	
30.4	6.6	2.9	0.97	1.9	4.7	0.47	9.8	12	23	11	14	17	7	31	
18.0	6.0	1.5	0.68	1.8	0.64	0.64	9.0	12C	18	8	11	13C	4T	26	
26.0	7.4	0.9	0.97	1.7	0.45	0.45	8.6	10T	19	12	14	22	5	24	
11.0	1.0	1.0	1.00	1.0	0.00	0.00	7.0	7	15	7	8	7	8	18	
26.6	4.9	2.7	1.31	2.2	0.28	0.28	6.7	6C	12	6	10	15	7C	14C	
1.5	2.8	0.71	1.3	0.24	0.24	0.24	3.9	8	20	10	10	11	13	26	
2.2	0.55	1.5	0.36	0.36	0.36	0.36	3.8								
1.8	0.5	0.35	1.0	0.16	0.16	0.16	3.8	8	13	5C	7C	8C	3C	16	
1.6	0.4	0.32	1.0	0.09	0.09	0.09	3.8	5	9	12	14	8C	3	18	
1.3	0.6	0.70	0.5	0.00	0.00	0.00	2.2	5	11	7	7	7	11	14	
2.0	0.0	0.00	0.00	0.00	0.00	0.00	2.0	1C	5C	0C	1C	2C	0C	2C	
1.4	1.1	0.57	1.0	0.00	0.00	0.00	1.4	11	25	8	10	9	9	31	
1.4	0.4	0.38	0.7	0.00	0.00	0.00	1.3	8	13	8	10	12	5	20	
0.0	0.0	1.00	0.00	0.00	0.00	0.00	0.0	0C	1C	0C	0C	0C	0C	0C	
0.0	0.0	1.00	0.00	0.00	0.00	0.00	0.0	11	20	13	19	14	5	26	
0.0	0.0	1.00	0.00	0.00	0.00	0.00	0.0	8	18	11	12	12	3	22	
<b>78.0</b>	<b>42C</b>	<b>94</b>	<b>40</b>	<b>54</b>	<b>55</b>	<b>28</b>	<b>111</b>	<b>77.8</b>	<b>40</b>	<b>87</b>	<b>35</b>	<b>47</b>	<b>54</b>	<b>31</b>	<b>108</b>

## 2009 PLAYOFFS (3-2)

PLAYER	G	GS	MIN	FGM	FGA	PCT	3P	3PA	PCT	FTM	FTA	PCT	OR	DR	REB	AST	PF	DQ	ST	TO	BLK	PTS	AVG
Nolan	5	5	190	39	98	.398	9	28	.321	21	23	.913	5	3	8	16	18	0	9	18	2	108	21.6
Zellous	5	0	145	24	68	.353	7	17	.412	23	27	.852	8	17	25	14	15	0	6	7	3	78	15.6
Hornbuckle	5	5	177	22	45	.489	3	9	.333	6	6	1.000	8	22	30	20	19	1	9	16	3	53	10.6
Braxton	5	0	96	20	37	.541	0	0	---	8	14	.571	12	22	34	7	10	0	4	12	7	48	9.6
Ford	5	5	148	13	29	.448	0	0	---	13	16	.813	17	33	50	6	23	0	7	18	1	39	7.8
McWilliams	5	5	134	18	28	.643	1	1	1.000	1	2	.500	6	16	22	9	18	0	5	13	2	38	7.6
Teasley	5	5	83	8	18	.444	4	10	.400	4	6	.667	0	1	1	9	16	0	1	9	1	24	4.8
Sanni	3	0	13	5	8	.625	0	0	---	0	0	---	1	2	3	0	3	0	0	3	10	3.3	
Kelly	3	0	15	0	0	---	0	0	---	4	4	1.000	0	2	2	2	2	0	0	0	0	4	1.3
<b>TEAM</b>	<b>5</b>	<b>-</b>	<b>1000</b>	<b>149</b>	<b>331</b>	<b>.450</b>	<b>24</b>	<b>65</b>	<b>.369</b>	<b>80</b>	<b>98</b>	<b>.816</b>	<b>57</b>	<b>118</b>	<b>175</b>	<b>83</b>	<b>124</b>	<b>1</b>	<b>41</b>	<b>95</b>	<b>22</b>	<b>402</b>	<b>80.4</b>
<b>OPPONENTS</b>	<b>5</b>	<b>-</b>	<b>1000</b>	<b>127</b>	<b>310</b>	<b>.410</b>	<b>27</b>	<b>77</b>	<b>.351</b>	<b>94</b>	<b>130</b>	<b>.723</b>	<b>44</b>	<b>105</b>	<b>149</b>	<b>78</b>	<b>99</b>	<b>0</b>	<b>49</b>	<b>95</b>	<b>15</b>	<b>375</b>	<b>75.0</b>

### SINGLE-GAME HIGHS

### AVERAGE GAME CAREER HIGHS

### (C=SET, T=TIED THIS SEASON)

PLAYER	MIN	REB	AST	ST	TO	BL	PTS
Nolan	42	2	5	3	5	1	25
Zellous	32	9	5	3	3	1	23
Hornbuckle	37	8	5	3	6	2	15
Braxton	21	9	5	2	6	3	16
Ford	37	13	4	2	4	1	12
McWilliams	30	6	4	3	5	1	10
Teasley	22	1	4	1	3	1	9
Sanni	8	3	0	0	0	1	10
Kelly	7	1	1	0	0	0	2
<b>TEAM</b>	<b>200</b>	<b>41</b>	<b>25</b>	<b>10</b>	<b>24</b>	<b>8</b>	<b>94</b>
<b>OPPONENTS</b>	<b>200</b>	<b>34</b>	<b>17</b>	<b>18</b>	<b>23</b>	<b>5</b>	<b>89</b>



# 2009 PLAYOFFS ROUND-BY-ROUND

## 2009 FIRST ROUND VS. ATLANTA (2-0)

PLAYER	G	GS	MIN	FGM	FGA	PCT	3P	3PA	PCT	FTM	FTA	PCT	OR	DR	REB	AST	PF	DQ	ST	TO	BLK	PTS	AVG
Nolan	2	2	74	17	43	.395	3	9	.333	10	12	.833	1	2	3	8	8	0	3	7	0	47	23.5
Zellous	2	0	54	11	25	.440	3	6	.500	8	9	.889	2	8	10	6	8	0	4	2	1	33	16.5
Hornbuckle	2	2	73	13	21	.619	2	6	.333	2	2	1.000	3	10	13	9	8	0	1	4	0	30	15.0
Braxton	2	0	40	10	18	.556	0	0	---	0	2	.000	4	11	15	6	5	0	3	5	4	20	10.0
Sanni	1	0	8	5	6	.833	0	0	---	0	0	---	1	2	3	0	1	0	0	0	1	10	10.0
Ford	2	2	55	5	9	.556	0	0	---	7	8	.875	6	11	17	5	10	0	3	6	0	17	8.5
McWilliams	2	2	50	8	14	.571	1	1	1.000	0	0	---	0	5	5	3	8	0	3	4	0	17	8.5
Teasley	2	2	38	3	8	.375	1	4	.250	3	4	.750	0	0	8	6	0	0	5	0	0	10	5.0
Kelly	2	0	7	0	0	---	0	0	---	4	4	1.000	0	1	1	1	2	0	0	0	0	4	2.0
<b>SHOCK</b>	<b>2</b>	<b>-</b>	<b>400</b>	<b>72</b>	<b>144</b>	<b>.500</b>	<b>10</b>	<b>26</b>	<b>.385</b>	<b>34</b>	<b>41</b>	<b>.829</b>	<b>17</b>	<b>50</b>	<b>67</b>	<b>46</b>	<b>56</b>	<b>0</b>	<b>17</b>	<b>34</b>	<b>6</b>	<b>188</b>	<b>94.0</b>
<b>DREAM</b>	<b>2</b>	<b>-</b>	<b>400</b>	<b>58</b>	<b>135</b>	<b>.430</b>	<b>12</b>	<b>29</b>	<b>.414</b>	<b>40</b>	<b>60</b>	<b>.667</b>	<b>21</b>	<b>40</b>	<b>61</b>	<b>33</b>	<b>45</b>	<b>0</b>	<b>15</b>	<b>42</b>	<b>4</b>	<b>168</b>	<b>84.0</b>

### SINGLE-GAME HIGHS

PLAYER	MIN	REB	AST	ST	TO	BLK	PTS	MIN	REB	AST	ST	TO	BLK	PTS	FG	FGA	FT	FTA	REB	AST	PTS
Nolan	38	2	5	2	4	0	25	37.0	1.5	4.0	1.50	3.5	0.00	23.5	12	26	8	9	11	7	30
Zellous	30	6	4	3	2	1	21	27.0	5.0	3.0	2.00	1.0	0.50	16.5	6T	20	10	11	9	5	23
Hornbuckle	37	8	5	1	2	0	15	36.5	6.5	4.5	0.50	2.0	0.00	15.0	7T	11C	4	4	9	5T	15T
Braxton	21	8	5	2	5	3	16	20.0	7.5	3.0	1.50	2.5	2.00	10.0	8T	14	5	6	12	5C	19
Sanni	8	3	0	0	0	1	10	8.0	3.0	0.0	0.00	0.0	1.00	10.0	5C	6C	1	2	5	2	10C
Ford	31	10	4	2	4	0	9	27.5	8.5	2.5	1.50	3.0	0.00	8.5	10	15	7	11	23	4C	25
McWilliams	29	4	2	3	2	0	10	25.0	2.5	1.5	1.50	2.0	0.00	8.5	11	18	9	11	16	6	24
Teasley	22	0	4	0	3	0	9	19.0	0.0	4.0	0.00	2.5	0.00	5.0	6	14	6	6	8	11	16
Kelly	5	1	1	0	0	0	2	3.5	0.5	0.5	0.00	0.0	0.00	2.0	7	9	5	5	5	2	19
<b>SHOCK</b>	<b>200</b>	<b>38</b>	<b>25</b>	<b>10</b>	<b>23</b>	<b>5</b>	<b>94</b>	<b>200.0</b>	<b>33.5</b>	<b>23.0</b>	<b>8.50</b>	<b>17.0</b>	<b>3.00</b>	<b>94.0</b>	<b>37C</b>	<b>82</b>	<b>35</b>	<b>42</b>	<b>50</b>	<b>25C</b>	<b>108</b>
<b>OPPONENTS</b>	<b>200</b>	<b>34</b>	<b>17</b>	<b>8</b>	<b>23</b>	<b>2</b>	<b>89</b>	<b>200.0</b>	<b>30.5</b>	<b>16.5</b>	<b>7.50</b>	<b>21.0</b>	<b>2.00</b>	<b>84.0</b>	<b>35</b>	<b>84</b>	<b>34</b>	<b>38</b>	<b>47</b>	<b>24</b>	<b>108</b>

### (C=SET, T=TIED THIS SEASON)

## 2009 CONFERENCE FINALS VS. INDIANA (1-2)

PLAYER	G	GS	MIN	FGM	FGA	PCT	3P	3PA	PCT	FTM	FTA	PCT	OR	DR	REB	AST	PF	DQ	ST	TO	BLK	PTS	AVG
Nolan	3	3	116	22	55	.400	6	19	.316	11	11	1.000	4	1	5	8	8	0	6	11	2	61	20.3
Zellous	3	0	91	13	43	.302	4	11	.364	15	18	.833	6	9	15	8	7	0	2	5	2	45	15.0
Braxton	3	0	57	10	19	.526	0	0	---	8	12	.667	8	11	19	1	5	0	1	7	3	28	9.3
Hornbuckle	3	3	104	9	24	.375	1	3	.333	4	4	1.000	5	12	17	11	11	1	8	12	3	23	7.7
Ford	3	3	93	8	20	.400	0	0	---	6	8	.750	11	22	33	1	13	0	4	12	1	22	7.3
McWilliams	3	3	83	10	14	.714	0	0	---	1	2	.500	6	11	17	6	10	0	2	9	2	21	7.0
Teasley	3	3	45	5	10	.500	3	6	.500	1	2	.500	0	1	1	1	10	0	1	4	1	14	4.7
Kelly	1	0	7	0	0	---	0	0	---	0	0	---	0	1	1	1	0	0	0	0	0	0	0.0
Sanni	2	0	4	0	2	.000	0	0	---	0	0	---	0	0	0	2	0	0	0	0	2	0	0.0
<b>SHOCK</b>	<b>3</b>	<b>-</b>	<b>600</b>	<b>77</b>	<b>187</b>	<b>.412</b>	<b>14</b>	<b>39</b>	<b>.359</b>	<b>46</b>	<b>57</b>	<b>.807</b>	<b>40</b>	<b>68</b>	<b>108</b>	<b>37</b>	<b>68</b>	<b>1</b>	<b>24</b>	<b>61</b>	<b>16</b>	<b>214</b>	<b>71.3</b>
<b>FEVER</b>	<b>3</b>	<b>-</b>	<b>600</b>	<b>69</b>	<b>175</b>	<b>.394</b>	<b>15</b>	<b>48</b>	<b>.313</b>	<b>54</b>	<b>70</b>	<b>.771</b>	<b>23</b>	<b>65</b>	<b>88</b>	<b>45</b>	<b>54</b>	<b>0</b>	<b>34</b>	<b>53</b>	<b>11</b>	<b>207</b>	<b>69.0</b>

### SINGLE-GAME HIGHS

PLAYER	MIN	REB	AST	ST	TO	BLK	PTS	MIN	REB	AST	ST	TO	BLK	PTS	FG	FGA	FT	FTA	REB	AST	PTS
Nolan	40	2	4	3	5	1	23	38.7	1.7	2.7	2.00	3.7	0.67	20.3	12	26	8	9	11	7	30
Zellous	32	9	5	1	3	1	23	30.3	5.0	2.7	0.67	1.7	0.67	15.0	6T	20C	10C	11C	9C	5C	23C
Braxton	20	9	1	1	6	1	10	19.0	6.3	0.3	0.33	2.3	1.00	9.3	8	14	5C	6T	12	5	19
Hornbuckle	37	6	4	3	6	2	15	34.7	5.7	3.7	2.67	4.0	1.00	7.7	7T	11	4T	4T	9	5	15T
Ford	37	13	1	2	4	1	12	31.0	11.0	0.3	1.33	4.0	0.33	7.3	10	15	7	11	23	4	25
McWilliams	30	6	4	1	5	1	9	27.7	5.7	2.0	0.67	3.0	0.67	7.0	11	18	9	11	16	6	24
Teasley	21	1	1	1	3	1	7	15.0	0.3	0.3	0.33	1.3	0.33	4.7	6	14	6	6	8	11	16
Kelly	7	1	1	0	0	0	0	7.0	1.0	1.0	0.00	0.0	0.00	0.0	7	9	5	5	5	2	19
Sanni	3	0	0	0	0	1	0	2.0	0.0	0.0	0.00	0.0	1.00	0.0	5	6	1	2	5	2	10
<b>SHOCK</b>	<b>200</b>	<b>41</b>	<b>13</b>	<b>9</b>	<b>24</b>	<b>8</b>	<b>75</b>	<b>200.0</b>	<b>36.0</b>	<b>12.3</b>	<b>8.00</b>	<b>20.3</b>	<b>5.33</b>	<b>71.3</b>	<b>37</b>	<b>82</b>	<b>35</b>	<b>42</b>	<b>50</b>	<b>25</b>	<b>108</b>
<b>OPPONENTS</b>	<b>200</b>	<b>32</b>	<b>17</b>	<b>18</b>	<b>21</b>	<b>5</b>	<b>79</b>	<b>200.0</b>	<b>29.3</b>	<b>15.0</b>	<b>11.33</b>	<b>17.7</b>	<b>3.67</b>	<b>69.0</b>	<b>35</b>	<b>84</b>	<b>34</b>	<b>38</b>	<b>47</b>	<b>24</b>	<b>108</b>

### (C=SET, T=TIED THIS SEASON)





# 2009 SHOCK GAME-BY-GAME RESULTS

## 2009 REGULAR SEASON (18-16)

Date	Opponent	W/L	Team/Opp	Home	Road	Total	High Scoring	High Rebounds	High Assists	Opponent Scoring	Attendance
Jun 6	Los Angeles	L	58-78	0-0	0-1	0-1	Nolan-15	Sanni-8	McWilliams-4	Thompson-18	13,154
Jun 8	LOS ANGELES	W	81-52	1-0	0-1	1-1	Nolan-27	McWilliams-7 Hornbuckle-7	Haynie-3 Hornbuckle-3 Smith-3	Thompson-14	13,915
Jun 10	WASHINGTON	L	69-75	1-1	0-1	1-2	McWilliams-14 Smith-14	Zellous-7 Sanni-7	Nolan-6	Beard-15	7,329
Jun 19	INDIANA	L	54-66	1-2	0-1	1-3	Nolan-13 McWilliams-10	Hornbuckle-10 Nolan-2 Smith-2	Hornbuckle-2	Catchings-15	7,725
Jun 21	Indiana	L	70-82	1-2	0-2	1-4	Nolan-16	Nolan-8	Nolan-6	Douglas-23	7,610
Jun 26	Atlanta	L	86-96	1-2	0-3	1-5	Zellous-25	McWilliams-9	Nolan-2	Holdsclaw-28	5,935
Jun 28	SACRAMENTO	W	86-72	2-2	0-3	2-5	Zellous-18	Ford-8	McWilliams-3 Smith-3	Brunson-16	7,277
Jul 2	New York	L	64-80	2-2	0-4	2-6	Ford-13	Hornbuckle-10 Ford-10	Smith-5	Christon-25	8,018
Jul 5	CONNECTICUT	L	92-95*	2-3	0-4	2-7	Smith-28	Hornbuckle-12	McWilliams-5	Gruda-23	6,981
Jul 11	Connecticut	W	79-77*	2-3	1-4	3-7	Smith-25	Braxton-13	Smith-3	Jones-23	6,342
Jul 15	Seattle	W	66-63	2-3	2-4	4-7	Smith-19	Ford-8	Nolan-7	Little-12	6,821
Jul 18	Phoenix	L	90-97*	2-3	2-5	4-8	Smith-21	McWilliams-12	Smith-5	Pondexter-26	8,288
Jul 19	Sacramento	W	69-65	2-3	3-5	5-8	McWilliams-21	McWilliams-12	Tied with-3	Powell-12	7,538
Jul 22	ATLANTA	L	95-98*	2-4	3-5	5-9	Braxton-25	Braxton-12	Nolan-9	Latta-22	14,439
Jul 31	MINNESOTA	W	91-83	3-4	3-5	6-9	Nolan-22	Ford-9	Nolan-6	Houston-14	9,314
Aug 2	CONNECTICUT	L	65-83	3-5	3-5	6-10	Nolan-20	Ford-9	McWilliams-6	McCants-14	7,814
Aug 4	NEW YORK	W	76-64	4-5	3-5	7-10	Nolan-26	Nolan-14	Nolan-4 McWilliams-4 Smith-4	Christon-14	7,014
Aug 7	Washington	L	66-70	4-5	3-6	7-11	Braxton-14	McWilliams-7	Nolan-6	Beard-15	10,637
Aug 9	CHICAGO	W	64-58	5-5	3-6	8-11	Zellous-19	McWilliams-12	Smith-4	Dupree-16	6,893
Aug 11	Washington	W	81-77	5-5	4-6	9-11	Nolan-23	McWilliams-13	McWilliams-4	Beard-17	10,398
Aug 13	Atlanta	L	75-80	5-5	4-7	9-12	Nolan-20	McWilliams-10	Zellous-4	Castro Marques-16	5,641
Aug 15	Indiana	L	59-82	5-5	4-8	9-13	Zellous-16	Braxton-10	McWilliams-5 McWilliams-3 Zellous-3	Douglas-19	9,963
Aug 18	SEATTLE	L	75-79	5-6	4-8	9-14	Nolan-29	McWilliams-8	Smith-5	Jackson-36	7,392
Aug 22	Chicago	W	76-67	5-6	5-8	10-14	Smith-17	Ford-9	Tied with-4	Dupree-20	5,167
Aug 23	SAN ANTONIO	W	99-84	6-6	5-8	11-14	Smith-31	McWilliams-7	Hornbuckle-7 Nolan-7	Young-19	7,130
Aug 25	Connecticut	W	90-70	6-6	6-8	12-14	Smith-19	Kelly-8	Zellous-5	Gruda-19	6,811
Aug 27	ATLANTA	W	87-83	7-6	6-8	13-14	Nolan-29	Ford-12	Hornbuckle-5	Castro Marques-19	5,695
Aug 29	San Antonio	L	88-100*	7-6	6-9	13-15	Nolan-34	Braxton-7	Zellous-5	Hammon-32	7,735
Sep 1	PHOENIX	W	101-99	8-6	6-9	14-15	Ford-22	Ford-11	Teasley-5	Pondexter-25	5,239
Sep 4	INDIANA	W	70-63*	9-6	6-9	15-15	Nolan-22	Ford-12	Nolan-4	Catchings-14	7,230
Sep 6	CHICAGO	W	84-75	10-6	6-9	16-15	Nolan-19	Nolan-8	Braxton-4 Hornbuckle-4	Dupree-18 Ely-18	6,619
Sep 9	Minnesota	L	72-75	10-6	6-10	16-16	Ford-16	Ford-12	Ford-4 Zellous-4 Teasley-4	McCants-12 Montgomery-12 Montana-12	7,423
Sep 10	NEW YORK	W	94-87*	11-6	6-10	17-16	Nolan-34	Braxton-8 McWilliams-8	Hornbuckle-5 Zellous-5	Carson-28	8,178
Sep 12	Chicago	W	80-69	11-6	7-10	18-16	Zellous-20	McWilliams-10	Nolan-4 Zellous-4	Dupree-27	5,334

## 2009 PLAYOFFS (3-2)

Date	Opponent	W/L	Team/Opp	Home	Road	Total	High Scoring	High Rebounds	High Assists	Opponent Scoring	Attendance
Sep 16	ATLANTA	W	94-89	1-0	0-0	1-0	Nolan-25	Ford-10	Hornbuckle-5	Castro Marques-25	6,122
Sep 18	@Atlanta	W	94-79	1-0	1-0	2-0	Nolan-22	Braxton-8 Hornbuckle-8	Nolan-5	Latta-21	4,780
Sep 23	INDIANA	W	72-56	2-0	1-0	3-0	Zellous-23	Ford-9 Braxton-9	Zellous-5	Douglas-16	7,214
Sep 25	@Indiana	L	75-79	2-0	1-1	3-1	Nolan-23	Ford-13	Hornbuckle-3 Nolan-3 Zellous-3	Catchings-22	9,210
Sep 26	@Indiana	L	67-72	2-0	1-2	3-2	Nolan-16	Ford-11	McWilliams-4 Hornbuckle-4 Nolan-4	Sutton-Brown-17	18,165

\* Overtime

# 2009 HIGHS & LOWS

## SHOCK INDIVIDUAL HIGHS

CATEGORY	TOTAL	DATE/OPPONENT
Most Points	34	Deanna Nolan, Twice, Most Recently: vs. New York, 9/10/09
Most Field Goals Made	12	Deanna Nolan, Twice, Most Recently: at San Antonio, 8/29/09
		Katie Smith, vs Connecticut, 7/5/09
		Kara Braxton, vs. Atlanta, 7/22/09
Most Free Throws Made	17	Shavonte Zellous, at Atlanta, 6/26/09
Most Rebounds	14	Deanna Nolan, vs. New York, 8/4/09
Most Offensive Rebounds	8	Kara Braxton, vs. Chicago 8/9/09
Most Defensive Rebounds	12	Kara Braxton, at Connecticut, 7/11/09
Most Assists	9	Deanna Nolan, vs. Atlanta, 7/22/09
Most Steals	4	Deanna Nolan, Twice, Most Recently: vs. Indiana, 9/4/09
		Kristin Haynie, Twice, Most Recently: vs. Sacramento, 6/28/09
Most Turnovers	6	Taj McWilliams, at Atlanta, 8/13/09
Most Blocks	4	Kara Braxton, vs. New York, 8/4/09
Most Minutes	45	Deanna Nolan, vs. Indiana, 9/4/09

## SHOCK TEAM HIGHS

CATEGORY	TOTAL	DATE/OPPONENT
Most Points	101	vs. Phoenix, 9/1/09
Most Field Goals Made	42	vs. Phoenix, 9/1/09
Most Free Throws Made	33	at Atlanta, 6/26/09
Most Rebounds	49	Twice, Most Recently: at Phoenix, 7/18/09
Most Offensive Rebounds	21	vs. Chicago, 9/9/09
Most Defensive Rebounds	47	at Connecticut, 7/11/09
Most Assists	25	Twice, Most Recently: vs. New York, 9/10/09
Most Steals	13	vs. Sacramento, 6/28/09
Most Turnovers	24	at Indiana, 8/15/09
Most Blocks	6	Three times, Most Recently: at Chicago, 8/22/09

## SHOCK TEAM LOWS

CATEGORY	TOTAL	DATE/OPPONENT
Fewest Points	54	vs. Indiana, 6/19/09
Fewest Field Goals Made	18	vs. Indiana, 6/19/09
Fewest Free Throws Made	5	at Indiana, 6/21/09
Fewest Rebounds	26	vs. Seattle, 8/18/09
Fewest Offensive Rebounds	4	vs. Seattle, 8/18/09
Fewest Defensive Rebounds	15	at Sacramento, 7/19/09
Fewest Assists	9	at Atlanta, 6/26/09
Fewest Steals	1	vs. Connecticut, 8/2/09
Fewest Turnovers	8	Twice, Most Recently: vs. Minnesota, 7/31/09
Fewest Blocks	0	4 times, Most Recently: at Atlanta, 8/13/09

## OPPONENT TEAM HIGHS

CATEGORY	TOTAL	DATE/OPPONENT
Most Points	100	at San Antonio, 8/29/09
Most Field Goals Made	37	at Atlanta, 6/26/09
Most Free Throws Made	34	vs. Atlanta, 7/22/09
Most Rebounds	50	vs. Indiana, 9/4/09
Most Offensive Rebounds	19	vs. Indiana, 9/4/09
Most Defensive Rebounds	31	Twice, Most Recently: vs. Indiana, 9/4/09
Most Assists	23	Twice, Most Recently: at San Antonio, 8/29/09
Most Steals	14	Three times, Most Recently: vs. New York, 9/10/09
Most Turnovers	23	vs. Atlanta, 8/27/09
Most Blocks	7	Three times, Most Recently: vs. Chicago, 8/9/09

## OPPONENT TEAM LOWS

CATEGORY	TOTAL	DATE/OPPONENT
Fewest Points	52	vs. Los Angeles, 6/8/09
Fewest Field Goals Made	17	Three times, Most Recently: vs. Chicago, 8/9/09
Fewest Free Throws Made	7	at Los Angeles, 6/6/09
Fewest Rebounds	22	Three times, Most Recently: vs. New York, 9/10/09
Fewest Offensive Rebounds	4	at Sacramento, 7/19/09
Fewest Defensive Rebounds	13	Twice, Most Recently: at Seattle, 7/15/09
Fewest Assists	7	vs. New York, 8/4/09
Fewest Steals	2	vs. Minnesota, 7/31/09
Fewest Turnovers	5	vs. Connecticut, 8/2/09
Fewest Blocks	0	vs. San Antonio, 8/23/09





# MISCELLANEOUS STATS

	RECORD	HOME	ROAD	OT
<b>Overall</b>	<b>18-16</b>	<b>11-6</b>	<b>7-10</b>	<b>3-4</b>
EASTERN	11-11	6-5	5-6	3-2
WESTERN	7-5	5-1	2-4	0-2

## TEAM WINNING & LOSING STREAKS

	OVERALL	HOME	ROAD
	Win - 2	Win - 6	Win - 1
Long:	Win - 4	Win - 6	Win - 2
	Loss - 4	Loss - 2	Loss - 4
Last:	Win -09/12 @ CHI 80-69 Loss-09/09 @ MIN 72-75	Win -09/10 vsNY 94-87 Loss-08/18 vsSEA 75-79	Win -09/12 @ CHI 80-69 Loss-09/09 @ MIN 72-75

## MONTHLY

	W	L
<b>MAY</b>	0	0
<b>JUNE</b>	2	5
<b>JULY</b>	4	4
<b>AUGUST</b>	7	6
<b>SEPT</b>	5	1

## OFFENSE

70+	15	9
70<	3	7

## DEFENSE

70+	10	15
70<	8	1

## VS. OPPONENT

.500+	11	10
.500<	7	5

## HOME ATTENDANCE


<b>GAMES</b>	17
<b>TOTAL</b>	136,184
<b>AVERAGE</b>	8,011
<b>HIGH</b>	14,439

## MARGINS

	1	2	3	4	5	6	7	8	9	10	11	12	13	14	15	16	17	18	19	20	21	22	23	
<b>Won By:</b>		2	1	3		1	2	1	2		1	1		1	1					1				
<b>Lost By:</b>				3	2	1	1	1		1		3				1		1		1			1	
<b>Won By:</b>	24	25	26	27	28	29	30	31	32	33	34	35	36	37	38	39	40	41	42	43	44	45	46+	
<b>Lost By:</b>									1															

## AS OF START

	OVERALL	HOME	ROAD	FG%	OVERALL	HOME	ROAD
<b>2nd Qrt</b>	Ahead:	13-8	9-2	4-6	-44%	8-12	4-2
	Behind:	4-7	1-4	3-3	45-49%	3-4	2-4
	Tied:	1-1	1-0	0-1	50-54%	5-0	4-0
<b>3rd Qrt</b>	Ahead:	13-6	10-2	3-4	55-59%	2-0	1-0
	Behind:	4-10	1-4	3-6	+60%	0-0	0-0
	Tied:	1-0	0-0	1-0			
<b>4th Qrt</b>	Ahead:	12-4	8-2	4-2			
	Behind:	5-12	3-4	2-8			
	Tied:	1-0	0-0	1-0			



**SHOCK HISTORY**



## A Championship Tradition Comes To Tulsa...

On October 20, 2009, it was officially announced that the Detroit Shock would be moving to Tulsa for the 2010 WNBA season, and with the team came a historic winning tradition. Three WNBA championships (2003, 2006 and 2008), four conference championships and seven consecutive playoff appearances accompany the team for its inaugural season in Tulsa.

Five players from last year's Shock team made the trip to Tulsa: Plenette Pierson, Olayinka Sanni, Kara Braxton, Alexis Hornbuckle and Shavonte Zellous. Pierson, a former sixth woman of the year in Detroit and a seven year veteran, played on two Shock championship teams (2006 and 2008) and has become the natural leader of the newly assembled Shock team in Tulsa.

Pierson's front court mate from Detroit, Kara Braxton, is looking to improve upon a career season in 2009 in Detroit. Along with Sanni, the three front court work horses are joined about the young and dynamic duo of Hornbuckle and Zellous who are looking to make the jump into the WNBA elite this year.

With much of the other components of the roster overturned, a new team will take the floor in 2010, but the championship aspirations will remain as the team embarks on a new journey with a new identity but with the same expectation – winning.



# DETROIT SHOCK HISTORY

## Year-By-Year Results

YEAR	REGULAR SEASON	PLAYOFFS
1998	17-13	Did Not Qualify
1999	15-17	Lost in First Round to Charlotte
2000	14-18	Did Not Qualify
2001	10-22	Did Not Qualify
2002	9-23	Did Not Qualify
2003	25-9	WNBA Champions (defeated Los Angeles)
2004	17-17	Lost in First Round to New York
2005	16-18	Lost in First Round to Connecticut
2006	23-11	WNBA Champions (defeated Sacramento)
2007	24-10	Lost in WNBA Finals to Phoenix
2008	22-12	WNBA Champions (defeated San Antonio)
2009	18-16	Lost in Eastern Conference Finals to Indiana





# 2008 SEASON IN REVIEW

## 2008 SHOCK CUMULATIVE STATS

PLAYER	G			FIELD GOALS			3-POINT FG			FREE THROWS			REBOUNDS			DQ	ST	TO	BLK	PTS	AVG		
	G	GS	MIN	FGM	FGA	PCT	3P	3PA	PCT	FTM	FTA	PCT	OR	DR	REB							AST	PF
Nolan	34	34	1144	216	465	.465	43	115	.374	63	73	.863	26	107	133	150	68	1	42	73	10	538	15.8
K. Smith	34	34	1152	157	410	.383	76	211	.360	110	124	.887	10	84	94	137	70	0	32	80	3	500	14.7
McWilliams-Frank	33	33	1048	174	344	.506	8	26	.308	66	85	.776	76	162	238	54	80	0	47	84	30	422	12.8
McWilliams-Frank	7	7	185	27	64	.422	1	1	1.000	20	22	.909	17	30	47	13	18	0	3	9	5	75	10.7
Pierson	28	0	649	122	267	.457	0	2	.000	88	117	.752	64	72	136	63	99	1	24	48	34	332	11.9
Ford	24	24	637	89	185	.481	0	0	---	65	116	.560	74	134	208	22	70	0	24	23	9	243	10.1
Braxton	33	10	590	107	258	.415	0	2	.000	81	109	.743	48	120	168	27	84	1	14	54	24	295	8.9
Humphrey	22	16	297	62	124	.500	15	39	.385	21	22	.955	25	38	63	22	59	2	13	24	6	160	7.3
Hornbuckle	34	0	747	63	178	.354	16	45	.356	42	66	.636	53	85	138	71	97	1	79	49	10	184	5.4
Lovelace (TOT)	22	9	302	38	96	.396	12	29	.414	13	19	.684	21	40	61	16	40	2	18	22	10	101	4.6
Lovelace (DET)	7	2	44	2	7	.286	2	5	.400	4	6	.667	1	6	7	1	6	0	1	4	0	10	1.4
Powell	16	16	313	24	49	.490	1	2	.500	9	12	.750	18	32	50	35	21	0	6	18	1	58	3.6
Sanni	31	9	325	41	82	.500	0	1	.000	24	37	.649	26	38	64	6	59	0	11	40	7	106	3.4
Sam	32	15	478	34	110	.309	6	21	.286	18	26	.692	29	62	91	38	36	0	19	31	3	92	2.9
Murphy	13	3	122	12	40	.300	5	19	.263	4	6	.667	8	13	21	7	16	0	6	9	2	33	2.5
Shields (TOT)	10	0	55	8	29	.276	3	11	.273	5	8	.625	0	3	3	3	6	0	2	7	0	24	2.4
Shields (DET)	7	0	44	8	22	.364	3	9	.333	3	4	.750	0	3	3	2	3	0	1	6	0	22	3.1
Schumacher	7	0	89	6	16	.375	0	2	.000	2	2	1.000	4	16	20	5	13	0	2	8	1	14	2.0
Thomas	7	0	40	4	15	.267	0	2	.000	0	0	---	2	3	5	1	3	0	1	2	1	8	1.1
Givens	3	0	10	0	2	.000	0	0	---	2	2	1.000	0	0	0	2	2	0	0	2	0	2	0.7
Lieberman	1	0	9	0	1	.000	0	0	---	0	0	---	0	0	0	2	0	0	0	2	0	0	0.0
W. Smith	1	0	0	0	0	---	0	0	---	0	0	---	0	0	0	0	0	0	0	0	0	0	0.0
<b>SHOCK</b>	<b>34</b>		<b>6875</b>	<b>974</b>	<b>2295</b>	<b>.424</b>	<b>168</b>	<b>476</b>	<b>.353</b>	<b>556</b>	<b>744</b>	<b>.747</b>	<b>405</b>	<b>843</b>	<b>1248</b>	<b>604</b>	<b>724</b>	<b>6</b>	<b>278</b>	<b>496</b>	<b>118</b>	<b>2672</b>	<b>78.6</b>
<b>OPPONENTS</b>	<b>34</b>		<b>6875</b>	<b>872</b>	<b>2151</b>	<b>.405</b>	<b>215</b>	<b>616</b>	<b>.349</b>	<b>563</b>	<b>740</b>	<b>.761</b>	<b>324</b>	<b>761</b>	<b>1085</b>	<b>520</b>	<b>762</b>	<b>8</b>	<b>229</b>	<b>572</b>	<b>119</b>	<b>2522</b>	<b>74.2</b>

## 2008 GAME-BY-GAME RESULTS

DATE	OPPONENT	W/L	TEAM/OPP	SCORE			TOTAL	HIGH SCORING	HIGH REBOUNDS	HIGH ASSISTS	HIGH SCORING	ATTENDANCE
				HOME	ROAD	OT						
May 17	HOUSTON	W	85-66	1-0	0-0	1-0	Smith 21	Ford 11	Ford 4	Thompson 17	13,824*	
May 18	@ Minnesota	L	70-84	1-0	0-1	1-1	Smith 17	Ford 9	Nolan 6	Houston 21	9,972	
May 21	INDIANA	W	76-71	2-0	0-1	2-1	Braxton 22	Ford 10	Nolan 8	Douglas 26	6,842	
May 23	@ Atlanta	W	88-76	2-0	1-1	3-1	Nolan 33	Ford 13	Nolan 8	Lennox 21	10,185	
May 25	NEW YORK	W	72-62	3-0	1-1	4-1	Pierson 25	Powell/Braxton 7	Nolan 7	Jackson/Willis 12	8,068	
May 31	@ Indiana	W	74-65	3-0	2-1	5-1	Smith 19	Ford/Pierson 8	Powell/Nolan 3	White 14	9,219	
Jun 4	SEATTLE	W	77-67	4-0	2-1	6-1	Smith 33	Ford 11	Nolan 8	Jackson 27	8,108	
Jun 6	@ Sacramento	W	84-70	4-0	3-1	7-1	Smith 30	Three tied 6	Nolan 8	Powell 17	6,663	
Jun 7	@ Seattle	L	67-75	4-0	3-2	7-2	Smith 18	Pierson 10	Hornbuckle/Pierson 3	Jackson 24	7,105	
Jun 11	@ Los Angeles	L	73-80	4-0	3-3	7-3	Smith 16	Smith/Pierson 7	Smith 4	Leslie 17	8,520	
Jun 14	@ Phoenix	W	89-79	4-0	4-3	8-3	Humphrey 28	Hornbuckle 15	Nolan 8	Pondexter 28	7,696	
Jun 20	MINNESOTA	W	98-93	5-0	4-3	9-3	Nolan 44	Ford 14	Pierson 4	Augustus 26	8,916	
Jun 22	@ Atlanta	W	97-76	5-0	5-3	10-3	Ford 20	Ford 12	Nolan 7	Latta 26	7,865	
Jun 24	@ Connecticut	L	68-85	5-0	5-4	10-4	Nolan 17	Ford 11	Smith 4	Jones 20	7,501	
Jun 26	CONNECTICUT	W	70-61	6-0	5-4	11-4	Nolan 13	Ford 9	Smith 5	Jones 14	8,636	
Jun 28	@ Chicago	L	59-76	6-0	5-5	11-5	Murphy 13	Ford 8	Sam/Hornbuckle 4	Dupree 18	3,407	
Jun 29	ATLANTA	W	100-92	7-0	5-5	12-5	Braxton 26	Braxton 9	Nolan 11	Young 26	8,798	
Jul 1	@ San Antonio	W	79-72	7-0	6-5	12-6	Smith 17	Ford/Sam 8	Smith 9	Young 27	5,656	
Jul 8	CONNECTICUT	W	88-82	8-0	6-5	13-6	Pierson 23	Braxton 8	Nolan 8	Jones 21	7,623	
Jul 11	WASHINGTON	W	79-66	9-0	6-5	14-6	Smith 23	Ford/Braxton 7	Nolan 4	Miller 15	8,596	
Jul 12	@ New York	L	64-74	9-0	6-6	14-7	Smith/Pierson 13	Ford 12	Nolan 4	Christon 19	8,661	
Jul 16	CHICAGO	W	66-63	10-0	6-6	15-7	Ford 14	Pierson 8	Nolan & Smith 4	Perkins 26	15,210*	
Jul 18	@ Washington	W	99-62	10-0	7-6	16-7	Nolan 26	Braxton/Hornbuckle 6	Sam 8	McWilliams-Franklin 13	6,834	
Jul 20	SACRAMENTO	L	85-88	10-1	7-6	16-8	Nolan 27	Ford 10	Smith 6	Brunson 18	9,138	
Jul 22	LOS ANGELES	L	81-84	10-2	7-6	16-9	Smith 20	Ford 9	Smith/Hornbuckle 5	Parker 21	12,930*	
Jul 24	@ Houston	L	61-79	10-2	7-7	16-10	Nolan 23	Nolan & Sam 9	Nolan 4	Hodges 18	7,261	
Jul 27	SAN ANTONIO	L	64-76	10-3	7-7	16-11	Nolan 25	Braxton 9	Smith 6	Hammon 23	9,537	
Aug 29	NEW YORK	W	83-69	11-3	7-7	17-11	Nolan 26	Two tied 7	Smith 6	McCarville 21	11,516*	
Aug 31	@ Chicago	L	81-82	11-3	7-8	17-12	Smith 23	McWilliams-Franklin 11	Nolan 6	Dupree 24	4,197	
Sept 5	INDIANA	W	90-68	12-3	7-8	18-12	Pierson 20	Pierson 6	Two tied 4	Catchings 20	9,287	
Sept. 6	@ Washington	W	84-69	12-3	8-8	19-12	McWilliams-Franklin 21	Nolan 10	Smith 8	Currie 15	9,976	
Sept. 9	PHOENIX	W	89-78	13-3	8-8	20-12	Nolan 18	Three tied-8	Smith & Pierson 5	Pondexter 23	7,495	
Sept. 11	WASHINGTON	W	78-66	14-3	8-8	21-12	Nolan 17	McWilliams-Franklin 8	Smith 6	Currie/Beard 16	8,145	
Sept. 14	@ New York	W	61-59	14-3	9-8	22-12	Nolan/Pierson 11	Nolan & Hornbuckle 7	Powell 4	Larkins 13	10,042	



# 2008 PLAYOFFS IN REVIEW

## 2008 SHOCK CUMULATIVE PLAYOFF STATS

PLAYER	G	GS	MIN	FIELD GOALS			3-POINT FG			FREE THROWS			REBOUNDS			PF	DQ	ST	TO	BLK	PTS	AVG	
				FGM	FGA	PCT	3P	3PA	PCT	FTM	FTA	PCT	OR	DR	REB								AST
Nolan	9	9	349	56	156	.359	15	44	.341	31	33	.939	8	33	41	26	24	0	19	24	3	158	17.6
K.Smith	9	9	309	48	117	.410	17	48	.354	25	33	.758	4	32	36	22	21	0	4	16	1	138	15.3
McWilliams-Frank	9	9	293	48	98	.490	1	2	.500	19	22	.864	19	44	63	19	22	0	9	17	12	116	12.9
Braxton	9	9	180	32	64	.500	0	0	---	13	20	.650	20	28	48	9	22	0	4	17	5	77	8.6
Pierson	6	0	107	18	38	.474	0	0	---	11	13	.846	7	11	18	10	12	0	4	11	2	47	7.8
Hornbuckle	9	0	220	18	42	.429	6	16	.375	15	20	.750	12	32	44	19	21	0	11	12	7	57	6.3
Powell	9	9	171	10	17	.588	0	0	---	9	11	.818	3	18	21	18	29	1	6	13	0	29	3.2
Sanni	9	0	66	7	16	.438	0	0	---	2	4	.500	5	11	16	3	11	0	3	4	0	16	1.8
Schumacher	8	0	95	7	16	.438	0	2	.000	0	0	---	5	19	24	3	13	0	1	3	3	14	1.8
Sam	6	0	30	2	7	.286	0	0	---	2	2	1.000	1	2	3	0	2	0	1	0	0	6	1.0
Shields	3	0	4	1	5	.200	0	0	---	0	0	---	0	0	0	1	2	0	1	0	0	2	0.7
<b>TEAM</b>	<b>9</b>	<b>-</b>	<b>1825</b>	<b>247</b>	<b>576</b>	<b>.429</b>	<b>39</b>	<b>112</b>	<b>.348</b>	<b>127</b>	<b>158</b>	<b>.804</b>	<b>84</b>	<b>230</b>	<b>314</b>	<b>130</b>	<b>179</b>	<b>1</b>	<b>63</b>	<b>122</b>	<b>33</b>	<b>660</b>	<b>73.3</b>
<b>OPPONENTS</b>	<b>9</b>	<b>-</b>	<b>1825</b>	<b>215</b>	<b>558</b>	<b>.385</b>	<b>45</b>	<b>160</b>	<b>.281</b>	<b>125</b>	<b>159</b>	<b>.786</b>	<b>63</b>	<b>202</b>	<b>265</b>	<b>123</b>	<b>161</b>	<b>0</b>	<b>56</b>	<b>128</b>	<b>27</b>	<b>600</b>	<b>66.7</b>

## 2008 PLAYOFF GAME-BY-GAME RESULTS

DATE	OPPONENT	W/L	TEAM/OPP	HOME	ROAD	TOTAL	HIGH SCORING	HIGH REBOUNDS	HIGH ASSISTS	OPPONENT HIGH SCORING	ATTENDANCE
Sept 19	@ Indiana	W	81-72	0-0	1-0	1-0	Nolan 22	Two tied 7	Powell/Smith 3	Catchings/Hoffman 19	7,613
Sept 21	Indiana	L	82-89	0-1	1-0	1-1	Nolan/Pierson 16	Pierson/Powell 7	Pierson 5	Catchings 27	8,219
Sept 23	Indiana	W	80-61	1-1	1-0	2-1	Nolan 21	Hornbuckle 8	Two tied 4	Sutton-Brown 20	8,296
Sept 26	@ New York	L	56-60	1-1	1-1	2-2	Nolan 22	Two tied 7	Four tied 2	McCarville 17	14,711
Sept 28	New York	W	64-55	2-1	1-1	3-2	Nolan 22	McWilliams-Franklin 11	Four tied 2	Christon 16	7,965
Sept 29	New York	W	75-73	3-1	1-1	4-2	Nolan 21	McWilliams-Franklin 8	Nolan/Smith 3	McCarville 21	7,429
Oct 1	@ San Antonio	W	77-69	3-1	2-1	5-2	Smith 25	Smith 9	Hornbuckle 5	Young 21	9,380
Oct 3	@ San Antonio	W	69-61	3-1	3-1	6-2	Smith 22	Nolan 7	Smith 6	Hammon 24	16,012
Oct 5	San Antonio	W	76-60	4-1	3-1	7-2	Smith 18	Braxton/Hornbuckle 9	Nolan/Hornbuckle 5	Walters 19	8,952





# 2007 SEASON IN REVIEW

## 2007 SHOCK CUMULATIVE STATS

PLAYER	MIN			FIELD GOALS			3-POINT FG			FREE THROWS			REBOUNDS			DQ	ST	TO	BLK	PTS	AVG		
	G	GS	MIN	FGM	FGA	PCT	3P	3PA	PCT	FTM	FTA	PCT	OR	DR	REB							AST	PF
Nolan	34	34	1175	221	480	.460	46	117	.393	65	79	.823	35	113	148	132	69	0	49	82	12	553	16.3
K. Smith	34	34	1166	128	355	.361	61	196	.311	133	157	.847	18	110	128	124	81	0	42	59	3	450	13.2
Ford	15	15	460	71	143	.497	0	0	---	53	83	.639	48	120	168	22	54	0	28	42	11	195	13.0
Pierson	34	0	858	149	312	.478	0	5	.000	98	130	.754	70	127	197	59	110	5	26	79	29	396	11.6
Cash	31	31	959	126	307	.410	0	3	.000	92	121	.760	54	135	189	79	70	0	19	81	13	344	11.1
Braxton	31	20	545	84	188	.447	0	0	---	39	58	.672	54	112	166	16	91	2	14	62	16	207	6.7
Johnson	33	8	559	57	166	.343	29	70	.414	50	61	.820	18	43	61	56	68	0	20	40	2	193	5.8
Feenstra	34	12	447	69	131	.527	0	0	---	39	53	.736	55	111	166	7	77	1	7	40	25	177	5.2
Walker	2	1	43	3	7	.429	0	0	---	1	3	.333	0	6	6	1	8	1	1	6	2	7	3.5
Latta	31	1	221	34	87	.391	22	49	.449	3	7	.429	4	15	19	20	24	0	8	16	2	93	3.0
Mills	5	1	51	6	21	.286	0	0	---	3	4	.750	10	8	18	2	11	0	0	6	0	15	3.0
Powell	32	12	323	22	54	.407	0	0	---	16	23	.696	11	23	34	44	33	0	12	29	2	60	1.9
T. Smith	1	0	7	0	2	.000	0	0	---	1	2	.500	1	1	2	0	0	0	1	0	0	1	1.0
Tillis (TOT)	11	1	34	2	8	.250	0	2	.000	0	0	---	2	6	8	1	6	0	0	11	0	4	0.4
Tillis (DET)	8	1	26	2	6	.333	0	2	.000	0	0	---	2	5	7	1	3	0	0	7	0	4	0.5
Sanders	6	0	9	0	2	.000	0	0	---	2	4	.500	0	2	2	0	3	0	0	2	0	2	0.3
<b>SHOCK</b>	<b>34</b>		<b>6850</b>	<b>972</b>	<b>2261</b>	<b>.430</b>	<b>158</b>	<b>442</b>	<b>.357</b>	<b>595</b>	<b>785</b>	<b>.758</b>	<b>380</b>	<b>931</b>	<b>1311</b>	<b>563</b>	<b>702</b>	<b>9</b>	<b>227</b>	<b>564</b>	<b>117</b>	<b>2697</b>	<b>79.3</b>
<b>OPPONENTS</b>	<b>34</b>		<b>6850</b>	<b>895</b>	<b>2262</b>	<b>.396</b>	<b>203</b>	<b>610</b>	<b>.333</b>	<b>547</b>	<b>718</b>	<b>.762</b>	<b>309</b>	<b>780</b>	<b>1089</b>	<b>546</b>	<b>767</b>	<b>10</b>	<b>276</b>	<b>529</b>	<b>117</b>	<b>2540</b>	<b>74.7</b>

## 2007 GAME-BY-GAME RESULTS

DATE	OPPONENT	W/L	TEAM/OPP	OPPONENT			HIGH SCORING	HIGH REBOUNDS	HIGH ASSISTS	HIGH SCORING	ATTENDANCE
				HOME	ROAD	TOTAL					
May 19	SACRAMENTO	W	75-68	1-0	0-0	1-0	Pierson-22	Pierson-8	Three Tied-4	Lawson/Newton-14	13,689
May 22	MINNESOTA	W	85-75	2-0	0-0	2-0	Nolan-21	K. Smith-8	Augustus-19		7,421
May 30	WASHINGTON	W	94-79	3-0	0-0	3-0	Cash-21	Ford-9	Nolan-8	Milton-Jones-18	7,915
Jun 2	@ Houston	W	77-71	3-0	1-0	4-0	K. Smith-17	Ford-14	K. Smith-5	Snow/Thompson-20	8,249
Jun 8	@ New York	W	67-57	3-0	2-0	5-0	Nolan-17	Ford-11	Nolan/K. Smith-4	Christon-18	7,320
Jun 10	@ Connecticut	W	79-74	3-0	3-0	6-0	K. Smith-23	Ford-13	Cash-5	Jones-20	7,724
Jun 15	CONNECTICUT	W	75-72	4-0	3-0	7-0	Nolan-18	Ford-16	K. Smith-10	Sales-18	8,484
Jun 16	INDIANA	L	67-77	4-1	3-0	7-1	Feenstra/Nolan-14	Feenstra-11	Pierson-4	Catchings-26	8,812
Jun 18	@ Los Angeles	W	79-73	4-1	4-0	8-1	K. Smith-18	K. Smith-9	Cash-7	L. Thomas-19	7,520
Jun 20	@ Seattle	W	87-71	4-1	5-0	9-1	K. Smith-23	Pierson-8	Nolan/K. Smith-5	Burse-21	7,335
Jun 22	@ Phoenix	W	87-84	4-1	6-0	10-1	Johnson-23	Braxton-12	Nolan-5	Taylor-23	6,614
Jun 23	@ Sacramento	L	75-85	4-1	6-1	10-2	Nolan-23	Braxton-9	Powell-6	Robinson-13	11,309
Jun 27	CONNECTICUT	W	77-74	5-1	6-1	11-2	Cash-18	Cash-13	Nolan/K. Smith-4	Jones-16	8,521
Jun 29	@ Washington	L	64-65	5-1	6-2	11-3	Nolan-26	Cash-10	K. Smith-5	Milton-Jones-19	7,407
Jul 1	SAN ANTONIO	L	68-71	5-2	6-2	11-4	Nolan-24	Ford-12	K. Smith-5	Buescher-23	8,963
Jul 6	NEW YORK	L	81-82(OT)	5-3	6-2	11-5	Ford-22	Ford-18	Nolan-8	McCarville-18	8,949
Jul 8	PHOENIX	W	111-82	6-3	6-2	12-5	K. Smith-20	Pierson-14	Johnson-8	Ta. Smith-16	9,156
Jul 10	CHICAGO	W	92-84	7-3	6-2	13-5	Cash-20	Ford/Pierson-10	Nolan-7	Perkins-22	8,975
Jul 12	@ Chicago	W	78-65	7-3	7-2	14-5	Nolan-18	Ford/Pierson-9	K. Smith-4	Perkins-17	3,085
Jul 18	NEW YORK	W	87-82(OT)	8-3	7-2	15-5	Nolan-21	Ford-18	Nolan-7	McCarville/Battle-17	14,109
Jul 20	@ Indiana	W	89-80	8-3	8-2	16-5	K. Smith-28	Ford-11	K. Smith-4	Sutton-Brown-16	9,210
Jul 21	WASHINGTON	W	66-58	9-3	8-2	17-5	K. Smith-13	K. Smith-11	Cash/Pierson-3	Beard-16	8,655
Jul 24	@ Connecticut	W	92-88	9-3	9-2	18-5	Nolan-36	Braxton-10	Nolan-7	Whalen-33	8,192
Jul 26	CHICAGO	L	73-83	9-4	9-2	18-6	Feenstra/Latta-13	Feenstra-8	Nolan-3	Dupree-24	9,238
Jul 28	@ Washington	W	76-64	9-4	10-2	19-6	K. Smith-21	Cash-10	Nolan-4	Milton-Jones-17	8,700
Jul 29	LOS ANGELES	W	75-73	10-4	10-2	20-6	Pierson-21	Cash-10	Cash/Nolan-4	McWilliams-Frank-16	11,425
Jul 31	@ San Antonio	W	84-79	10-4	11-2	21-6	Pierson-22	K. Smith-7	Nolan/K. Smith-3	Hammon-26	8,267
Aug 3	@ Chicago	W	66-60	10-4	12-2	22-6	Pierson-15	Cash/Feenstra-8	Cash/K. Smith-6	Perkins-19	4,635
Aug 9	SEATTLE	W	97-70	11-4	12-2	23-6	Nolan-18	Feenstra-10	Nolan-7	Castro Marques-24	9,355
Aug 11	INDIANA	W	74-69	12-4	12-2	24-6	Nolan-26	Nolan-10	Pierson/K. Smith-5	White-15	10,857
Aug 12	@ New York	L	84-85	12-4	12-3	24-7	Nolan-19	Feenstra-13	K. Smith/Powell-3	Jackson-16	11,247
Aug 14	HOUSTON	L	73-81	12-5	12-3	24-8	Nolan-20	Mills-9	Nolan-5	Thompson-25	11,214
Aug 16	@ Minnesota	L	77-87	12-5	12-4	24-9	Latta-15	Feenstra/Pierson-10	Powell-5	Abrosimova-25	5,318
Aug 19	@ Indiana	L	66-72	12-5	12-5	24-10	Johnson/Pierson-13	Feenstra-7	Johnson-3	Whitmore-18	8,899

# 2007 PLAYOFFS IN REVIEW

## 2007 SHOCK CUMULATIVE PLAYOFF STATS

PLAYER	G	GS	MIN	FIELD GOALS			3-POINT FG			FREE THROWS			REBOUNDS			AST	PF	DQ	ST	TO	BLK	PTS	AVG
				FGM	FGA	PCT	3P	3PA	PCT	FTM	FTA	PCT	OR	DR	REB								
INolan	11	11	412	80	188	.426	21	47	.447	27	30	.900	10	59	69	45	29	0	9	22	3	208	18.9
K. Smith	11	11	393	45	132	.341	25	73	.342	19	25	.760	7	28	35	40	32	1	8	25	2	134	12.2
Pierson	11	1	281	46	109	.422	1	2	.500	30	41	.732	32	47	79	18	43	2	7	28	12	123	11.2
Cash	11	11	277	41	91	.451	0	3	.000	13	23	.565	16	26	42	18	23	0	5	18	2	95	8.6
Braxton	11	0	170	30	64	.469	0	1	.000	17	24	.708	21	39	60	5	29	0	3	20	8	77	7.0
Ford	10	8	228	27	65	.415	0	1	.000	15	33	.455	33	59	92	4	32	0	5	14	3	69	6.9
Feenstra	11	9	130	24	42	.571	0	0	---	9	14	.643	16	29	45	1	16	0	2	13	5	57	5.2
Johnson	11	1	186	19	53	.358	9	26	.346	10	13	.769	8	17	25	28	13	0	5	13	2	57	5.2
Latta	10	0	47	5	19	.263	5	15	.333	4	6	.667	0	3	3	3	3	0	2	2	0	19	1.9
Walker	5	0	9	2	3	.667	0	0	---	2	3	.667	1	4	5	1	2	0	0	0	0	6	1.2
Powell	11	3	94	3	9	.333	0	0	---	4	4	1.000	2	9	11	12	8	0	5	8	0	10	0.9
T. Smith	1	0	0	0	0	---	0	0	---	0	0	---	0	0	0	0	0	0	0	0	0	0	0.0
<b>TEAM</b>	<b>11</b>		<b>2225</b>	<b>322</b>	<b>775</b>	<b>.415</b>	<b>61</b>	<b>168</b>	<b>.363</b>	<b>150</b>	<b>216</b>	<b>.694</b>	<b>146</b>	<b>320</b>	<b>466</b>	<b>175</b>	<b>230</b>	<b>3</b>	<b>51</b>	<b>165</b>	<b>37</b>	<b>855</b>	<b>77.7</b>
<b>OPPONENTS</b>	<b>11</b>		<b>2225</b>	<b>303</b>	<b>766</b>	<b>.396</b>	<b>90</b>	<b>271</b>	<b>.332</b>	<b>189</b>	<b>249</b>	<b>.759</b>	<b>110</b>	<b>274</b>	<b>384</b>	<b>179</b>	<b>213</b>	<b>1</b>	<b>87</b>	<b>126</b>	<b>46</b>	<b>885</b>	<b>80.5</b>

## 2007 PLAYOFF GAME-BY-GAME RESULTS

DATE	OPPONENT	W/L	TEAM/OPP	HOME	ROAD	TOTAL	HIGH SCORING	HIGH REBOUNDS	HIGH ASSISTS	OPPONENT HIGH SCORING	ATTENDANCE
Aug 24	@ New York	L	51-73	0-0	0-1	0-1	Nolan-16	Pierson-8	Three tied-2	Christon-16	9,976
Aug 26	NEW YORK	W	76-73	1-0	0-1	1-1	Nolan-16	Pierson-12	K. Smith-6	Christon/McCarville-19	9,896
Aug 28	NEW YORK	W	71-70 (OT)	2-0	0-1	2-1	Nolan-22	Ford-10	Nolan-6	Kraayeveld-16	10,654
Aug 31	@ Indiana	L	65-75	2-0	0-2	2-2	Pierson-19	Ford-11	Nolan-6	Catchings-22	9,623
Sep 2	INDIANA	W	77-63	3-0	0-2	3-2	Nolan-24	Cash/Pierson-9	Nolan/K. Smith-6	DeForge-13	10,153
Sep 3	INDIANA	W	81-65	4-0	0-2	4-2	Nolan-30	Ford-15	K. Smith-7	Sutton-Brown-17	9,856
Sep 5	PHOENIX	W	108-100	5-0	0-2	5-2	Pierson-26	Braxton-12	Johnson/K. Smith-4	Taylor-32	10,513
Sep 8	PHOENIX	L	70-98	5-1	0-2	5-3	Nolan-12	Braxton-9	Johnson/Pierson-3	Taurasi-30	16,752
Sep 11	@ Phoenix	W	88-83	5-1	1-2	6-3	K. Smith-22	Ford-13	Nolan-6	Taurasi-22	12,024
Sep 13	@ Phoenix	L	76-77	5-1	1-3	6-4	Pierson-23	Ford-14	Nolan-5	Pondexter-26	12,813
Sep 16	PHOENIX	L	92-108	5-2	1-3	6-5	Nolan-27	K. Smith-6	Johnson-8	Taylor-30	22,076





# 2006 SEASON IN REVIEW

## 2006 SHOCK CUMULATIVE STATS

PLAYER	G	GS	MIN	FIELD GOALS			3-POINT FG			FREE THROWS			REBOUNDS			DQ	ST	TO	BLK	PTS	AVG		
				FGM	FGA	PCT	3P	3PA	PCT	FTM	FTA	PCT	OR	DR	REB								
C. Ford	32	32	920	157	315	0.498	0	0	0.000	129	199	0.648	130	233	363	45	114	0	38	58	25	443	13.8
D. Nolan	34	34	1088	172	425	0.405	39	113	0.345	85	100	0.850	32	121	153	124	79	1	47	86	11	468	13.8
K. Smith	34	34	1137	123	302	0.407	59	161	0.366	93	102	0.912	19	73	92	112	78	0	25	65	4	398	11.7
S. Cash	34	34	990	124	323	0.384	1	13	0.077	109	143	0.762	63	105	168	106	85	0	20	88	11	358	10.5
R. Riley	34	34	875	115	252	0.456	3	9	0.333	16	18	0.889	36	129	165	52	110	2	18	54	49	249	7.3
P. Pierson	34	0	565	82	180	0.456	0	3	0.000	56	80	0.700	44	88	132	24	84	0	18	37	14	220	6.5
K. Braxton	34	1	359	58	143	0.406	0	2	0.000	30	48	0.625	42	75	117	26	83	1	11	53	11	146	4.3
K. Holland-Corn	34	0	397	51	142	0.359	28	84	0.333	10	16	0.625	12	28	40	43	29	0	23	40	2	140	4.1
A. Williams	21	0	133	14	43	0.326	2	8	0.250	11	17	0.647	3	10	13	12	9	0	7	15	6	41	2.0
J. Batteast	26	1	178	15	54	0.278	2	14	0.143	4	7	0.571	13	12	25	7	21	0	2	4	3	36	1.4
E. Powell	11	0	120	3	16	0.188	0	2	0.000	8	14	0.571	7	6	13	15	9	0	3	8	0	14	1.3
S. Palie	10	0	40	5	25	0.200	2	5	0.400	0	0	0.000	4	0	4	6	9	0	1	10	1	12	1.2
I. Osipova	2	0	12	0	0	0.000	0	0	0.000	2	2	1.000	1	0	1	0	1	0	0	1	0	2	1.0
<b>SHOCK</b>	<b>34</b>		<b>6825</b>	<b>919</b>	<b>2220</b>	<b>0.414</b>	<b>136</b>	<b>414</b>	<b>0.329</b>	<b>553</b>	<b>746</b>	<b>0.741</b>	<b>406</b>	<b>880</b>	<b>1286</b>	<b>572</b>	<b>711</b>	<b>4</b>	<b>213</b>	<b>537</b>	<b>137</b>	<b>2527</b>	<b>74.3</b>
<b>OPPONENTS</b>	<b>34</b>		<b>6825</b>	<b>840</b>	<b>2164</b>	<b>0.388</b>	<b>175</b>	<b>561</b>	<b>0.312</b>	<b>529</b>	<b>702</b>	<b>0.754</b>	<b>324</b>	<b>760</b>	<b>1084</b>	<b>474</b>	<b>734</b>	<b>6</b>	<b>275</b>	<b>507</b>	<b>108</b>	<b>2384</b>	<b>70.1</b>

## 2006 GAME-BY-GAME RESULTS

DATE	OPPONENT	W/L	TEAM/OPP	HOME	ROAD	TOTAL	HIGH SCORING	HIGH REBOUNDS	HIGH ASSISTS	OPPONENT HIGH SCORING	ATTENDANCE
May 20	@ Indiana	L	60-67	0-0	0-1	0-1	Smith-19	Ford-8	Cash-Smith-3	Catchings-16	9312
May 24	Minnesota	W	78-69	1-0	0-1	1-1	Ford-17	Ford-14	Nolan-6	Augustus-15	10814
May 27	@ Connecticut	W	77-73 (OT)	1-0	1-1	2-1	Smith-23	Ford-11	Smith-8	Douglas-18	6738
Jun 1	New York	W	64-63	2-0	1-1	3-1	Cash-20	Ford-13	Nolan-6	Baker-Battle-18	7132
Jun 3	@ Washington	L	68-92	2-0	1-2	3-2	Cash-15	Pierson-Smith-5	Cash-Smith-3	Milton-Jones-21	5897
Jun 4	@ Chicago	W	81-66	2-0	2-2	4-2	Smith-21	Riley-14	Pierson-5	Lassiter-20	3135
Jun 7	@ Los Angeles	L	78-86	2-0	2-3	4-3	Riley-19	Ford-Cash-8	Nolan-6	Mabika-24	7796
Jun 9	@ Phoenix	L	79-93	2-0	2-4	4-4	Ford-20	Ford-15	Smith-4	Pondexter-27	6157
Jun 16	Indiana	W	71-63	3-0	2-4	5-4	Ford-15	Ford-18	Cash-8	Whitmore-19	10135
Jun 17	Houston	W	71-55	4-0	2-4	6-4	Nolan-20	Ford-12	Nolan-7	Swoopes-17	7430
Jun 22	@ Charlotte	W	86-74	4-0	3-4	7-4	Ford-24	Ford-14	Nolan-5	Sutton-Brown-Smith-18	6710
Jun 24	Washington	W	92-86	5-0	3-4	8-4	Cash-19	Nolan-8	Smith-9	Beard-20	6932
Jun 25	Charlotte	W	71-61	6-0	3-4	9-4	Nolan-26	Ford-18	Smith-5	Sutton-Brown-15	8514
Jun 27	@ San Antonio	W	63-59	6-0	4-4	10-4	Ford-22	Ford-19	Cash-5	Young-16	6287
Jun 29	@ Indiana	L	56-66	6-0	4-5	10-5	Riley-14	Ford-9	3 Tied with-3	Whitmore-22	5886
Jun 30	@ Connecticut	W	70-64	6-0	5-5	11-5	Smith-21	Ford-Nolan-8	Ford-Nolan-4	Jones-16	7003
Jul 6	Phoenix	L	76-91	6-1	5-5	11-6	Nolan-15	3 Tied with-9	Nolan-4	Pondexter-35	9832
Jul 7	@ Minnesota	W	92-80	6-1	6-5	12-6	Cash-19	Ford-9	Nolan-7	Augustus-26	5477
Jul 9	@ Houston	W	66-60	6-1	7-5	13-6	Riley-16	Ford-10	Cash-Hllnd-Corn-6	Swoopes-14	8947
Jul 16	San Antonio	W	77-67	7-1	7-5	14-6	Ford-20	Ford-17	Cash-6	Bibryzcka-14	9635
Jul 19	Charlotte	L	67-73	7-2	7-5	14-7	Pierson-19	Ford-6	Nolan-Smith-3	Sam-Smith-15	12985
Jul 21	Los Angeles	W	73-59	8-2	7-5	15-7	Cash-18	Ford-11	Nolan-Smith-6	Holdsclaw-20	8174
Jul 22	Chicago	W	89-70	9-2	7-5	16-7	Cash-17	Ford-9	Cash-Nolan-6	Dupree-Dales-12	10456
Jul 26	Sacramento	W	91-71	10-2	7-5	17-7	Ford-24	Ford-11	Nolan-7	Powell-14	9829
Jul 28	@ Seattle	W	77-67	10-2	8-5	18-7	Nolan-23	Ford-18	Cash-Nolan-3	Johnson-15	9686
Jul 30	@ Sacramento	L	61-94	10-2	8-6	18-8	Ford-Nolan-12	Ford-15	Powell-2	Brunson-18	7369
Aug 1	Indiana	W	70-66	11-2	8-6	19-8	Braxton-16	Ford-10	Nolan-Smith-6	Catchings-22	8654
Aug 3	@ New York	L	67-75	11-2	8-7	19-9	Cash-17	Ford-8	Smith-5	Farris-17	8640
Aug 4	@ Chicago	W	76-49	11-2	9-7	20-9	Pierson-Ford-15	Braxton-9	Nolan-Powell-4	Lovelace-10	3455
Aug 6	New York	W	65-53	12-2	9-7	21-9	Ford-24	Ford-11	Smith-5	Baker-Moore-10	10835
Aug 8	Seattle	L	79-81	12-3	9-7	21-10	Smith-25	Ford-17	Cash-6	Bird-24	9783
Aug 10	Chicago	W	82-48	13-3	9-7	22-10	Nolan-22	Braxton-12	Holland-Corn-7	Dupree-12	11226
Aug 11	@ Washington	L	66-78	13-3	9-8	22-11	Nolan-Smith-12	Ford-8	Braxton-4	Milton-Jones-23	9128
Aug 13	Connecticut	W	88-65	14-3	9-8	23-11	Nolan-19	Ford-12	Nolan-6	McWilliams-Franklin-13	11558

# 2006 PLAYOFFS IN REVIEW

## 2006 SHOCK CUMULATIVE PLAYOFF STATS

PLAYER	G	GS	MIN	FIELD GOALS			3-POINT FG			FREE THROWS			REBOUNDS			AST	PF	DQ	ST	TO	BLK	PTS	AVG
				FGM	FGA	PCT	3P	3PA	PCT	FTM	FTA	PCT	OR	DR	REB								
Nolan	10	10	355	72	148	0.486	9	21	0.429	25	30	0.833	8	33	41	39	19	0	16	27	2	178	17.8
Smith	10	10	368	51	117	0.436	20	50	0.400	25	34	0.735	7	18	25	40	29	0	5	24	0	147	14.7
Ford	10	10	284	46	88	0.523	0	0	0.000	42	56	0.750	33	70	103	12	40	0	13	19	7	134	13.4
Pierson	10	0	196	26	61	0.426	0	0	0.000	36	51	0.706	17	37	54	17	27	0	6	14	9	88	8.8
Cash	10	10	262	29	80	0.363	0	3	0.000	18	25	0.720	19	42	61	32	22	0	3	22	3	76	7.6
Braixton	10	0	128	22	52	0.423	0	0	0.000	6	11	0.545	8	20	28	6	27	0	8	18	4	50	5.0
Riley	10	10	222	20	52	0.385	0	0	0.000	4	4	1.000	12	20	32	5	27	0	5	15	13	44	4.4
Powell	9	0	108	9	19	0.474	0	1	0.000	3	7	0.429	3	6	9	11	16	0	6	13	0	21	2.3
Williams	7	0	28	5	12	0.417	0	2	0.000	0	0	0.000	3	1	4	0	4	0	2	2	1	10	1.4
Batteast	4	0	11	0	2	0.000	0	1	0.000	0	0	0.000	0	0	1	1	0	0	2	0	0	0	0.0
Holland-Corn	8	0	39	0	8	0.000	0	6	0.000	0	0	0.000	1	2	3	5	5	0	1	4	0	0	0.0
<b>SHOCK</b>	<b>10</b>		<b>2000</b>	<b>280</b>	<b>639</b>	<b>0.438</b>	<b>29</b>	<b>84</b>	<b>0.345</b>	<b>159</b>	<b>218</b>	<b>0.729</b>	<b>111</b>	<b>249</b>	<b>360</b>	<b>168</b>	<b>217</b>	<b>0</b>	<b>65</b>	<b>163</b>	<b>39</b>	<b>748</b>	<b>74.8</b>
<b>OPPONENTS</b>	<b>10</b>		<b>2000</b>	<b>256</b>	<b>665</b>	<b>0.385</b>	<b>55</b>	<b>149</b>	<b>0.369</b>	<b>137</b>	<b>187</b>	<b>0.733</b>	<b>106</b>	<b>204</b>	<b>310</b>	<b>131</b>	<b>211</b>	<b>2</b>	<b>73</b>	<b>146</b>	<b>38</b>	<b>704</b>	<b>70.4</b>

## 2006 PLAYOFF GAME-BY-GAME RESULTS

DATE	OPPONENT	W/L	TEAM/OPP	HOME	ROAD	TOTAL	HIGH SCORING	HIGH REBOUNDS	HIGH ASSISTS	OPPONENT HIGH SCORING	ATTENDANCE
Aug 17	@ Indiana	W	68-56	0-0	1-0	1-0	Nolan-18	Ford-10	Nolan/Smith-4	Catchings-17	7,261
Aug 19	Indiana	W	98-83	1-0	1-0	2-0	Ford-23	Ford-10	Cash-8	Whitmore-41	8,830
Aug 24	Connecticut	W	70-59	2-0	1-0	3-0	Nolan-21	Ford-23	Nolan-7	Phillips/Whalen-13	9,476
Aug 26	@ Connecticut	L	68-77	2-0	1-1	3-1	Nolan-27	Ford-8	Smith-7	McWilliams-Franklin-18	7,377
Aug 27	@ Connecticut	W	79-55	2-0	2-1	4-1	Cash/Smith-16	Ford/Cash-8	Nolan-5	McWilliams-Franklin-12	6,820
Aug 30	Sacramento	L	71-95	2-1	2-1	4-2	Ford-25	Ford-8	Nolan-5	Lawson-22	9,581
Sept 1	Sacramento	W	73-63	3-1	2-1	5-2	Nolan-21	Ford/Cash-8	Cash-5	Griffith-14	15,218
Sept 3	@ Sacramento	L	69-89	3-1	2-2	5-3	Nolan-22	Ford-8	Four tied-3	Griffith-15	14,253
Sept 6	@ Sacramento	W	72-52	3-1	3-2	6-3	Smith-22	Ford-10	Cash-3	Powell-13	14,213
Sept 9	Sacramento	W	80-75	4-1	3-2	7-3	Nolan-24	Ford-10	Smith-6	Lawson-17	19,671





# 2005 SEASON IN REVIEW

## 2005 SHOCK CUMULATIVE STATS

PLAYER	G	GS	MIN	FIELD GOALS			3-POINT FG			FREE THROWS			REBOUNDS					PTS	AVG				
				FGM	FGA	PCT	3P	3PA	PCT	FTM	FTA	PCT	OR	DR	REB	AST	PF			DQ	ST	TO	BLK
Nolan	33	33	1213	184	462	0.398	28	90	0.311	128	160	0.800	31	125	156	121	64	0	55	100	14	524	15.9
Ford	33	33	923	120	279	0.430	0	0	0.000	73	150	0.487	113	209	322	26	143	6	33	69	46	313	9.5
Smith	13	9	394	40	107	0.374	18	55	0.327	26	34	0.765	11	17	28	26	27	0	5	17	3	124	9.5
Riley	33	33	855	100	267	0.375	3	12	0.250	48	60	0.800	43	113	156	39	131	4	23	68	46	251	7.6
Pierson	23	0	444	55	126	0.437	1	1	1.000	67	96	0.698	27	35	62	21	54	0	14	42	6	178	7.7
Braxton	33	2	455	97	210	0.462	0	1	0.000	33	60	0.550	42	58	100	14	78	0	18	52	13	227	6.9
Cash	21	21	458	48	126	0.381	2	10	0.200	21	32	0.656	42	46	88	43	44	1	12	47	6	119	5.7
Jones	21	0	329	46	113	0.407	18	37	0.486	15	19	0.789	8	23	31	23	42	0	13	23	2	125	6.0
Powell	29	21	671	62	142	0.437	0	2	0.000	39	65	0.600	25	55	80	77	62	0	29	51	4	163	5.6
Walker	12	11	241	25	52	0.481	0	0	0.000	9	12	0.750	16	31	47	13	15	0	6	16	10	59	4.9
Farris	34	1	444	25	73	0.342	0	0	0.000	33	54	0.611	31	53	84	19	55	0	8	43	1	83	2.4
Lambert	12	5	152	14	45	0.311	1	7	0.143	4	5	0.800	2	15	17	21	11	0	8	24	1	33	2.8
Ivey	12	0	102	5	23	0.217	3	12	0.250	1	1	1.000	5	7	12	10	14	0	6	5	0	14	1.2
Stinson	18	1	102	8	23	0.348	2	10	0.200	4	6	0.667	6	6	12	13	6	0	3	4	0	22	1.2
Thomas	17	0	133	2	12	0.167	0	1	0.000	8	20	0.400	10	10	20	8	15	0	8	3	3	12	0.7
<b>SHOCK</b>	<b>34</b>		<b>6925</b>	<b>831</b>	<b>2060</b>	<b>0.403</b>	<b>76</b>	<b>238</b>	<b>0.319</b>	<b>509</b>	<b>774</b>	<b>0.658</b>	<b>412</b>	<b>803</b>	<b>1215</b>	<b>474</b>	<b>761</b>	<b>1</b>	<b>241</b>	<b>571</b>	<b>155</b>	<b>2247</b>	<b>66.1</b>
<b>OPPONENTS</b>	<b>34</b>		<b>6925</b>	<b>784</b>	<b>1945</b>	<b>0.403</b>	<b>154</b>	<b>456</b>	<b>0.338</b>	<b>565</b>	<b>754</b>	<b>0.749</b>	<b>273</b>	<b>745</b>	<b>1018</b>	<b>473</b>	<b>744</b>	<b>1</b>	<b>272</b>	<b>520</b>	<b>136</b>	<b>2287</b>	<b>67.3</b>

## 2005 GAME-BY-GAME RESULTS

DATE	OPPONENT	W/L	TEAM/OPP	HOME	ROAD	TOTAL	HIGH SCORING	HIGH REBOUNDS	HIGH ASSISTS	OPPONENT HIGH SCORING	ATTENDANCE
May 21	CONNECTICUT	W	78-67	1-0	0-0	1-0	Braxton-18	Nolan-10	Nolan-11	McWilliams-Franklin-25	9245
May 22	@ New York	W	78-71	1-0	1-0	2-0	Nolan-17	Ford-18	Walker-3	Hammon-24	12543
May 24	San Antonio	W	74-65	2-0	1-0	3-0	Ford-15	Ford-12	Nolan-10	Thomas-Palmer-Daniel-16	5635
Jun 3	New York	W	68-66(OT)	3-0	1-0	4-0	Nolan-34	Ford-10	Powell-3	Robinson-13	8314
Jun 8	SEATTLE	L	61-76	3-1	1-0	4-1	Nolan-23	Ford-11	Nolan-4	Burse-18	5841
Jun 10	CHARLOTTE	W	69-55	4-1	1-0	5-1	Ford-Powell-12	Ford-10	Nolan-7	Miller-Sam-8	8405
Jun 12	@ New York	L	69-72	4-1	1-1	5-2	Ford-17	Ford-11	Nolan-Powell-2	Johnson-21	8789
Jun 15	@ Indiana	L	79-84(OT)	4-1	1-2	5-3	Nolan-32	Thomas-6	Powell-7	White-Catchings-20	7815
Jun 18	@ Connecticut	L	63-73	4-1	1-3	5-4	Jones-11	Walker-10	3 Tied with-2	Sales-17	7427
Jun 24	WASHINGTON	L	55-69	4-2	1-3	5-5	Nolan-16	4 Tied with-6	Powell-4	Johnson-15	8497
Jun 26	Los Angeles	W	79-73	5-2	1-3	6-5	Nolan-22	Ford-15	Powell-7	Whitmore-19	9135
Jul 1	SACRAMENTO	L	63-80	5-3	1-3	6-6	Pierson-22	Ford-12	Powell-6	Powell-17	10923
Jul 5	HOUSTON	L	66-75	5-4	1-3	6-7	Braxton-20	Braxton-8	Jones-Nolan-4	Swoopes-22	9945
Jul 7	@ Washington	W	76-62	5-4	2-3	7-7	Ford-15	Ford-18	Ford-Cash-4	Melvin-14	10910
Jul 13	@ Minnesota	L	61-71	5-4	2-4	7-8	Nolan-13	Riley-Nolan-6	Nolan-5	Abrosimova-22	12891
Jul 15	@ Indiana	L	57-62	5-4	2-5	7-9	Nolan-19	Ford-9	Nolan-3	Catchings-20	8507
Jul 17	INDIANA	L	58-59	5-5	2-5	7-10	Ford-18	Braxton-Nolan-8	Lambert-5	Catchings-21	9627
Jul 20	CONNECTICUT	W	66-57	6-5	2-5	8-10	Jones-Nolan-14	Ford-12	Riley-3	Sales-17	14932
Jul 23	@ Seattle	L	71-74	6-5	2-6	8-11	Nolan-22	Ford-16	Nolan-6	Jackson-21	8819
Jul 24	@ Sacramento	L	51-91	6-5	2-7	8-12	Braxton-11	Ford-8	Cash-5	Powell-25	7297
Jul 30	@ Connecticut	W	75-66	6-5	3-7	9-12	Nolan-19	Ford-13	Powell-5	Dydek-16	8401
Jul 31	PHOENIX	W	66-63	7-5	3-7	10-12	Braxton-16	Ford-10	Smith-3	DeForge-20	11130
Aug 2	@ Houston	L	61-62	7-5	3-8	10-13	Nolan-23	Nolan-10	Nolan-5	Swoopes-17	5225
Aug 6	@ Charlotte	L	73-82(2OT)	7-5	3-9	10-14	Nolan-20	Ford-14	Powell-4	Sam-26	5696
Aug 7	New York	W	72-67	8-5	3-9	11-14	Nolan-20	Cash-12	Nolan-Smith-4	Hammon-18	8941
Aug 9	CHARLOTTE	W	71-64	9-5	3-9	12-14	Smith-21	Ford-9	Cash-Powell-2	Smith-25	6303
Aug 11	MINNESOTA	W	72-66(OT)	10-5	3-9	13-14	Smith-13	Ford-13	Cash-3	Abrosimova-18	8845
Aug 13	@ San Antonio	W	60-59	10-5	4-9	14-14	Riley-20	Powell-6	Nolan-6	Ferdinand-21	6646
Aug 16	@ Phoenix	L	51-58	10-5	4-10	14-15	Smith-11	Cash-Riley-8	Nolan-4	DeForge-Stepanova-14	6239
Aug 19	@ Los Angeles	L	67-74	10-5	4-11	14-16	Nolan-21	Riley-9	Cash-Smith-4	Leslie-24	8324
Aug 21	WASHINGTON	W	66-52	11-5	4-11	15-16	Nolan-18	Ford-11	Nolan-6	Beard-20	11735
Aug 23	@ Charlotte	L	49-56	11-5	4-12	15-17	Nolan-14	Ford-16	Nolan-4	Miller-Sam-12	4036
Aug 25	INDIANA	W	55-40	12-5	4-12	16-17	Ford-14	Ford-10	Nolan-5	Catchings-13	11903
Aug 27	@ Washington	L	67-76	12-5	4-13	16-18	Pierson-20	Farris-10	Lambert-6	Koehn-Milton-Jones-15	9011

# 2005 PLAYOFFS IN REVIEW

## 2005 SHOCK CUMULATIVE PLAYOFF STATS

PLAYER				FIELD GOALS			3-POINT FG			FREE THROWS			REBOUNDS								PTS	AVG	
	G	GS	MIN	FGM	FGA	PCT	3P	3PA	PCT	FTM	FTA	PCT	OR	DR	REB	AST	PF	DQ	ST	TO			BLK
Nolan	2	2	79	15	37	0.405	1	4	0.250	6	7	0.857	1	7	8	7	4	0	2	6	2	37	18.5
Smith	2	2	67	7	26	0.269	2	10	0.200	5	5	1.000	2	4	6	1	5	0	2	2	0	21	10.5
Ford	2	2	49	8	18	0.444	0	0	0	3	5	0.600	7	7	14	2	11	1	1	3	2	19	9.5
Riley	2	2	54	7	17	0.412	3	3	1.000	0	0	0	3	8	11	0	10	1	1	5	2	17	8.5
Cash	2	2	51	4	13	0.308	0	1	0	8	11	0.727	5	4	9	7	4	0	3	4	2	16	8.0
Braxton	2	0	36	5	18	0.278	0	0	0	5	6	0.833	4	3	7	2	5	0	0	3	0	15	7.5
Pierson	2	0	20	2	5	0.400	0	0	0	0	2	0	3	3	6	0	5	0	1	0	0	4	2.0
Powell	2	0	32	0	0	0	0	0	0	0	0	0	2	5	7	5	5	0	3	2	0	0	0
Farris	2	0	12	0	1	0	0	0	0	0	0	0	1	1	0	0	0	0	0	0	0	0	0
<b>SHOCK</b>	<b>2</b>	<b>2</b>	<b>400</b>	<b>48</b>	<b>135</b>	<b>0.356</b>	<b>6</b>	<b>18</b>	<b>0.333</b>	<b>27</b>	<b>36</b>	<b>0.750</b>	<b>27</b>	<b>42</b>	<b>69</b>	<b>24</b>	<b>49</b>	<b>0</b>	<b>13</b>	<b>25</b>	<b>8</b>	<b>129</b>	<b>64.5</b>
<b>OPPONENTS</b>	<b>2</b>		<b>400</b>	<b>46</b>	<b>108</b>	<b>0.426</b>	<b>12</b>	<b>30</b>	<b>0.400</b>	<b>44</b>	<b>59</b>	<b>0.746</b>	<b>18</b>	<b>48</b>	<b>66</b>	<b>24</b>	<b>34</b>	<b>0</b>	<b>13</b>	<b>24</b>	<b>10</b>	<b>148</b>	<b>74.0</b>

## 2005 PLAYOFF GAME-BY-GAME RESULTS

DATE	OPPONENT	W/L	TEAM/OPP	HOME	ROAD	TOTAL	HIGH SCORING	HIGH REBOUNDS	HIGH ASSISTS	OPPONENT HIGH SCORING	ATTENDANCE
Aug 31	CONNECTICUT	L	62-73	0-1	0-0	0-1	Nolan-14	Riley-8	Nolan-5	Sales-19	5930
Sept 2	@ Connecticut	L	67-75	0-1	0-1	0-2	Nolan-23	Ford-8	Powell-5	Whalen-27	8167





# 2004 SEASON IN REVIEW

## 2004 SHOCK CUMULATIVE STATS

PLAYER	G	GS	MIN	FIELD GOALS			3-POINT FG			FREE THROWS			REBOUNDS			AST	PF	DQ	ST	TO	BLK	PTS	AVG
				FGM	FGA	PCT	3P	3PA	PCT	FTM	FTA	PCT	OR	DR	REB								
Cash	32	32	1105	180	384	.469	8	23	.348	158	219	.721	78	130	208	135	84	0	44	81	29	526	16.4
Nolan	34	34	1138	166	435	.382	33	114	.289	99	124	.798	29	105	134	112	75	1	66	90	12	464	13.6
Riley	34	34	1037	153	343	.446	1	2	.500	71	87	.816	68	131	199	50	121	2	31	82	53	378	11.1
Ford	31	31	912	118	287	.411	0	0	---	93	158	.589	104	193	297	34	118	3	41	54	25	329	10.6
M. Jones	33	2	517	76	205	.371	4	15	.267	24	32	.750	23	46	69	21	41	0	19	26	2	180	5.5
Farris	26	0	422	41	80	.513	0	0	---	36	54	.667	28	33	61	7	46	0	8	26	2	118	4.5
Powell	30	26	760	52	138	.377	0	0	---	29	50	.580	31	53	84	134	67	0	36	61	8	133	4.4
C. Jones	31	8	397	37	103	.359	8	32	.250	25	31	.806	8	26	34	45	41	0	18	40	5	107	3.5
Tillis	31	1	287	35	74	.473	6	18	.333	7	12	.583	13	26	39	13	23	0	9	23	8	83	2.7
Sanchez	10	0	62	4	14	.429	2	5	.400	8	11	.727	3	2	5	3	6	0	2	11	0	22	2.2
Walker	18	1	148	8	28	.286	0	0	---	2	6	.333	10	16	26	6	13	0	1	5	4	18	1.0
Cross	5	0	15	0	0	---	0	0	---	3	4	.750	0	1	1	1	1	0	0	2	0	3	0.6
Stephens	7	1	36	2	6	.333	0	0	---	0	2	.000	2	7	9	3	7	0	0	2	0	4	0.6
Carter	2	0	13	0	0	---	0	0	---	1	2	.500	0	4	4	0	5	0	2	3	0	1	0.5
Thomas	1	0	1	0	0	---	0	0	---	0	0	---	0	0	0	0	0	0	0	0	0	0	0.0
<b>SHOCK</b>	<b>34</b>		<b>6850</b>	<b>874</b>	<b>2097</b>	<b>.417</b>	<b>62</b>	<b>209</b>	<b>.297</b>	<b>556</b>	<b>792</b>	<b>.702</b>	<b>397</b>	<b>773</b>	<b>1170</b>	<b>564</b>	<b>648</b>	<b>6</b>	<b>277</b>	<b>513</b>	<b>148</b>	<b>2366</b>	<b>69.6</b>
<b>OPPONENTS</b>	<b>34</b>		<b>6850</b>	<b>860</b>	<b>2098</b>	<b>.410</b>	<b>191</b>	<b>533</b>	<b>.358</b>	<b>470</b>	<b>609</b>	<b>.772</b>	<b>325</b>	<b>730</b>	<b>1055</b>	<b>515</b>	<b>728</b>	<b>12</b>	<b>289</b>	<b>496</b>	<b>131</b>	<b>2381</b>	<b>70.0</b>

## 2004 GAME-BY-GAME RESULTS

DATE	OPPONENT	W/L	TEAM/OPP	HOME	ROAD	TOTAL	HIGH SCORING	HIGH REBOUNDS	HIGH ASSISTS	OPPONENT HIGH SCORING	ATTENDANCE
May 22	@ San Antonio	W	73-60	0-0	1-0	1-0	Ford-21	Ford-22	Nolan-9	Johnson-16	10506
May 26	@ New York	L	52-64	0-0	1-1	1-1	Ford-12	Ford-14	Powell-4	Phillips, Robinson-13	8710
May 29	Los Angeles	L	60-63	0-1	1-1	1-2	Cash-17	Ford-16	Nolan-6	Teasley-15	12841
Jun 2	WASHINGTON	L	63-65	0-2	1-1	1-3	Nolan-14	Ford-11	Powell-6	Beard, Holdsclaw-16	9687
Jun 6	@ Connecticut	W	74-73	0-2	2-1	2-3	Cash-20	Ford-12	Nolan-5	McWilliams-Franklin-17	7028
Jun 9	@ Indiana	W	83-79	0-2	3-1	3-3	Nolan-29	3 Tied with 6	Cash-9	Miller-20	6665
Jun 11	@ Washington	W	74-60	0-2	4-1	4-3	Nolan-19	Ford-10	3 Tied with-5	Holdsclaw-20	13423
Jun 12	INDIANA	W	72-68	1-2	4-1	5-3	Riley-26	Riley-8	Powell-7	Williams-19	8772
Jun 19	@ Sacramento	W	84-74	1-2	5-1	6-3	Cash-29	Riley-6	Powell-8	Smith-21	8065
Jun 22	WASHINGTON	L	72-78	1-3	5-1	6-4	Cash-23	Riley-9	Cash-5	Holdsclaw-27	7323
Jun 23	@ Charlotte	W	65-60	1-3	6-1	7-4	Nolan-17	Cash-9	Powell-6	Stinson-16	3488
Jun 25	@ Connecticut	L	67-71(OT)	1-3	6-2	7-5	Cash-22	Cash, Riley-8	Nolan-6	Sales-22	6702
Jun 27	CONNECTICUT	L	72-74	1-4	6-2	7-6	Cash-20	Ford-10	Powell-10	Sales-19	8381
Jun 29	INDIANA	L	68-69	1-5	6-2	7-7	Cash-17	Riley-7	3 Tied with-3	Catchings-19	6542
Jul 3	@ Minnesota	L	70-78	1-5	6-3	7-8	Jones-16	Ford-10	Nolan-6	Smith-27	4786
Jul 6	HOUSTON	W	82-63	2-5	6-3	8-8	Cash-19	Cash-11	Cash-8	Snow, Snow-13	7915
Jul 10	SEATTLE	W	70-65	3-5	6-3	9-8	Nolan-21	Cash-9	Cash-6	Bird-21	10741
Jul 12	SACRAMENTO	L	51-67	3-6	6-3	9-9	Riley, Nolan-11	Nolan-10	Nolan-4	Bolton-11	8852
Jul 15	@ Houston	L	61-97	3-6	6-4	9-10	Nolan-16	Ford-8	Cash-4	Thompson-33	9409
Jul 16	@ Indiana	L	73-85	3-6	6-5	9-11	Nolan-20	Cash-8	Jones-6	Jackson, Catchings-19	7848
Jul 18	San Antonio	W	77-71	4-6	6-5	10-11	Riley-21	Ford-14	Powell-9	Johnson-25	7232
Jul 21	CONNECTICUT	L	68-78	4-7	6-5	10-12	Nolan-20	Ford-12	Cash-5	McWilliams-Franklin-17	13891
Jul 23	CHARLOTTE	W	63-53	5-7	6-5	11-12	Cash, Riley-16	Cash-14	Cash-6	Staley-12	8417
Jul 24	@ New York	L	69-78	5-7	6-6	11-13	Cash-21	Riley-13	Cash-4	Baranova-21	5945
Jul 28	@ Washington	W	73-65	5-7	7-6	12-13	Cash-20	Riley-13	Cash, Powell-5	Beard-20	11463
Jul 30	New York	W	88-79	6-7	7-6	13-13	Ford-19	Ford, Riley-9	Cash, Powell-7	Hammon, Baranova-12	9453
Aug 1	MINNESOTA	L	58-59	6-8	7-6	13-14	Cash-16	Ford-13	Ford-13	Abrismova-12	10568
Sept 1	PHOENIX	L	58-63	6-9	7-6	13-15	Nolan-20	Cash-8	Powell-7	Pierson, DeForge-16	8733
Sept 4	@ Charlotte	W	66-58	6-9	8-6	14-15	Cash-17	Ford-14	Cash-9	Staley, Smith, Taylor-16	7836
Sept 8	@ Seattle	L	67-86	6-9	8-7	14-16	Ford-16	Ford-10	Cash, Nolan-3	Bird-23	6862
Sept 9	@ Los Angeles	L	63-81	6-9	8-8	14-17	Cash-19	Ford-11	Ford, Cash-4	Leslie-29	9368
Sept 11	@ Phoenix	W	80-72	6-9	9-8	15-17	Nolan-16	Ford-8	3 Tied with-2	Taylor-23	8116
Sept 14	New York	W	82-71(OT)	7-9	9-8	16-17	Ford-20	Ford-13	Powell-7	Robinson, Hammon-14	7077
Sept 19	CHARLOTTE	W	68-54	8-9	9-8	17-17	Ford, Farris-15	Ford-8	Powell-7	Feaster-12	14435



# 2004 PLAYOFFS IN REVIEW

## 2004 SHOCK CUMULATIVE PLAYOFF STATS

PLAYER				FIELD GOALS			3-POINT FG			FREE THROWS			REBOUNDS						PTS	AVG			
	G	GS	MIN	FGM	FGA	PCT	3P	3PA	PCT	FTM	FTA	PCT	OR	DR	REB	AST	PF	DQ			ST	TO	BLK
Nolan	3	3	119	18	45	.400	4	13	.308	14	15	.933	3	11	14	7	5	0	5	10	0	54	18.0
Ford	3	3	111	17	38	.447	0	0	---	14	22	.636	5	27	32	1	3	0	4	8	7	48	16.0
Riley	3	3	95	9	21	.429	0	0	---	11	15	.733	7	8	15	9	9	0	2	2	6	29	9.7
M. Jones	3	1	61	11	26	.423	0	1	.000	1	1	1.000	3	9	12	2	8	0	4	2	0	23	7.7
Powell	3	3	97	7	14	.500	0	0	---	9	17	.529	4	2	6	21	7	0	10	8	0	23	7.7
Farris	3	2	78	6	17	.353	0	0	---	6	8	.750	8	7	15	2	5	0	1	5	0	18	6.0
C. Jones	2	0	10	1	4	.250	0	0	---	0	0	---	0	0	0	1	2	0	0	1	0	2	1.0
Thomas	3	0	7	1	1	1.000	1	1	1.000	0	0	---	0	1	1	0	1	0	1	0	0	3	1.0
Tillis	3	0	18	1	1	1.000	0	0	---	0	0	---	0	1	1	1	3	0	0	1	0	2	0.7
Walker	2	0	4	0	0	---	0	0	---	0	0	---	0	0	1	1	0	0	1	0	0	0	0.0
<b>SHOCK</b>	<b>3</b>		<b>600</b>	<b>71</b>	<b>167</b>	<b>.425</b>	<b>5</b>	<b>15</b>	<b>.333</b>	<b>55</b>	<b>78</b>	<b>.705</b>	<b>30</b>	<b>66</b>	<b>96</b>	<b>45</b>	<b>44</b>	<b>0</b>	<b>27</b>	<b>41</b>	<b>13</b>	<b>202</b>	<b>67.3</b>
<b>LIBERTY</b>	<b>3</b>		<b>600</b>	<b>78</b>	<b>181</b>	<b>.431</b>	<b>29</b>	<b>74</b>	<b>.392</b>	<b>22</b>	<b>31</b>	<b>.710</b>	<b>29</b>	<b>52</b>	<b>81</b>	<b>50</b>	<b>62</b>	<b>1</b>	<b>20</b>	<b>42</b>	<b>11</b>	<b>207</b>	<b>69.0</b>

## 2004 PLAYOFF GAME-BY-GAME RESULTS

DATE	OPPONENT	W/L	TEAM/OPP	HOME	ROAD	TOTAL	HIGH SCORING	HIGH REBOUNDS	HIGH ASSISTS	OPPONENT HIGH SCORING	ATTENDANCE
Sept 24	New York	L	62-75	0-1	0-0	0-1	Nolan-20	Ford-14	Nolan-4	Baranova-17	9,614
Sept 26	New York	W	76-66	0-1	1-0	1-1	Ford-21	Farris, Ford-9	Powell-9	Frett-20	11,337
Sept 28	New York	L	64-66	0-1	1-1	1-2	Nolan-16	Ford-9	Powell-9	Hammon-20	9,785





# 2003 SEASON IN REVIEW

## 2003 SHOCK CUMULATIVE STATS

PLAYER	G	GS	MIN	FIELD GOALS			3-POINT FG			FREE THROWS			REBOUNDS			PF	DQ	ST	TO	BLK	PTS	AVG	
				FGM	FGA	PCT	3P	3PA	PCT	FTM	FTA	PCT	OR	DR	REB								
Cash	33	33	1097	195	430	.453	12	40	.300	146	214	.682	65	128	193	119	76	0	43	108	23	548	16.6
Nolan	32	32	954	136	312	.436	48	114	.421	76	96	.792	12	95	107	83	65	0	41	69	14	396	12.4
Ford	32	32	956	128	270	.474	0	0	---	88	129	.682	99	235	334	27	109	1	32	79	31	344	10.8
Riley	34	34	995	115	231	.498	0	0	---	97	127	.764	59	142	201	64	128	2	25	82	58	327	9.6
Holland-Corn	34	2	694	107	232	.461	50	124	.403	48	63	.762	12	45	57	63	26	0	36	59	3	312	9.2
Powell	33	33	938	105	233	.451	7	20	.350	79	106	.745	43	65	106	129	65	0	45	79	9	296	9.0
Farris	34	0	522	43	99	.434	0	0	---	41	63	.651	29	53	82	23	62	0	10	41	4	127	3.7
Lambert	27	1	187	24	66	.364	7	16	.438	32	41	.780	10	18	28	14	15	0	5	29	0	87	3.2
Thomas (TOT)	30	1	269	20	62	.323	7	27	.259	14	27	.519	15	28	43	15	24	0	20	16	9	61	2.0
Thomas (DET)	11	0	82	5	16	.313	1	5	.200	4	11	.364	5	11	16	5	10	0	9	6	1	15	1.4
Ndiaye-Diatta	11	2	70	10	21	.476	0	0	---	0	2	.000	5	9	14	1	3	0	3	9	1	20	1.8
Walker	34	1	271	24	70	.343	0	0	---	8	21	.381	34	37	71	10	33	0	10	19	11	56	1.6
Moore	15	0	66	8	16	.500	0	4	.000	5	6	.833	3	6	9	4	5	0	4	6	2	21	1.4
Ujhelyi	14	0	68	2	8	.250	0	0	---	0	3	.000	3	9	12	3	8	0	0	10	1	4	0.3
<b>TEAM</b>	<b>34</b>		<b>6900</b>	<b>902</b>	<b>2004</b>	<b>.450</b>	<b>125</b>	<b>323</b>	<b>.387</b>	<b>624</b>	<b>882</b>	<b>.707</b>	<b>379</b>	<b>851</b>	<b>1230</b>	<b>545</b>	<b>605</b>	<b>3</b>	<b>263</b>	<b>608</b>	<b>158</b>	<b>2553</b>	<b>75.1</b>
<b>OPPONENTS</b>	<b>34</b>		<b>6900</b>	<b>911</b>	<b>2286</b>	<b>.399</b>	<b>161</b>	<b>541</b>	<b>.298</b>	<b>412</b>	<b>556</b>	<b>.741</b>	<b>390</b>	<b>674</b>	<b>1064</b>	<b>504</b>	<b>774</b>	<b>5</b>	<b>309</b>	<b>497</b>	<b>129</b>	<b>2395</b>	<b>70.4</b>

## 2003 GAME-BY-GAME RESULTS

DATE	OPPONENT	W/L	TEAM/OPP	HOME	ROAD	TOTAL	HIGH SCORING	HIGH REBOUNDS	HIGH ASSISTS	OPPONENT HIGH SCORING	ATTENDANCE
May 31	CHARLOTTE	L	67-70	0-1	0-0	0-1	Cash, Ford-16	Cash-10	Powell-5	McKiver-15	8,435
Jun 5	CONNECTICUT	W	103-89	1-1	0-0	1-1	Cash-23	Ford-12	Powell-6	S. Johnson-24	12,414
Jun 7	@ San Antonio	W	74-55	1-1	1-0	2-1	Holland-Corn-13	Ford-12	Riley-5	Ferdinand-16	8,584
Jun 14	@ Washington	W	93-56	1-1	2-0	3-1	Cash-19	Ford-9	Cash-6	Jones-14	16,589
Jun 17	Los Angeles	W	87-78(OT)	2-1	2-0	4-1	Cash-20	Ford-15	Powell-6	Dixon-22	5,411
Jun 20	New York	W	88-83	3-1	2-0	5-1	Riley, Nolan-18	Cash, Ford-8	Cash-6	Robinson-22	8,014
Jun 22	@ Connecticut	W	82-73(OT)	3-1	3-0	6-1	Cash-22	Ford-21	Powell-5	McWilliams-Franklin-28	5,311
Jun 24	INDIANA	W	68-60	4-1	3-0	7-1	Cash, Nolan-21	Ford-7	Cash-6	Jones-17	3,532
Jun 27	@ New York	W	75-69	4-1	4-0	8-1	Nolan-20	Riley-8	Nolan, Powell, Riley-4	Baranova-20	11,110
Jun 28	PHOENIX	L	65-68	4-2	4-0	8-2	Nolan-14	Ford-10	Riley-5	Williams-20	6,928
Jul 1	San Antonio	W	99-88	5-2	4-0	9-2	Cash-26	Ford-15	Holland, Corn-3	Ferdinand-26	4,232
Jul 3	CHARLOTTE	L	79-92	5-3	4-0	9-3	Ford-19	Ford-12	Powell, Riley-3	Enis-29	6,511
Jul 6	@ Indiana	L	54-85	5-3	4-1	9-4	Ford-10	Ford-10	Powell-4	Catchings-17	6,765
Jul 8	CONNECTICUT	W	66-50	6-3	4-1	10-4	Cash-13	Nolan, Cash-7	Cash, Nolan-3	Sales-15	7,812
Jul 10	@ Charlotte	L	58-65	6-3	4-2	10-5	Ford-20	Ford-14	Powell-7	Sutton-Brown-17	5,620
Jul 16	@ Indiana	W	70-68	6-3	5-2	11-5	Nolan-27	Ford-10	Powell-8	Catchings-22	7,232
Jul 18	SEATTLE	W	74-61	7-3	5-2	12-5	Powell-16	Ford-11	Cash-4	Jackson-23	6,923
Jul 19	@ Cleveland	W	58-57	7-3	6-2	13-5	Cash-14	Ford-15	Cash, Powell, Nolan-3	Melvin, Taylor, Jones-12	7,209
Jul 22	CLEVELAND	W	74-71	8-3	6-2	14-5	Cash, Ford, Riley-14	Ford-14	Cash-6	Thomas-17	11,105
Jul 24	@ Charlotte	L	61-67	8-3	6-3	14-6	Riley-16	Riley-16	Nolan-4	Feaster-18	9,589
Jul 27	WASHINGTON	W	81-71	9-3	6-3	15-6	Cash-25	Ford-14	Cash-5	Holdsclaw-27	6,964
Jul 29	@ Cleveland	W	77-68	9-3	7-3	16-6	Cash-24	Cash-24	Riley, Powell, Farris-3	Nolan, Taylor-6	5,009
Aug 1	@ New York	W	62-60	9-3	8-3	17-6	Cash-18	Ford-12	Holland-Corn-6	Phillips, Johnson-15	12,287
Aug 2	INDIANA	W	72-58	10-3	8-3	18-6	Cash-15	Ford-8	Nolan, Powell-4	Catchings-20	10,335
Aug 5	@ Connecticut	W	78-61	10-3	9-3	19-6	Cash-20	Ford-12	Nolan, Holland-Corn-4	Douglas-14	6,151
Aug 6	@ Washington	L	81-92	10-3	9-4	19-7	Holland-Corn-23	Cash-9	Powell-8	Holdsclaw-26	11,341
Aug 8	HOUSTON	L	56-66	10-4	9-4	19-8	Cash-11	Riley-6	Cash-4	Snow-19	10,531
Aug 10	New York	W	90-87(OT)	11-4	9-4	20-8	Nolan-26	Riley-9	Powell-5	Johnson-23	8,514
Aug 13	@ Phoenix	W	78-76	11-4	10-4	21-8	Nolan-20	Ford-15	Four with 3	DeForge-21	7,132
Aug 15	@ Sacramento	L	63-75	11-4	10-5	21-9	Cash-19	Riley-11	Nolan-4	Smith-20	8,766
Aug 17	@ Seattle	W	95-86	11-4	11-5	22-9	Nolan-18	Riley-11	Cash-6	Jackson-23	7,590
Aug 21	CLEVELAND	W	71-56	12-4	11-5	23-9	Cash-20	Ford-11	Powell-6	Melvin-14	9,132
Aug 23	@ Washington	W	86-77(OT)	12-4	12-5	24-9	Holland-Corn-19	Ford-13	Powell-8	Edwards-19	12,747
Aug 25	WASHINGTON	W	68-60	13-4	12-5	25-9	Walker-14	Walker-11	Holland-Corn-5	Miller-15	6,854

# 2003 PLAYOFFS IN REVIEW

## 2003 SHOCK CUMULATIVE PLAYOFF STATS

PLAYER	G	GS	MIN	FIELD GOALS			3-POINT FG			FREE THROWS			REBOUNDS				PF	DQ	ST	TO	BLK	PTS	AVG
				FGM	FGA	PCT	3P	3PA	PCT	FTM	FTA	PCT	OR	DR	REB	AST							
Cash	8	8	289	43	104	.413	2	10	.200	42	52	.808	24	27	51	35	21	0	4	28	5	130	16.3
Nolan	8	8	257	44	96	.458	21	47	.447	15	16	.938	4	25	29	21	21	0	10	13	2	124	15.5
Riley	8	8	258	41	106	.387	0	0	---	21	26	.808	15	34	49	20	26	0	5	13	20	103	12.9
Ford	8	8	232	24	74	.324	0	0	---	19	23	.826	25	55	80	4	30	0	11	10	6	67	8.4
Holland-Corn	8	0	155	21	53	.396	15	32	.469	8	10	.800	2	10	12	15	7	0	10	12	0	65	8.1
Powell	8	8	219	16	46	.348	2	10	.200	7	11	.636	6	24	30	38	17	0	7	13	4	41	5.1
Farris	8	0	133	10	25	.400	0	1	.000	11	17	.647	8	12	20	4	14	0	1	10	0	31	3.9
Walker	4	0	24	1	5	.200	0	0	---	3	3	1.000	3	3	6	0	0	0	4	1	1	5	1.3
Lambert	7	0	14	2	6	.333	1	3	.333	0	0	---	0	2	2	1	3	0	0	4	0	5	0.7
Ndiaye-Diatta	2	0	6	0	0	---	0	0	---	1	2	.500	0	0	0	1	1	0	0	0	0	1	0.5
Thomas	4	0	13	0	1	.000	0	0	---	0	0	---	0	3	3	0	1	0	1	1	0	0	0.0
<b>TEAM</b>	<b>8</b>		<b>1600</b>	<b>202</b>	<b>516</b>	<b>.391</b>	<b>41</b>	<b>103</b>	<b>.398</b>	<b>127</b>	<b>160</b>	<b>.794</b>	<b>87</b>	<b>195</b>	<b>282</b>	<b>139</b>	<b>141</b>	<b>0</b>	<b>53</b>	<b>109</b>	<b>38</b>	<b>572</b>	<b>71.5</b>
<b>OPPONENTS</b>	<b>8</b>		<b>1600</b>	<b>195</b>	<b>491</b>	<b>.397</b>	<b>35</b>	<b>120</b>	<b>.292</b>	<b>128</b>	<b>157</b>	<b>.815</b>	<b>64</b>	<b>193</b>	<b>257</b>	<b>124</b>	<b>163</b>	<b>1</b>	<b>57</b>	<b>90</b>	<b>35</b>	<b>553</b>	<b>69.1</b>

## 2003 PLAYOFF GAME-BY-GAME RESULTS

DATE	OPPONENT	W/L	TEAM/OPP	HOME	ROAD	TOTAL	HIGH SCORING	HIGH REBOUNDS	HIGH ASSISTS	OPPONENT HIGH SCORING	ATTENDANCE
Aug 29	Cleveland	W	76-74	0-0	1-0	1-0	Cash-26	Riley-9	Cash, Riley-4	Melvin-21	8,430
Aug 31	Cleveland	L	59-66	0-1	1-0	1-1	Cash-17	Ford-11	Powell-6	Thomas-16	7,223
Sept 2	Cleveland	W	77-63	1-1	1-0	2-1	Nolan-26	Ford-15	Powell-9	Melvin-19	6,014
Sept 5	Connecticut	W	73-63	1-1	2-0	3-1	Riley-17	Riley-8	Powell-7	Sales-22	7,101
Sept 7	Connecticut	W	62-61	2-1	2-0	4-1	Cash-20	Ford-14	Cash-6	McWilliams-17	13,635
Sept 12	Los Angeles	L	63-75	2-1	2-1	4-2	Cash-16	Ford-12	Cash-4	Leslie-23	10,264
Sept 14	Los Angeles	W	62-61	3-1	2-1	5-2	Holland-Corn-16	Powell-8	Riley-5	Milton, Leslie-18	17,846
Sept 16	Los Angeles	W	83-78	4-1	2-1	6-2	Riley-27	Cash-12	Cash-9	Mabika-29	22,076





# 2002 SEASON IN REVIEW

## 2002 SHOCK CUMULATIVE STATS

PLAYER	G	GS	MIN	FIELD GOALS			3-POINT FG			FREE THROWS			REBOUNDS			DQ	ST	TO	BLK	PTS	AVG		
				FGM	FGA	PCT	3P	3PA	PCT	FTM	FTA	PCT	OR	DR	REB							AST	PF
Cash	32	32	1079	144	353	.408	13	63	.206	173	227	.762	77	145	222	86	85	0	37	100	31	474	14.8
Nolan	32	32	804	103	248	.415	42	114	.368	29	36	.806	17	70	87	62	74	1	27	61	12	277	8.7
Ndiaye-Diatta	32	32	776	126	270	.467	0	2	.000	23	39	.590	44	118	162	39	65	0	17	58	12	275	8.6
Powell (TOT)	30	14	705	89	220	.405	8	33	.242	50	66	.758	33	62	95	90	50	0	43	71	12	236	7.9
Powell (DET)	15	13	397	54	121	.446	6	22	.273	34	40	.850	26	37	63	60	19	0	23	41	8	148	9.9
Canty	28	12	625	52	154	.338	1	5	.200	55	76	.724	24	45	69	83	59	0	21	56	4	160	5.7
Walker	32	0	548	63	167	.377	2	9	.222	34	49	.694	56	62	118	17	56	0	12	29	34	162	5.1
Farris	32	16	564	49	117	.419	0	1	.000	45	61	.738	29	65	94	16	62	0	12	38	9	143	4.5
Brown	28	7	549	43	131	.328	6	12	.500	23	32	.719	29	53	82	58	73	0	25	60	7	115	4.1
Santos	12	0	169	16	42	.381	0	0	---	12	20	.600	12	20	32	7	20	0	3	14	9	44	3.7
Williams	27	0	177	30	101	.297	13	54	.241	0	5	.000	7	12	19	4	15	0	4	14	0	73	2.7
Clinesmith	12	0	105	8	21	.381	6	15	.400	5	6	.833	1	4	5	17	6	0	1	6	1	27	2.3
Chapman	19	0	119	10	27	.370	0	1	.000	2	3	.667	11	15	26	0	20	0	3	8	2	22	1.2
<b>SHOCK</b>	<b>32</b>	<b>32</b>	<b>6450</b>	<b>766</b>	<b>1919</b>	<b>.399</b>	<b>110</b>	<b>364</b>	<b>.302</b>	<b>472</b>	<b>651</b>	<b>.725</b>	<b>360</b>	<b>719</b>	<b>1079</b>	<b>478</b>	<b>609</b>	<b>1</b>	<b>201</b>	<b>541</b>	<b>132</b>	<b>2114</b>	<b>66.1</b>
<b>OPPONENTS</b>	<b>32</b>	<b>32</b>	<b>6450</b>	<b>828</b>	<b>1984</b>	<b>.417</b>	<b>146</b>	<b>447</b>	<b>.327</b>	<b>464</b>	<b>605</b>	<b>.767</b>	<b>314</b>	<b>669</b>	<b>983</b>	<b>465</b>	<b>637</b>	<b>4</b>	<b>277</b>	<b>443</b>	<b>139</b>	<b>2266</b>	<b>70.8</b>

## 2002 GAME-BY-GAME RESULTS

DATE	OPPONENT	W/L	TEAM/OPP	HOME	ROAD	TOTAL	HIGH SCORING	HIGH REBOUNDS	HIGH ASSISTS	OPPONENT HIGH SCORING	ATTENDANCE
May 30	@ Orlando	L	66-80	0-0	0-1	0-1	Cash-16	Ndiaye-Diatta-7	Nolan-5	Sales, SJohnson-22	13,111
Jun 1	@ Indiana	L	62-79	0-0	0-2	0-2	Nolan-15	Brown-6	Brown, Cash-5	Catchings-23	13,014
Jun 2	INDIANA	L	65-78	0-1	0-2	0-3	Palmer-16	Palmer-5	Cash, Farris-3	Catchings-27	5,681
Jun 5	@ New York	L	59-60	0-1	0-3	0-4	Cash-15	Cash, Palmer-8	Brown-6	Johnson-21	13,181
Jun 6	@ Cleveland	L	55-72	0-1	0-4	0-5	Palmer-15	Brown-5	Canty-6	Melvin-19	5,957
Jun 9	New York	L	63-70	0-2	0-4	0-6	Cash-14	Palmer-15	Brown-5	Robinson-19	3,315
Jun 11	@ Los Angeles	L	80-90	0-2	0-5	0-7	Nolan-18	Cash-8	Canty-3	Leslie-, Milton-18	7,487
Jun 13	@ Phoenix	L	67-70	0-2	0-6	0-8	Palmer-20	Ndiaye-Diatta, Cash-7	Canty-5	Gillom-15	7,358
Jun 15	@ Portland	L	60-67	0-2	0-7	0-9	Palmer-14	Cash-12	Brown-5	Burras-14	6,995
Jun 18	@ Washington	L	67-75	0-2	0-8	0-10	Palmer, Nolan-16	Palmer-9	Canty-5	Holdsclaw-24	13,130
Jun 21	ORLANDO	L	59-80	0-3	0-8	0-11	Cash-20	Palmer, Walker-9	Ndiaye-Diatta, Canty-2	Sales-24	5,862
Jun 26	CHARLOTTE	L	73-80	0-4	0-8	0-12	Canty-17	Ndiaye-Diatta-7	Canty-6	Stinson-22	4,012
Jun 28	MIAMI	L	74-78 (OT)	0-5	0-8	0-13	Cash-17	Palmer-9	Canty-8	Sam-27	3,623
Jun 30	SACRAMENTO	W	71-60	1-5	0-8	1-13	Cash-19	Cash-11	Canty-6	Smith-13	5,962
Jul 1	@ Minnesota	L	80-85 (OT)	1-5	0-9	1-14	Cash-16	Cash-8	Cash-5	Smith-28	5,482
Jul 6	@ Houston	L	40-61	1-5	0-10	1-15	Ndiaye-Diatta-12	Ndiaye-Diatta-6	Nolan-3	Thompson-19	12,423
Jul 8	@ Utah	L	76-94	1-5	0-11	1-16	Cash-25	Cash-6	Nolan-5	Goodson-21	6,952
Jul 10	New York	W	66-63	2-5	0-11	2-16	Cash-16	Cash-10	Canty-4	Robinson-17	10,893
Jul 12	MINNESOTA	W	72-69	3-5	0-11	3-16	Cash-18	Cash-6	Powell-5	Smith-27	8,437
Jul 18	@ Washington	L	59-63	3-5	0-12	3-17	Cash-16	Cash-15	Brown-5	Bullett-22	19,766
Jul 20	MIAMI	W	69-48	4-5	0-12	4-17	Cash-11	Ndiaye-Diatta-6	Powell, Nolan-5	Neves-9	5,984
Jul 23	UTAH	L	75-86	4-6	0-12	4-18	Cash-21	Cash-11	Powell-5	Ferdinand-26	3,753
Jul 25	WASHINGTON	W	64-58	5-6	0-12	5-18	Cash-17	Ndiaye-Diatta-12	Powell-6	Bullett-15	5,122
Jul 27	@ Charlotte	W	74-66	5-6	1-12	6-18	Cash-20	Cash-10	Powell-8	Stinson-17	7,425
Jul 28	SEATTLE	L	59-72	5-7	1-12	6-19	Cash-15	Ndiaye-Diatta, Powell-7	Powell-4	Bird-18	6,308
Aug 1	CLEVELAND	L	66-68	5-8	1-12	6-20	Cash-19	Cash-10	Powell-5	Melvin-20	5,156
Aug 3	@ Cleveland	W	68-57	5-8	2-12	7-20	Cash-24	Cash-14	Powell-6	Melvin-15	10,141
Aug 4	PHOENIX	W	91-75	6-8	2-12	8-20	Cash-14	Cash-9	Canty-7	Gillom-20	6,977
Aug 6	CHARLOTTE	L	65-76	6-9	2-12	8-21	Powell-15	Santos-7	Cash-5	Sutton-Brown-19	5,562
Aug 9	INDIANA	W	55-54	7-9	2-12	9-21	Cash, Brown-10	Powell-5	Powell-4	Catchings-21	7,524
Aug 11	@ Orlando	L	58-71	7-9	2-13	9-22	Powell-15	Powell-8	Powell-4	Sales-19	7,286
Aug 13	@ Miami	L	56-61	7-9	2-14	9-23	Cash-13	Cash-8	Cash-4	Lennox-20	9,153

# 2001 SEASON IN REVIEW

## 2001 SHOCK CUMULATIVE STATS

PLAYER	G	GS	MIN	FIELD GOALS			3-POINT FG			FREE THROWS			REBOUNDS			PF	DQ	ST	TO	BLK	PTS	AVG	
				FGM	FGA	PCT	3P	3PA	PCT	FTM	FTA	PCT	OR	DR	REB								AST
Ndiaye-Diatta	32	31	913	156	341	.457	5	15	.333	59	76	.776	60	111	171	49	82	1	22	73	28	376	11.8
Palmer	22	22	651	91	215	.423	11	33	.333	40	59	.678	38	116	154	23	64	0	23	48	4	233	10.6
Tornikidou	32	32	777	111	249	.446	22	49	.449	63	71	.887	28	49	77	56	59	0	19	59	14	307	9.6
Brown	32	14	800	85	232	.366	20	53	.377	47	60	.783	31	70	101	87	83	1	33	68	7	237	7.4
Nolan	27	0	545	64	194	.330	21	73	.288	43	53	.811	16	37	53	30	43	0	17	35	6	192	7.1
Canty	32	18	625	70	193	.363	1	5	.200	56	74	.757	45	38	83	30	69	0	31	55	1	197	6.2
Kingi	29	17	625	55	142	.387	33	88	.375	26	36	.722	20	43	63	74	42	0	31	53	8	169	5.8
das Neves	22	15	407	34	94	.362	19	52	.365	8	8	1.000	3	26	29	34	21	0	21	28	0	95	4.3
Farris	31	10	559	46	98	.469	0	0	---	37	58	.638	41	68	109	16	68	1	7	30	5	129	4.2
Santos	14	0	153	20	42	.476	0	1	.000	12	18	.667	11	16	27	5	23	0	3	12	3	52	3.7
Boyd	21	0	230	23	67	.343	11	36	.306	18	20	.900	10	16	26	14	32	0	11	16	2	75	3.6
Sporn	23	1	265	19	47	.404	0	0	---	3	9	.333	21	31	52	11	16	0	7	13	4	41	1.8
<b>SHOCK</b>	<b>32</b>		<b>6550</b>	<b>774</b>	<b>1914</b>	<b>.404</b>	<b>143</b>	<b>405</b>	<b>.353</b>	<b>412</b>	<b>542</b>	<b>.760</b>	<b>324</b>	<b>621</b>	<b>945</b>	<b>469</b>	<b>602</b>	<b>3</b>	<b>225</b>	<b>498</b>	<b>82</b>	<b>2103</b>	<b>65.7</b>
<b>OPPONENTS</b>	<b>32</b>		<b>6550</b>	<b>848</b>	<b>1837</b>	<b>.462</b>	<b>127</b>	<b>340</b>	<b>.374</b>	<b>446</b>	<b>583</b>	<b>.765</b>	<b>279</b>	<b>702</b>	<b>981</b>	<b>438</b>	<b>591</b>	<b>5</b>	<b>262</b>	<b>483</b>	<b>109</b>	<b>2269</b>	<b>70.9</b>

## 2001 GAME-BY-GAME RESULTS

DATE	OPPONENT	W/L	TEAM/OPP	HOME	ROAD	TOTAL	HIGH SCORING	HIGH REBOUNDS	HIGH ASSISTS	OPPONENT HIGH SCORING	ATTENDANCE
Jun 2	HOUSTON	L	73-74	0-1	0-0	0-1	Ndiaye-Diatta-24	Palmer, Ndiaye-Diatta-6	Tornikidou-5	Thompson-28	9,401
Jun 5	ORLANDO	L	71-92	0-2	0-0	0-2	Nolan-12	Ndiaye-Diatta-9	Brown-5	Sales-19	1,013
Jun 7	@ Houston	L	66-87	0-2	0-1	0-3	Tornikidou-15	Palmer-9	Ndiaye-Diatta-4	Arcain-27	9,538
Jun 12	@ Miami	W	68-67 (OT)	0-2	1-1	1-3	Palmer, Canty-16	Palmer-9	Brown-4	Brondello-23	7,318
Jun 14	WASHINGTON	W	80-65	1-2	1-1	2-3	Ndiaye-Diatta-22	Palmer, Ndiaye-Diatta-9	Ndiaye-Diatta-4	Holdslaw, McCray-11	4,422
Jun 16	@ Charlotte	W	72-69 (2OT)	1-2	2-1	3-3	Canty-20	Farris-8	Canty-7	Enis-11	5,540
Jun 17	MINNESOTA	L	63-71	1-3	2-1	3-4	Boyd-14	Ndiaye-Diatta-12	Canty, Brown-3	Smith-40	5,076
Jun 22	@ Indiana	L	56-77	1-3	2-2	3-5	Canty-10	Ndiaye-Diatta-6	Kingi-5	Williams-16	7,116
Jun 23	INDIANA	L	70-74	1-4	2-2	3-6	das Neves-16	Sporn, Santos-5	Canty-6	Scott-Richardson-15	5,459
Jun 26	Los Angeles	L	89-98 (OT)	1-5	2-2	3-7	Brown-18	Farris, Ndiaye-Diatta-8	Brown-5	Leslie-28	5,380
Jun 27	@ Charlotte	L	50-74	1-5	2-3	3-8	Ndiaye-Diatta-13	Farris-6	Canty-3	Stinson-23	4,036
Jun 29	PHOENIX	W	75-71	2-5	2-3	4-8	Kingi-25	Canty-11	Kingi-4	Gillom-25	6,716
Jul 2	@ New York	L	60-66	2-5	2-4	4-9	Tornikidou-16	Kingi-8	Kingi-4	Phillips-16	14,052
Jul 6	CHARLOTTE	L	50-67	2-6	2-4	4-10	Nolan-11	Ndiaye-Diatta-9	Farris, Kingi-2	Staley-17	5,780
Jul 8	@ Orlando	L	67-73	2-6	2-5	4-11	Brown-15	Tornikidou-7	Canty-3	Johnson-19	6,870
Jul 11	@ Washington	W	64-52	2-6	3-5	5-11	Ndiaye-Diatta-20	Ndiaye-Diatta-10	Ndiaye-Diatta-5	McCray, das Neves-12	19,093
Jul 13	MIAMI	L	55-56	2-7	3-5	5-12	Ndiaye-Diatta-19	Palmer-8	Kingi-6	Brondello-14	6,170
Jul 14	@ Miami	L	51-66	2-7	3-6	5-13	Nolan-10	Palmer-8	Canty, Ndiaye-Diatta-2	Brondello-14	8,398
Jul 18	New York	L	67-80	2-8	3-6	5-14	Ndiaye-Diatta-19	Palmer-8	Tornikidou, Brown-3	Phillips-20	13,378
Jul 21	@ Sacramento	L	52-66	2-8	3-7	5-15	Ndiaye-Diatta-13	Brown-9	Brown, Kingi-5	Griffith-19	9,365
Jul 22	@ Portland	W	80-77 (OT)	2-8	4-7	6-15	Ndiaye-Diatta-18	Palmer-7	Tornikidou, Canty-4	Stiles-21	7,626
Jul 24	@ Seattle	L	69-74 (OT)	2-8	4-8	6-16	Ndiaye-Diatta-23	Palmer-11	Tornikidou-6	Jackson-25	4,323
Jul 26	@ Phoenix	L	62-63	2-8	4-9	6-17	Ndiaye-Diatta-23	Ndiaye-Diatta-7	Brown-6	Stepanova-20	8,508
Jul 28	CLEVELAND	L	50-57	2-9	4-9	6-18	Palmer-14	Ndiaye-Diatta-8	Kingi-4	Jones-12	7,775
Jul 29	ORLANDO	W	64-62	3-9	4-9	7-18	Brown-13	Brown-6	Brown, Hicks-5	McWilliams-Franklin-15	4,763
Aug 1	@ New York	L	63-66	3-9	4-10	7-19	Tornikidou-22	Palmer-11	Brown-5	Phillips, Johnson-17	15,223
Aug 4	PORTLAND	W	70-65	4-9	4-10	8-19	Brown-15	Palmer-13	Kingi-4	Stiles-16	5,889
Aug 7	UTAH	L	69-76	4-10	4-10	8-20	Ndiaye-Diatta-27	Ndiaye-Diatta, Farris-3	Brown-6	Williams-26	6,263
Aug 8	@ Cleveland	L	66-73	4-10	4-11	8-21	Ndiaye-Diatta-19	Brown-5	Brown-7	Jones, Rizzotti-14	10,978
Aug 10	WASHINGTON	W	69-63	5-10	4-11	9-21	Tornikidou-21	Palmer-8	Kingi-5	Bullett-21	9,064
Aug 12	@ Indiana	L	66-83	5-10	4-12	9-22	Palmer-17	Palmer-8	Brown-4	Williams-20	15,198
Aug 14	CLEVELAND	W	76-65	6-11	4-12	10-22	Tornikidou-16	Palmer-5	Brown-7	Taylor-21	9,799





# 2000 SEASON IN REVIEW

## 2000 SHOCK CUMULATIVE STATS

PLAYER	G	GS	MIN	FIELD GOALS			3-POINT FG			FREE THROWS			REBOUNDS				DQ	ST	TO	BLK	PTS	AVG	
				FGM	FGA	PCT	3P	3PA	PCT	FTM	FTA	PCT	OR	DR	REB	AST							PF
Palmer	32	30	914	167	374	.447	12	48	.250	95	135	.704	67	152	219	39	112	2	20	65	10	441	13.8
Ndiaye	32	32	868	158	333	.474	1	6	.167	29	51	.569	65	122	187	40	87	0	23	64	22	346	10.8
Tornikidou	32	32	869	122	241	.506	1	8	.125	85	93	.914	41	69	110	82	73	0	29	68	13	330	10.3
Canty	28	27	784	83	203	.409	0	5	.000	91	131	.695	31	39	70	82	64	0	49	51	5	257	9.2
Jackson	17	0	267	41	106	.387	8	32	.250	26	35	.743	8	17	25	36	30	0	22	21	0	116	6.8
das Neves	30	20	636	63	166	.380	28	92	.304	25	30	.833	8	27	35	59	30	0	31	55	1	179	6.0
Brown	32	7	619	60	168	.357	1	4	.250	67	80	.838	36	52	88	72	77	0	24	68	5	188	5.9
DeForge	27	10	433	51	126	.405	18	56	.321	25	32	.781	9	38	47	47	34	0	27	33	4	145	5.4
Zakaluzhnaya	23	0	258	38	73	.521	3	7	.429	10	11	.909	15	31	46	2	45	0	5	19	13	89	3.9
Scott-Richardson	28	0	369	37	89	.416	0	2	.000	26	40	.650	28	52	80	28	83	2	12	45	10	100	3.6
Farris	14	2	130	15	30	.500	0	1	.000	15	27	.556	16	16	32	2	30	0	6	14	1	45	3.2
Holmes-Harris	29	0	271	33	70	.471	4	11	.364	21	30	.700	17	28	45	14	36	0	11	16	4	91	3.1
Slaise	3	0	7	0	2	.000	0	1	.000	4	4	1.00	0	1	1	0	0	0	1	0	0	4	1.3
<b>SHOCK</b>	<b>32</b>		<b>6425</b>	<b>868</b>	<b>1981</b>	<b>.438</b>	<b>76</b>	<b>273</b>	<b>.278</b>	<b>519</b>	<b>699</b>	<b>.742</b>	<b>341</b>	<b>644</b>	<b>985</b>	<b>503</b>	<b>701</b>	<b>4</b>	<b>260</b>	<b>530</b>	<b>88</b>	<b>2331</b>	<b>72.8</b>
<b>OPPONENTS</b>	<b>32</b>		<b>6425</b>	<b>905</b>	<b>1968</b>	<b>.460</b>	<b>136</b>	<b>372</b>	<b>.366</b>	<b>480</b>	<b>652</b>	<b>.736</b>	<b>331</b>	<b>640</b>	<b>971</b>	<b>513</b>	<b>672</b>	<b>9</b>	<b>284</b>	<b>543</b>	<b>148</b>	<b>2426</b>	<b>75.8</b>

## 2000 GAME-BY-GAME RESULTS

DATE	OPPONENT	W/L	TEAM/OPP	HOME	ROAD	TOTAL	HIGH SCORING	HIGH REBOUNDS	HIGH ASSISTS	OPPONENT HIGH SCORING	ATTENDANCE	
Jun 3	SACRAMENTO	W	77-74	1-0	0-0	1-0	Tornikidou-18	Ndiaye-12	Canty-6	Griffith-24	9,835	
Jun 5	@ Minnesota	L	68-88	1-0	0-1	1-1	Palmer-15	Palmer-6	Canty-4	Folk-19	5,816	
Jun 7	New York	L	69-73	1-1	0-1	1-2	Canty-22	Ndiaye-6	Canty-4	Ndiaye-22	4,788	
Jun 9	INDIANA	W	80-76	2-1	0-1	2-2	Ndiaye-18	Ndiaye-8	Canty, Brown-3	McCarty-20	5,013	
Jun 12	CHARLOTTE	L	67-78	2-2	0-1	2-3	Tornikidou-16	Ndiaye-7	Brown-3	Mapp, Stinson-21	5,135	
Jun 13	@ Miami	L	61-74	2-2	0-2	2-4	Jackson-14	Zakaluzhnaya-6	das Neves-3	Sam-17	7,023	
Jun 16	@ Cleveland	W	93-81	2-2	1-2	3-4	Canty-22	Ndiaye-8	Canty, Jackson-7	Melvin-28	7,989	
Jun 18	INDIANA	W	111-74	3-2	1-2	4-4	Palmer-22	Scott-Richardson-6	Jackson-5	Grubin-19	5,108	
Jun 19	@ Washington	L	55-80	3-2	1-3	4-5	Jackson-13	Ndiaye, Palmer-5	Jackson-3	Bullett-22	11,628	
Jun 21	@ New York	W	67-63	3-2	2-3	5-5	das Neves-16	Palmer-10	das Neves-3	Whitmore-14	12,123	
Jun 24	WASHINGTON	L	70-76	3-3	2-3	5-6	Canty-14	Palmer-6	Canty-3	Bullett-21	8,266	
Jun 25	@ Charlotte	W	84-81	3-3	3-3	6-6	Tornikidou-25	Scott-Richardson-8	Jackson-5	Enis-18	3,801	
Jun 28	@ Seattle	W	82-78	3-3	4-3	7-6	Palmer-32	Palmer-12	Canty-5	Vodichkova-22	7,929	
Jul 1	@ Sacramento	L	96-108	3-3	4-4	7-7	Palmer-20	Palmer-9	Tornikidou-6	Holland-Corn-19	6,965	
Jul 2	@ Los Angeles	L	63-85	3-3	4-5	7-8	Palmer-12	Palmer-9	Brown, Jackson-3	Mabika-21	5,486	
Jul 6	@ Phoenix	L	69-81	3-3	4-6	7-9	Naves-12	Holmes-Harris-7	Brown-4	Reed-22	10,497	
Jul 7	@ Utah	W	73-69	3-3	5-6	8-9	Ndiaye-18	Palmer-12	DeForge-7	Williams-22	7,649	
Jul 9	ORLANDO	L	62-68	3-4	5-6	8-10	Palmer-19	Palmer-9	DeForge-6	A. Johnson-17	6,214	
Jul 12	SEATTLE	W	61-56	4-4	5-6	9-10	Canty-15	Tornikidou-7	Tornikidou-4	Redd-17	9,853	
Jul 14	MIAMI	W	80-50	5-4	5-6	10-10	Palmer-15	Palmer-9	Canty-4	Colleton-11	5,398	
Jul 19	@ Orlando	L	78-88	5-4	5-7	10-11	das Neves-19	Ndiaye-6	Brown-4	Sales-20	9,464	
Jul 21	HOUSTON	L	74-76(OT)	5-5	5-7	10-12	Palmer-22	Palmer-12	Brown-4	Cooper-27	10,147	
Jul 24	PORTLAND	L	57-61	5-6	5-7	10-13	Tornikidou-12	Palmer-10	Brown-3	Witherspoon-18	4,648	
Jul 26	MIAMI	W	78-62	6-6	5-7	11-13	Palmer-17	Farris-10	Canty-4	Flores-10	4,480	
Jul 28	@ Cleveland	L	60-80	6-6	5-8	11-14	Palmer-13	Palmer-9	Brown-8	Hall-19	11,041	
Jul 29	CHARLOTTE	W	75-72	7-6	5-8	12-14	Palmer-21	Ndiaye-9	Tornikidou-4	Mapp-25	6,735	
Jul 31	CLEVELAND	L	65-76	7-7	5-8	12-15	Palmer-16	Ndiaye-11	Canty-6	Darling-17	4,857	
Aug 2	Los Angeles	L	81-84	7-8	5-8	12-16	Canty-17	Ndiaye-12	Ndiaye-4	Leslie-27	7,848	
Aug 4	@ Washington	L	72-96	7-8	5-9	12-17	Ndiaye-19	Ndiaye-7	Canty-4	Page-20	16,548	
Aug 6	@ Orlando	L	63-92	7-8	5-10	12-18	Canty-10	Scott-Richardson-7	Canty-6	das Neves-3	A. Johnson-25	8,479
Aug 7	@ Indiana	W	74-63	7-8	6-10	13-18	Ndiaye-18	Ndiaye-8	Ndiaye-Diatta-6	DeForge-4	Walters-14	12,213
Aug 9	New York	W	66-63	8-8	6-10	14-18	Ndiaye-19	Ndiaye-8	Palmer-4	Phillips-14	9,124	

# 1999 SEASON IN REVIEW

## 1999 SHOCK CUMULATIVE STATS

PLAYER	G	GS	FIELD GOALS			3-POINT FG			FREE THROWS			REBOUNDS			PF	DQ	ST	TO	BLK	PTS	AVG		
			FGM	FGA	PCT	3P	3PA	PCT	FTM	FTA	PCT	OR	DR	REB								AST	
Brondello	32	32	1002	152	347	438	37	76	487	83	98	.847	29	37	66	73	81	4	25	75	5	424	13.3
Azzi	28	19	838	93	181	514	30	58	517	86	104	.827	5	56	61	106	103	3	24	56	4	302	10.8
Palmer (TOT)	31	14	741	104	241	432	13	46	283	86	123	.699	50	138	188	42	101	3	9	58	12	307	9.9
Palmer (DET)	11	10	295	47	100	470	4	16	250	42	55	.764	27	78	105	12	44	2	6	26	4	140	12.7
Canty	26	11	646	76	229	332	3	17	176	94	136	.691	35	45	80	38	57	1	26	45	1	249	9.6
Hlede	21	10	408	67	172	390	8	24	333	42	49	.857	24	31	55	25	49	0	22	32	2	184	8.8
C. Brown	21	21	490	46	146	315	7	30	233	45	65	.692	35	78	113	22	45	0	25	35	12	144	6.9
Whiting	31	20	764	76	200	380	0	0	---	50	110	.455	66	141	207	49	84	1	40	46	31	202	6.5
Sporn	18	10	340	44	94	468	0	1	.000	18	28	.643	26	33	59	27	45	0	15	16	4	106	5.9
Porter	32	26	694	69	174	397	17	51	333	17	27	.630	25	47	72	51	84	2	24	54	8	172	5.4
Ndiaye	31	1	438	70	160	438	0	1	.000	24	39	.615	25	74	99	17	51	0	11	32	18	164	5.3
das Neves	30	0	306	25	95	263	14	60	.233	12	19	.632	8	15	23	29	32	0	16	23	0	76	2.5
Scott-Richardson	12	0	88	9	28	321	0	0	---	7	12	.583	8	12	20	5	21	0	1	8	3	25	2.1
Scott-Richardson	8	0	52	6	18	333	0	0	---	4	6	.667	3	9	12	3	14	0	0	5	3	16	2.0
Guyton (TOT)	11	0	98	4	17	235	0	0	---	13	16	.813	8	18	26	2	21	0	2	10	2	21	1.9
Guyton (DET)	11	0	98	4	17	235	0	0	---	13	16	.813	8	18	26	2	21	0	2	10	2	21	1.9
Tornikidou	11	0	86	9	23	391	0	0	---	2	6	.333	3	6	9	8	8	0	1	11	1	20	1.8
L. Brown	13	0	43	7	16	438	1	2	.500	4	6	.667	2	7	9	2	10	0	1	6	1	19	1.5
<b>SHOCK</b>	<b>32</b>		<b>6500</b>	<b>791</b>	<b>1972</b>	<b>4011</b>	<b>121</b>	<b>336</b>	<b>360</b>	<b>536</b>	<b>764</b>	<b>.702</b>	<b>321</b>	<b>675</b>	<b>996</b>	<b>464</b>	<b>728</b>	<b>14</b>	<b>238</b>	<b>483</b>	<b>96</b>	<b>2239</b>	<b>70.0</b>
<b>OPPONENTS</b>	<b>32</b>		<b>6500</b>	<b>830</b>	<b>1901</b>	<b>437</b>	<b>114</b>	<b>338</b>	<b>337</b>	<b>529</b>	<b>736</b>	<b>.719</b>	<b>293</b>	<b>769</b>	<b>1062</b>	<b>514</b>	<b>723</b>	<b>11</b>	<b>262</b>	<b>532</b>	<b>133</b>	<b>2303</b>	<b>72.0</b>

## 1999 GAME-BY-GAME RESULTS

DATE	OPPONENT	W/L	TEAM/OPP	HOME	ROAD	TOTAL	HIGH SCORING	HIGH REBOUNDS	HIGH ASSISTS	OPPONENT HIGH SCORING	ATTENDANCE
Jun 12	@ Minnesota	L	51-68	0-0	0-1	0-1	Brondello-15	Whiting-16	Azzi-3	Edwards-20	12,122
Jun 14	@ Cleveland	W	73-71	0-0	1-1	1-1	Hlede-15 Brondello-15	Whiting-7	Whiting-4	Jones-24	5,895
Jun 17	ORLANDO	W	79-74	1-0	1-1	2-1	Brondello-23	Ndiaye-8	Brondello-7	S. Johnson-22	10,745
Jun 18	@ Washington	W	76-69	1-0	2-1	3-1	Azzi-18	Whiting-7	Whiting-5	McCray-19	13,423
Jun 20	@ New York	L	62-69	1-0	2-2	3-2	Brondello-16	C. Brown-10	Azzi-6	Whitmore-16	11,902
Jun 22	CHARLOTTE	W	75-69	2-0	2-2	4-2	Brondello-19	Ndiaye-9	Azzi-3	Bullett-13	7,212
Jun 24	HOUSTON	L	65-77	2-1	2-2	4-3	Hlede-17	C. Brown-6 Ndiaye-6	Brondello-2	Cooper-24	7,448
Jun 26	PHOENIX	L	60-66	2-2	2-2	4-4	Canty-16	C. Brown-6	Brondello-3	Gillom-17	7,651
Jun 28	New York	W	91-71	3-2	2-2	5-4	Hlede-17	C. Brown-6 Canty-6	Brondello-5	Johnson-18	7,194
Jul 2	Los Angeles	L	81-91	3-3	2-2	5-5	Brondello-21	C. Brown-10	Brondello-3	Leslie-18	7,681
Jul 4	SACRAMENTO	L	78-92	3-4	2-2	5-6	C. Brown-18	Whiting-10	C. Brown-4	Griffith-21	6,827
Jul 6	@ Utah	L	94-104(20T)	3-4	2-3	5-7	Brondello-33	C. Brown-10	Azzi-5	Williams-31	4,692
Jul 10	WASHINGTON	L	78-83(20T)	3-5	2-3	5-8	Brondello-15 Canty-15	Whiting-13	Brondello-4	Holdsclaw-20	8,358
Jul 12	@ Orlando	W	76-67	3-5	3-3	6-8	Brondello-22	Whiting-15	Azzi-7	Congreaves-14	8,487
Jul 16	@ Washington	W	78-68	3-5	4-3	7-8	Brondello-18	Whiting-7	Azzi-6	McCray-18 Page-18	13,600
Jul 17	CLEVELAND	W	77-61	4-5	4-3	8-8	C. Brown-14	C. Brown-8	Azzi-8	Burras-13	7,632
Jul 21	UTAH	W	86-77	5-5	4-3	9-8	C. Brown-18	Whiting-9	Azzi-6	Dydek-22	11,253
Jul 23	@ Cleveland	W	69-60	5-5	5-3	10-8	Azzi-20	C. Brown-8	Azzi-8	Nemcova-16	8,106
Jul 25	CHARLOTTE	L	66-78	5-6	5-3	10-9	Hlede-22	Porter-7	Brondello-5	Bullett-20	7,215
Jul 27	@ Houston	L	46-85	5-6	5-4	10-10	Azzi-10	C. Brown-9	Azzi-2	Cooper-20	11,105
Jul 28	@ Charlotte	L	65-84	5-6	5-5	10-11	Brondello-15	Whiting-5	Whiting-5	Stinson-27	6,588
Jul 31	CLEVELAND	L	53-55	5-7	5-5	10-12	Whiting-9	Ndiaye-11	Whiting-4	Burras-10 Melvin-10	6,771
Aug 2	WASHINGTON	L	70-75	5-8	5-5	10-13	Azzi-22	Whiting-10	Azzi-4	Holdsclaw-23	7,029
Aug 4	MINNESOTA	W	59-56	6-8	5-5	11-13	Brondello-21	Whiting-13	Canty-3	Reed-19	8,253
Aug 6	@ Sacramento	L	58-71	6-8	5-6	11-14	Brondello-13	Whiting-12	Azzi-3	Holland-Corn-15 Penicheiro-15	6,893
Aug 9	@ Los Angeles	W	84-59	6-8	6-6	12-14	Canty-18	Palmer-12	Brondello-3	Milton-16	6,858
Aug 11	@ Phoenix	L	57-68	6-8	6-7	12-15	Porter-14	Palmer-12	Whiting-4	Stepanova-16	11,352
Aug 13	New York	L	56-60	6-9	6-7	12-16	Brondello-15	Palmer-11	Canty-2	Hampton-12 Robinson-12 Wicks-12	12,106
Aug 15	@ New York	W	63-57	6-9	7-7	13-16	Palmer-27	Palmer-14	Azzi-5	Weatherspoon-14	15,755
Aug 18	@ Orlando	L	81-93	6-9	7-8	13-17	Azzi-19	Palmer-13	Azzi-5	McWilliams-21	12,039
Aug 20	@ Charlotte	W	88-57	6-9	8-8	14-17	Palmer-20	Palmer-9	Azzi-4	Bullett-14	13,565
Aug 21	ORLANDO	W	74-68	7-9	8-8	15-17	Azzi-27	Palmer-14	Porter-4 Azzi-2 Canty-2 Porter-2	S. Johnson-22	12,378





# 1999 PLAYOFFS IN REVIEW

## 1999 SHOCK CUMULATIVE PLAYOFF STATS

PLAYER	G	GS	MIN	FIELD GOALS			3-POINT FG			FREE THROWS			REBOUNDS			AST	PF	DQ	ST	TO	BLK	PTS	AVG
				FGM	FGA	PCT	3P	3PA	PCT	FTM	FTA	PCT	OR	DR	REB								
Palmer	1	1	37	4	11	.367	0	2	.000	2	3	.667	4	5	9	2	3	0	1	1	1	10	10.0
Whiting	1	1	27	2	7	.286	0	0	-	3	5	.600	3	3	6	1	4	0	2	2	1	7	7.0
Porter	1	1	19	2	5	.400	1	3	.333	0	0	-	0	2	2	2	1	0	0	2	1	5	5.0
Azzi	1	1	40	2	13	.154	1	6	.167	0	0	-	0	5	5	3	3	0	0	2	1	5	5.0
Brondello	1	1	29	4	12	.333	1	4	.250	0	0	-	2	1	3	0	2	0	2	1	1	9	9.0
Canty	1	0	21	2	6	.333	0	0	-	2	2	1.00	1	2	3	1	3	0	1	2	0	6	6.0
Ndiaye	1	0	16	4	5	.800	0	0	-	0	0	-	3	3	6	0	2	0	1	3	0	8	8.0
das Neves	1	0	11	1	4	.250	0	2	.000	2	2	1.00	0	2	2	1	0	0	1	0	0	4	4.0
Brown	0	0	0	0	0	-	0	0	-	0	0	-	0	0	0	0	0	0	0	0	0	0	0.0
Guyton	0	0	0	0	0	-	0	0	-	0	0	-	0	0	0	0	0	0	0	0	0	0	0.0
Scott-Richardson	0	0	0	0	0	-	0	0	-	0	0	-	0	0	0	0	0	0	0	0	0	0	0.0
<b>SHOCK</b>	<b>1</b>		<b>200</b>	<b>21</b>	<b>63</b>	<b>.333</b>	<b>3</b>	<b>17</b>	<b>.176</b>	<b>9</b>	<b>12</b>	<b>.750</b>	<b>13</b>	<b>23</b>	<b>36</b>	<b>10</b>	<b>18</b>	<b>0</b>	<b>8</b>	<b>13</b>	<b>5</b>	<b>54</b>	<b>54.0</b>
<b>STING</b>	<b>1</b>		<b>200</b>	<b>22</b>	<b>61</b>	<b>.361</b>	<b>1</b>	<b>9</b>	<b>.111</b>	<b>15</b>	<b>19</b>	<b>.789</b>	<b>12</b>	<b>29</b>	<b>41</b>	<b>16</b>	<b>14</b>	<b>0</b>	<b>10</b>	<b>13</b>	<b>5</b>	<b>60</b>	<b>60.0</b>

## 1999 PLAYOFF GAME-BY-GAME RESULTS

DATE	OPPONENT	W/L	TEAM/OPP	HOME	ROAD	TOTAL	HIGH SCORING	HIGH REBOUNDS	HIGH ASSISTS	OPPONENT HIGH SCORING	ATTENDANCE
Aug 24	Charlotte	L	54-60	0-1	0-0	0-1	Palmer-10	Palmer-9	Azzi-3	Stinson-16	6,917





# 1998 SEASON IN REVIEW

## 1998 SHOCK CUMULATIVE STATS

PLAYER	G	GS	MIN	FIELD GOALS			3-POINT FG			FREE THROWS			REBOUNDS			PF	DQ	ST	TO	BLK	PTS	AVG	
				FGM	FGA	PCT	3P	3PA	PCT	FTM	FTA	PCT	OR	DR	REB								AST
Brondello	30	28	993	157	367	.428	16	44	.364	96	104	.923	18	69	87	98	58	0	38	64	1	426	14.2
Hiede	27	27	912	135	345	.391	29	74	.392	83	103	.806	39	102	141	73	66	0	21	88	1	382	14.1
Brown	30	30	965	126	268	.470	20	61	.328	82	114	.719	70	231	301	53	105	1	51	67	22	354	11.8
Mujanovic	30	30	695	106	204	.520	0	0	---	60	90	.667	54	100	154	29	86	1	9	64	26	272	9.1
Porter	30	24	817	89	260	.342	19	63	.302	48	76	.632	51	67	118	68	88	1	27	52	10	245	8.2
Sporn	30	1	535	60	147	.408	0	0	---	16	34	.471	51	57	108	38	58	0	8	34	12	136	4.5
Woodard	27	8	383	36	93	.387	0	0	---	23	40	.575	31	35	66	22	33	0	22	31	3	95	3.5
Branzova	26	0	204	29	65	.446	0	4	.000	11	20	.550	13	29	42	7	42	0	3	21	4	69	2.7
Blades	29	2	340	20	78	.256	12	50	.240	14	29	.483	5	27	32	41	47	0	12	41	1	66	2.3
Abraham	12	0	44	5	14	.357	0	0	---	8	15	.533	2	5	7	3	0	0	2	5	1	18	1.5
Kausaite	10	0	58	5	20	.250	0	2	.000	4	7	.571	8	3	11	1	4	0	3	3	0	14	1.4
Udoka	3	0	25	1	6	.167	0	0	---	2	4	.500	1	2	3	0	3	0	0	1	0	4	1.3
Hamblin (TOT)	6	0	29	2	8	.250	1	2	.500	1	2	.500	2	5	7	2	4	0	1	7	0	6	1.0
Hamblin (DET)	6	0	29	2	8	.250	1	2	.500	1	2	.500	2	5	7	2	4	0	1	7	0	6	1.0
<b>SHOCK</b>	<b>30</b>		<b>6000</b>	<b>771</b>	<b>1875</b>	<b>.411</b>	<b>97</b>	<b>300</b>	<b>.323</b>	<b>448</b>	<b>638</b>	<b>.702</b>	<b>345</b>	<b>732</b>	<b>1077</b>	<b>432</b>	<b>602</b>	<b>3</b>	<b>197</b>	<b>490</b>	<b>81</b>	<b>2087</b>	<b>69.6</b>
<b>OPPONENTS</b>	<b>30</b>		<b>6000</b>	<b>768</b>	<b>1869</b>	<b>.411</b>	<b>113</b>	<b>375</b>	<b>.301</b>	<b>429</b>	<b>602</b>	<b>.713</b>	<b>282</b>	<b>667</b>	<b>949</b>	<b>445</b>	<b>635</b>	<b>8</b>	<b>249</b>	<b>447</b>	<b>114</b>	<b>2078</b>	<b>69.3</b>

## 1998 GAME-BY-GAME RESULTS

DATE	OPPONENT	W/L	TEAM/OPP	HOME	ROAD	TOTAL	HIGH SCORING	HIGH REBOUNDS	HIGH ASSISTS	OPPONENT HIGH SCORING	ATTENDANCE	
Jun 13	CHARLOTTE	L	69-78	0-1	0-0	0-1	Mujanovic-22	Mujanovic-13	Blades-4 Porter-4	Stinson-16	15,574	
Jun 15	CLEVELAND	L	85-96	0-2	0-0	0-2	Hiede-17	Brown-10	Brondello-5	Braxton-18	7,102	
Jun 18	@ Charlotte	L	67-71	0-2	0-1	0-3	Brondello-14	Brown-7	Blades-4	Mapp-18	5,093	
Jun 20	@ Cleveland	L	66-68	0-2	0-2	0-4	Hiede-19	Sporn-8	Brondello-5	Braxton-17	7,876	
Jun 21	@ Washington	W	70-57	1-2	1-2	1-4	Hiede-20	Hiede	Hiede-6	Brondello-4	14,314	
Jun 23	SACRAMENTO	W	61-57	1-2	1-2	2-4	Hiede-18	Brown-12	Blades-4	Burgess-13	7,258	
Jun 25	WASHINGTON	W	79-71	2-2	1-2	3-4	Brondello-19	Brown-7	Brondello-5	McCray-23	7,386	
Jun 27	@ Cleveland	W	84-73	2-2	2-2	4-4	Brondello	Brown-10	Brondello	Fijalkowski-25	9,521	
Jun 29	CHARLOTTE	W	60-49	3-2	2-2	5-4	Brown	Brown-16	Blades	Congreaves-10	7,287	
Jul 1	New York	W	82-65	4-2	2-2	6-4	Brondello-19 Brown-22	Brown	Hiede-2	Brondello-7	Witherspoon-13	9,166
Jul 6	@ New York	L	56-59	4-2	2-3	6-5	Brown-12	Brown-12	Brondello-5	Weatherspoon-12	11,276	
Jul 8	PHOENIX	L	76-78	4-3	2-3	6-6	Porter-18	Brown-9	Brondello-8	Gillom-24	9,276	
Jul 9	@ Houston	L	66-96	4-3	2-4	6-7	Brown-14	Brown-13	Brondello	Perrot-22	9,641	
Jul 11	@ Washington	L	53-78	4-3	2-5	6-8	Brondello-10	Brown-10	Hiede-5	McCray-21	17,906	
Jul 13	@ Utah	W	74-67	4-3	3-5	7-8	Brondello-23	Hiede-11	Woodard-2	Brondello-3	Palmer-19	7,235
Jul 15	@ Phoenix	L	60-73	4-3	3-6	7-9	Hiede-16	Brown, Sporn-9	Brondello-4	Gillom-17	13,002	
Jul 17	UTAH	W	79-67	5-3	3-6	8-9	Brondello-18	Brown-15	Brondello-7	Williams-16	8,180	
Jul 18	CLEVELAND	W	72-57	6-3	3-6	9-9	Brown, Hiede-16	Hiede-13	Brondello-3	Edwards-13	8,573	
Jul 22	WASHINGTON	W	76-61	7-3	3-6	10-9	Porter-19	Brown-12	Brown, Brondello, Hiede-3	Chaconas-10	7,747	
Jul 25	Los Angeles	W	69-67	8-3	3-6	11-9	Hiede-20	Brown-14	Hiede-7	Dixon-26	14,181	
Jul 26	@ New York	L	62-78	8-3	3-7	11-10	Hiede-14	Hiede-8	Hiede-6	Witherspoon-17	15,114	
Jul 31	SACRAMENTO	W	78-77	9-3	3-7	12-10	Brondello-20	Brown-10	Porter-9	Smith-26	10,248	
Aug 3	@ Charlotte	L	68-71	9-3	3-8	12-11	Brondello-21	Brown-10	Porter-4	Bullett-19	5,678	
Aug 5	Los Angeles	W	73-61	10-3	3-8	13-11	Hiede-20	Brown-10	Brown	Leslie-30	9,872	
Aug 7	HOUSTON	L	57-61	10-4	3-8	13-12	Brown-13	Brown-13	Brondello-4	Cooper-34	15,338	
Aug 10	@ Utah	W	77-73	10-4	4-8	14-12	Hiede-20	Brown-21	Brown-5	Palmer-20	6,770	
Aug 11	@ Sacramento	W	50-41	10-4	5-8	15-12	Brondello-15	Brown-12	Porter-4	Byears-16	5,527	
Aug 14	@ Phoenix	L	59-84	10-4	5-9	15-13	Brondello-20	Porter-8	Blades-3	Gillom	14,398	
Aug 16	@ Los Angeles	W	77-76	10-4	6-9	16-13	Mujanovic-25	Brown-11	Brondello-5	Pettis-23	9,609	
Aug 19	New York	W	82-68	11-4	6-9	17-13	Brondello-24	Woodard-9	Woodard-3	Witherspoon-26	16,246	





# ALL-TIME TRANSACTIONS

## 1998

- Jan 27 Allocated F Cindy Brown and C Razija Mujanovic.
- Feb 18 1998 WNBA Expansion Draft: Drafted G Rhonda Blades (First Round, 2nd Overall), F Tajima Abraham (Second Round, 4th Overall), F Tara Williams (Third Round, 6th Overall), G Lynette Woodard (Fourth Round, 8th Overall).
- Apr 29 1998 WNBA Draft: Drafted G Korie Hlede (First Round, 4th Overall), F Rachael Sporn (Second Round 17th Overall), F Gergana Branzova (Third Round 24th Overall), Sandy Brondello (Fourth Round 34th Overall).
- May 2 Awarded free agents F Lisa Ostrom, C Shenika Walker, F Mfon Udoka, G DeAngela Minter, G Aneta Kausaite and G Betsy Harris for 1998 Training Camp per WNBA Free Agent Allocations.  
Added F Carla Porter to Training Camp Roster.
- May 29 Waived F Lisa Ostrom, C Shenika Walker and G Betsy Harris.
- Jun 1 Waived F Mfon Udoka and added C Tajima Abraham.
- Jun 22 Waived G DeAngela Minter.
- Jul 15 Added F Angela Hamblin.
- Jul 18

## 1999

- May 4 1999 WNBA Expansion Draft: Did not lose any players.  
1999 WNBA Draft: Drafted G Jennifer Azzi (First Round, 5th Overall), C Val Whiting (Second Round, 17th Overall), G Dominique Cauty (Third Round, 29th Overall) and F Astou Ndiaye-Diatta (Fourth Round, 41st Overall).
- May 6 Awarded free agents F Natasha Anderson, G Laura Baker, F Leslie Brown, G Laurie Byrd, G Claudia Maria das Neves, G Latasha Dorsey, C Oksana Zakaluzhnaya for 1999 Training Camp per WNBA Free Agent Allocations.  
Waived G Angela Hamblin, G Aneta Kausaite and G Lynette Woodard.
- May 7 Added G Laurie Byrd to the Roster.
- May 19 Waived G Latasha Dorsey and F Natasha Anderson.
- May 27 Waived G Laura Baker.
- Jun 9 Waived G Tajima Abraham, F Gergana Branzova, C Razija Mujanovic and G Laurie Byrd.
- Jul 5 Waived G Elena Tornikidou.
- Jul 28 Added F Wanda Guyton.
- Jul 28 Traded F Cindy Brown and G Korie Hlede to Utah for F Wendy Palmer and F Olympia Scott-Richardson.
- Dec 15 2000 WNBA Expansion Draft: G Sandy Brondello (Second Round, 8th Overall) and F Leslie Brown (Fifth Round, 19th Overall) selected by the expansion Miami Sol.

## 2000

- Apr 24 Traded for 3rd Overall (G Edwina Brown) and 8th Overall (G Tamicha Jackson) selections from the Utah Starzz in exchange for G Jennifer Azzi and the 12th Overall pick (Naomi Multiauaoele) in the first round of the 2000 WNBA Draft.
- Apr 25 2000 WNBA Draft: Drafted G Edwina Brown (First Round, 3rd Overall), G Tamicha Jackson (First Round, 8th Overall), G Madinah Slaise (Second Round, 28th Overall), G/F Chavonne Hammond (Third Round, 44th Overall) and G Cal Bouchard (Fourth Round, 60th Overall).
- May 1 Awarded Free Agents G/F Anna DeForge, F/C Barbara Farris, G Isatu Milton, F Vicky Picott, F/C Darla Simpson, F Elena Tornikidou, for 2000 Training Camp per WNBA Free Agent Allocations.  
Added G Laurie Byrd to 2000 Training Camp roster.
- May 5 Added F Joy Holmes to 2000 Training Camp roster and waived Vicky Picott.
- May 7 Added G Nicole Andres to 2000 Training Camp roster and waived G Isatu Milton.
- May 9 Waived G Nicole Andres, F Wanda Guyton, F Chavonne Hammond, C Darla Simpson and G Laurie Byrd.
- May 21 Waived G Madinah Slaise.
- Jul 24 Greg Williams named head coach/director of player personnel.
- Oct 23 Steve Smith promoted to lead assistant coach.
- Oct 26 Tom Cross promoted to assistant coach/director of scouting.
- Nov 20 Peggy Stapleton hired as assistant coach.

## 2001

- Apr 20 2001 WNBA Draft: Drafted G/F Deanna Nolan (First Round, 6th Overall), G Jae Kingi (Second Round 22nd Overall), G/F Svetlana Volnaya (Third Round, 38th Overall) and F Kelly Santos (Fourth Round, 54th Overall).
- Apr 20 Traded for the Minnesota Lynx's second round pick of the 2002 WNBA Draft in exchange for C Val Whiting.
- Apr 23 Traded for G Jennifer Rizzotti from the Houston Comets in exchange for G Anna DeForge.
- Apr 27 Awarded C Kacy Moffitt per WNBA 2001 free-agent allocation.
- May 11 Waived C Kacy Moffitt.
- May 11 Traded for Portland Fire's 2002 WNBA Draft second round pick in exchange for G Tamicha Jackson.
- May 17 Waived G Cal Bouchard and G/F Svetlana Volnaya.
- May 27 Traded for Cleveland Rockers 2002 WNBA Draft third round pick in exchange for G Jennifer Rizzotti.
- May 27 Traded for Indiana Fever's 2002 WNBA Draft second round pick in exchange for F/C Olympia Scott-Richardson and the Shock's 2002 WNBA Draft third round pick.
- May 27 Waived F Joy Holmes.

## 2002

- Feb 7 Shock Head Coach Greg Williams names Frank Schneider lead assistant coach..
- Apr 19 2002 WNBA Draft: F Swin Cash (First Round, 2nd Overall), G/F Lenae Williams (Second Round 18th Overall), F Ayana Walker (Second Round, 20th Overall), C Jill Chapman (Second Round, 21st Overall), G Kathy Wambe (Second Round 22nd Overall), G/F Ericka Haney (Third Round 47th Overall).
- Apr 24 Waived F Rachael Sporn.
- Apr 29 Awarded Free Agents F Mandi Carver, C Jamie Cassidy, G/F Abby Garcheck Jaramillo, G Begona Garcia, G Jhudy Gonzalez, G Carol Smith, G Nikki Thompkins and G Amy Wright for 2002 Training Camp per WNBA Free Agent Allocations.
- May 3 Traded G Claudia Maria das Neves to Phoenix for a 2003 fourth round draft pick.
- May 7 Waived G Abby Garcheck Jaramillo, G Carol Smith and G Nikki Thompkins.
- May 9 Waived G Amy Wright and C Jamie Cassidy.

# ALL-TIME TRANSACTIONS

May 10 Traded 2003 fourth round draft pick to Sacramento for G Stacy Clinesmith and picked up G Sharron Francis.  
May 14 Waived F Mandi Carver, G Sharron Francis and G Jhudy Gonzalez.  
May 23 Waived G Ericka Haney and G Stacy Clinesmith.  
Jun 19 Relieved Head Coach Greg Williams of his duties and hired Bill Laimbeer as Head Coach/Director of Player Personnel.  
Jun 21 Waived C Oksana Zakaluzhnyaya.  
Jun 27 Picked up G Stacy Clinesmith and waived G Begona Garcia.  
Jul 7 Traded F Wendy Palmer and a 2003 second round draft pick to Orlando for G Elaine Powell and a 2003 first round draft pick.  
Oct 17 Hired assistant coaches Laurie Byrd and Pamela McGee to replace Frank Schneider and Tom Cross.

## 2003

Apr 24 Drafted C Ruth Riley first overall in the 2003 WNBA Dispersal Draft.  
Apr 25 2003 WNBA Draft: F,C Cheryl Ford (First Round, 3rd Overall), G Kara Lawson (First Round, 5th Overall), F Syreeta Bromfield (Third Round, 28th Overall).  
Apr 27 Traded G Dominique Canty to Houston for G Allison Curtin.  
Apr 28 Traded G Edwina Brown and G Lenae Williams to Phoenix for G Telisha Quarles and C Petra Ujhelyi.  
Apr 29 Traded G Kara Lawson to Sacramento for G Kedra Holland-Corn.  
May 2 Signed free agent G Korie Hlede.  
May 8 Released G Bryn Britton and F/C Katherine Hanks.  
May 10 Released G Korie Hlede, G Krista Ragan-Binham and F Ekuah Ramsey.  
May 12 Released G Telisha Quarles and F Rhonda Price.  
May 13 Hired Korie Hlede as assistant coach.  
May 19 Traded 2004 Third round draft pick to Minnesota for G Tamara Moore.  
May 21 Released F Syreeta Bromfield, F Kelly Santos and G Kathy Wambe, and announced the retirement of G Niesa Johnson.  
May 23 Signed G Sheila Lambert and released G Stacy Clinesmith.  
May 25 Placed G Allison Curtin (partially torn right ACL) and F,C Astou Ndiaye-Diatta (recovering from giving birth to triplets) on the injured list.  
Jul 27 Activated F,C Astou Ndiaye-Diatta and placed F,C Petra Ujhelyi (low back strain/muscle spasms) on the injured list.  
Jul 31 Traded G Tamara Moore to Phoenix for F Stacey Thomas.  
Aug 25 Placed F,C Cheryl Ford on the injured list (low back strain) and activated F,C Petra Ujhelyi.

## 2004

Jan 6 Selected G Jennifer Rizzotti in 2004 WNBA dispersal draft.  
Feb 11 Traded G Kedra Holland-Corn and 2nd round draft pick to Houston for 2004 11th overall draft pick and 32nd overall draft pick.  
Feb 11 Signed free-agent G Merlika Jones  
Mar 3 Signed C Ruth Riley, G Deanna Nolan, and G Elaine Powell to long-term deals.  
Mar 22 Signed free-agent G Isabel Sanchez.  
Apr 7 Signed G Jae Cross and F Stacey Thomas.  
Apr 17 2004 WNBA Draft: F,C Iciss Tillis (First Round, 11th overall), F Shereka Wright (First Round, 13th overall), G Erika Valek (Second Round, 23rd overall), C Jennifer Smith (Second Round, 32nd overall)/Traded F Shereka Wright, G Sheila Lambert, and G Erika Valek to Phoenix for G Chandi Jones.  
Apr 23 Waived C Petra Ujhelyi.  
May 11 Waived C Jennifer Smith  
May 13 Signed C Stacy Stephens  
May 17 Released G Allison Curtin, F Stacey Thomas, and G Isabel Sanchez, and placed F Ayana Walker on injured list.  
Jun 1 Activated F Ayana Walker and placed C Stacy Stephens on the injured list.  
Jun 15 Placed F Barb Farris on injured list (separated left shoulder) and activated C Stacy Stephens.  
Jul 2 Re-signed guard G Isabel Sanchez, placed G Elaine Powell on injured list (torn plantar fascia in her right foot).  
Jul 4 Released C Stacy Stephens and G Jae Cross  
Jul 5 Signed rookie free-agent F Amisha Carter to seven-day contract.  
Jul 10 Activated F Barb Farris  
Jul 14 Signed F Amisha Carter to second seven-day contract.  
Jul 14 Activated G Elaine Powell and placed F Ayana Walker on the injured list.  
Jul 21 Activated F Ayana Walker, signed F Amisha Carter for remainder of season and placed Carter on injured list.  
Sept 13 Re-signed F Stacey Thomas and placed F Swin Cash (torn ACL in left knee) on injured list.

## 2005

Jan 26 Hired new assistant coach Rick Mahorn to replace Korie Hlede.  
Feb 9 Signed C Irina Osipova.  
Apr 13 Signed G Niele Ivey  
Apr 16 2005 WNBA Draft: C Kara Braxton (First Round, 7th overall), F Dionnah Jackson (First Round, 13th overall), F Nikita Bell (Second Round, 20th overall), and F Jenni Lingor (Third Round, 33rd overall).  
Apr 22 Signed F Eafon Hill  
May 9 Signed G Andrea Stinson  
May 10 Released F Jenni Lingor and F Eafon Hill  
May 17 Released F Nikita Bell  
May 19 Placed F Swin Cash on injured list (Torn left ACL), released F Dionnah Jackson and suspended C Irina Osipova  
Jun 29 Traded G Andrea Stinson and 2006 2nd round draft pick to Phoenix in exchange for F Plenette Pierson  
Jul 3 Re-sign G Andrea Stinson and waived F Ayana Walker  
Jul 5 Activated F Swin Cash and placed F Stacey Thomas on injured list.  
Jul 10 Signed G Sheila Lambert and waived G Niele Ivey.  
Jul 17 Signed G Shiela Lamber for remainder of 2005 season.  
Jul 28 Traded G Chandi Jones, F Stacey Thomas and 2006 1st round draft pick to Minnesota in exchange for G Katie Smith and 2006 2nd round draft pick.  
Nov 16 2005 WNBA Expansion Draft: G Elaine Powell selected by the expansion Chicago Sky.





# ALL-TIME TRANSACTIONS

## 2006

- Jan 12 Assistant Coach Laurie Byrd resigns.
- Feb 1 Signed G Kedra Holland-Corn
- Feb 9 Hired assistant coach Cheryl Reeve
- Apr 5 2006 WNBA Draft: F Ambrosia Anderson (First Round, 17th overall), C Zane Teilane (Third Round, 35th overall)  
Traded Anderson and 2nd Rd. pick in 2007 for F Jackie Batteast and 3rd Rd. pick in 2007 from Minnesota
- May 18 Traded two 2007 third round draft picks to Phoenix in exchange for G Angelina Williams
- May 26 Signed G Sabrina Palie
- Jun 30 Waived C Irina Ospipova
- Jul 25 Signed G Elaine Powell

## 2007

- Feb 22 Traded C Ruth Riley to San Antonio in exchange for C Katie Feenstra and the option to switch first-round draft picks in 2008
- Mar 6 Signed free agent G Shannon Johnson
- Apr 4 2007 WNBA Draft: G Ivory Latta (First Round, 11th overall)
- Apr 5 Waived G Angelina Williams and G Dionnah Jackson  
Kedra Holland-Corn announces her retirement from the WNBA
- Apr 27 Signed free agent G Amy Sanders
- May 19 Waived F Jacqueline Batteast
- Jul 2 Waived G Amy Sanders
- Jul 5 Signed F Iciss Tillis
- Aug 9 Signed C Tausha Mills to a seven-day contract
- Aug 16 Signed F Ayana Walker
- Aug 18 Resigned C Tausha Mills and signed Tyresa Smith for remainder of 2007 season

## 2008

- Feb 6 2008 WNBA Expansion Draft: C Katie Feenstra selected by the expansion Atlanta Dream  
Traded G Ivory Latta to Atlanta in exchange for F LaToya Thomas and the 18th pick in the 2008 WNBA Draft
- Feb 19 Traded F Swin Cash to Seattle in exchange for the fourth pick in the 2008 WNBA Draft
- Apr 9 2008 WNBA Draft: G Alexis Hornbuckle (First Round, 4th overall), F Tasha Humphrey (First Round, 11th overall), C Olayinka Sanni (Second Round, 18th overall), G Natasha Lacy (Second Round, 28th overall), C Valeriya Berezhyńska (Third Round, 42nd overall)  
Signed F Chakhia Cole to a training camp contract
- Apr 16 Signed G Samantha Mahoney to a training camp contract
- Apr 17 Waived G Nina Norman
- Apr 18 Waived F Chakhia Cole, G/F Fantasia Goodwin and G Samantha Mahoney
- Apr 26 Waived F Tyresa Smith, G Natasha Lacy and C Valeriya Berezhyńska
- May 5 Waived F/C Michelle Campbell and G Wanisha Smith
- May 15 Waived G Chrissy Givens
- May 26 Signed G Wanisha Smith
- Jun 18 Waived G Wanisha Smith and signed G Chrissy Givens
- Jun 22 Traded F LaToya Thomas to Minnesota in exchange for G Eshaya Murphy
- Jun 27 Waived G Chrissy Givens
- Jul 11 Signed F/C Stacey Lovelace
- Jul 24 Signed G Nancy Lieberman to a seven-day contract
- Jul 26 Signed C Kelly Schumacher
- Aug 6 Waived F/C Stacey Lovelace
- Aug 12 Traded G Eshaya Murphy, C Tasha Humphrey and a 2009 2nd round draft pick to Washington in exchange for F/C Taj McWilliams-Franklin
- Aug 19 Signed G Ashley Shields to a seven-day contract (effective 8/28) and extended F/C Taj McWilliams-Franklin's contract through 2009
- Sept 5 Signed G Ashley Shields for the remainder of the season
- Nov 20 Re-signed Head Coach Bill Laimbeer to a two-year contract

## 2009

- Jan 9 Matched Los Angeles' offer sheet to restricted free-agent C Kara Braxton
- Jan 29 Signed G Ashley Shields
- Apr 9 Traded G Ashley Shields to the Atlanta Dream in exchange for the 18th overall pick in the 2009 WNBA Draft
- Apr 9 2009 WNBA Draft: G Shavonte Zellous (First Round, 11th overall), C Britany Miller (Second Round, 18th overall), G Tanae Davis-Cain (Third Round, 37th overall)  
Signed G Tiera DeLaHoussaye to a training camp contract
- Apr 16 Signed G Kristin Haynie
- Nov 20 Scholanda Robinson was picked seventh overall during the Sacramento Monarch's Dispersal Draft

## 2010

- Mar 10 Marion Jones signed as a free agent
- Apr 7 2010 WNBA Draft: Amanda Thompson (Second Round, 19th overall), Vivian Frieson (Third Round, 31st overall) // Chante Black and Amber Holt were acquired in a 2010 Draft day deal where the Shock sent the seventh overall pick in 2010 and a second round pick in 2011 to the Connecticut Sun
- Apr 14 Shanna Crossley acquired from the San Antonio Silver Stars in exchange for Crystal Kelly
- Apr 22 Natasha Lacy signed as a free agent
- Apr 28 Christi Thomas signed as a free agent

# ALL-TIME TRADE HISTORY

## 1999

Jul 30 Traded F Cindy Brown and G Korie Hledle to Utah for F Wendy Palmer and F Olympia Scott-Richardson

## 2000

Apr 24 Traded G Jennifer Azzi and the team's first round pick (No. 12 Overall – Naomi Multiauopele) in the 2000 WNBA Draft to the Utah Starzz in exchange for Utah's two first round picks (Nos. 3 and 8 Overall – Edwina Brown, Tamicha Jackson) in the 2000 WNBA Draft.

## 2001

Apr 20 Traded C Val Whiting to the Minnesota Lynx in exchange for Minnesota's second round pick (No. 22 Overall – Kathy Wambe) in the 2002 WNBA Draft.

Apr 24 Traded G Anna DeForge to the Houston Comets in exchange for G Jennifer Rizzotti.

May 13 Traded G Tamicha Jackson to the Portland Fire in exchange for Portland's second round pick (No. 21 Overall – Jill Chapman) in the 2002 WNBA Draft.

May 27 Traded G Jennifer Rizzotti to the Cleveland Rockers in exchange for Cleveland's third round pick (No. 47 Overall – Ericka Haney) in the 2002 WNBA Draft, and traded F/C Olympia Scott-Richardson along with the team's third round pick (No. 34 Overall – Kelly Komara) in the 2002 WNBA Draft to the Indiana Fever in exchange for Indiana's second round pick (No. 20 Overall – Ayana Walker) in the 2002 WNBA Draft.

## 2002

May 3 Traded G Claudia Maria das Neves to the Phoenix Mercury in exchange for Phoenix's fourth round pick \* in the 2003 WNBA Draft.

May 11 Traded the team's fourth round pick \* in the 2003 WNBA Draft to the Sacramento Monarchs in exchange for G Stacy Clinesmith.

Jul 7 Traded F Wendy Palmer and the team's second round pick (No. 13 Overall – Courtney Coleman) in the 2003 WNBA Draft to the Orlando Miracle in exchange for G Elaine Powell and the Miracle's first round pick (No. 5 Overall – Kara Lawson) in the 2003 WNBA Draft.

## 2003

Apr 27 Traded G Dominique Canty to the Houston Comets in exchange for G Allison Curtin.

Apr 28 Traded G Edwina Brown and G Lenae Williams to the Phoenix Mercury in exchange for G Telisha Quarles and C Petra Ujhelyi.

Apr 29 Traded G Kara Lawson to the Sacramento Monarchs in exchange for G Kedra Holland-Corn.

May 19 Traded the team's third round pick (No. 38 Overall – Kate Bulger) in the 2004 WNBA Draft to the Minnesota Lynx in exchange for G Tamara Moore.

Jul 31 Traded G Tamara Moore to the Phoenix Mercury in exchange for G Stacey Thomas.

## 2004

Feb 11 Traded G Kedra Holland-Corn and the team's second round pick (No. 26 Overall – Lindsay Taylor) in the 2004 WNBA Draft to the Houston Comets in exchange for Houston's first round pick (No. 11 Overall – Iciss Tillis) and third round pick (No. 32 Overall – Jennifer Smith) in the 2004 WNBA Draft.

Apr 17 Traded F Shereka Wright, G Sheila Lambert, and G Erika Valek to the Phoenix Mercury in exchange for G Chandi Jones.

## 2005

Apr 14 Traded C Iciss Tillis to the Washington Mystics in exchange for Washington's first round pick (No. 13 Overall – Dionnah Jackson) in the 2005 WNBA Draft.

Jun 29 Traded G Andrea Stinson and the team's second round draft pick (No. 21 Overall – Mistie Williams) in the 2006 WNBA Draft to the Phoenix Mercury in exchange for F Plenette Pierson.

Jul 30 Traded G Chandi Jones, G Stacey Thomas and the team's first round pick (No. 7 Overall – Shona Thorburn) in the 2006 WNBA Draft to the Minnesota Lynx in exchange for Katie Smith and Minnesota's second round pick (No. 17 Overall – Ambrosia Anderson) in the 2006 WNBA Draft.

## 2006

Apr 5 Traded F Ambrosia Anderson and the team's second round pick (No. 24 Overall – Kathrin Ress) in 2007 WNBA Draft to the Minnesota Lynx in exchange for G Jacqueline Batteast and Minnesota's third round pick (No. 28 Overall – Leah Rush) in the 2007 WNBA Draft.

May 18 Traded the team's two third round draft picks (Nos. 28 and 37 – Leah Rush & Emily Westerberg) to the Phoenix Mercury in exchange for G Angelina Williams.

## 2007

Feb 22 Traded C Ruth Riley to the San Antonio Silver Stars in exchange for C Katie Feenstra and the option to switch first round picks in the 2008 WNBA Draft.

## 2008

Feb 6 Traded G Ivory Latta to Atlanta in exchange for F LaToya Thomas and the 18th pick in the 2008 WNBA Draft

Feb 19 Traded F Swin Cash to Seattle in exchange for the fourth pick in the 2008 WNBA Draft

Jun 22 Traded F LaToya Thomas to Minnesota in exchange for G Eshaya Murphy.

Aug 12 Traded Eshaya Murphy, Tasha Humphrey and a 2009 2nd round draft pick in exchange for C Taj McWilliams-Franklin

## 2009

Apr 9 Traded G Ashley Shields to Atlanta in exchange for the 18th pick in the 2009 WNBA Draft

## 2010

Apr 7 Traded 2010 first round pick (#7) and 2011 second round pick to Connecticut in exchange for Chante Black and Amber Holt

Apr 14 Traded Crystal Kelly to San Antonio in exchange for Shanna Crossley

\* The WNBA reduced the number of rounds in the 2003 WNBA Draft to three rendering all fourth round picks obsolete.



## 2010 WNBA DRAFT

Amanda Thompson, Oklahoma (2nd Rd., 19th overall)  
 Vivian Frieson, Gonzaga (3rd Rd., 31st overall)

## 2009 WNBA DISPERSAL DRAFT

Shalonda Robinson, Sacramento Monarchs (7th overall)

## 2009 WNBA DRAFT

Shavonte Zellous, Pittsburgh (1st Rd., 11th overall)  
 Britany Miller, Florida State (2nd Rd., 18th overall)  
 Tanae Davis-Cain, Florida State (3rd Rd., 37th overall)

## 2008 WNBA DRAFT

Alexis Hornbuckle (1st Rd., 4th overall)  
 Tasha Humphrey (1st Rd., 11th overall),  
 Olayinka Sanni (2nd Rd., 18th overall),  
 Natasha Lacy (2nd Rd., 28th overall),  
 Valeriya Berezhyńska (3rd Rd., 42nd overall)

## 2007 WNBA DRAFT

Ivory Latta, North Carolina (1st Rd., 11th overall)

## 2006 WNBA DRAFT

Ambrosia Anderson, BYU (2nd Rd., 17th overall)  
 Zane Teilane, Western Illinois (3rd Rd., 35th overall)

## 2005 WNBA DRAFT

Kara Braxton (1st Rd., 7th overall)  
 Dionnah Jackson (1st Rd. 13th overall)  
 Nikita Bell (2nd Rd., 20th overall)  
 Jenni Lingo (3rd Rd., 33rd overall)

## 2004 WNBA DRAFT

Iciss Tillis, Duke (1st Rd., 11th overall)  
 Shereka Wright, Purdue (1st Rd., 13th overall)  
 Erika Valek, Purdue (2nd Rd., 23rd overall)  
 Jennifer Smith, Michigan (3rd Rd., 32nd overall)

## 2004 WNBA DISPERSAL DRAFT

Jennifer Rizzotti, Cleveland Rockers (1st Rd., 13th overall)

## 2003 WNBA DRAFT

Cheryl Ford, Louisiana Tech (1st Rd., 3rd overall)  
 Kara Lawson, Tennessee (1st Rd., 5th overall)  
 Syreeta Bromfield, Michigan State (3rd Rd., 28th overall)

## 2003 WNBA DISPERSAL DRAFT

Ruth Riley, Miami Sol (1st overall)

## 2002 WNBA DRAFT

Swin Cash, Connecticut (1st Rd., 2nd overall)  
 Lenae Williams, DePaul (2nd Rd., 18th overall)  
 Ayana Walker, Louisiana Tech (2nd Rd., 20th overall)  
 Jill Chapman, Indiana (2nd Rd., 21st overall)  
 Kathy Wambe, Belgium (2nd Rd., 22nd overall)  
 Ericka Haney, Notre Dame (3rd Rd., 47th overall)

## 2001 WNBA DRAFT

Deanna Nolan, Georgia (1st Rd., 6th overall)  
 Jae Kingi, Australia (2nd Rd., 22nd overall)  
 Svetlana Volnaya, Virginia (3rd Rd., 38th overall)  
 Kelly Santos, Brazil (4th Rd., 54th overall)

## 2000 WNBA DRAFT

Edwina Brown, Texas (1st Rd., 3rd overall)  
 Tamicha Jackson, Louisiana Tech (1st Rd., 8th overall)  
 Chevonne Hammond, Vanderbilt (3rd Rd., 44th overall)  
 Cal Bouchard, Boston College (4th Rd., 60th overall)

## 1999 WNBA DRAFT

Jennifer Azzi, Stanford (1st Rd., 5th overall)  
 Val Whiting, Stanford (2nd Rd., 17th overall)  
 Dominique Canty, Alabama (3rd Rd., 29th overall)  
 Astou Ndiaye-Diatta, Southern Nazarene (4th Rd., 41st overall)

## 1998 WNBA DRAFT

Korie Hlede, Duquesne (1st Rd., 4th overall)  
 Rachael Sporn, Underdale Adelaide (2nd Rd., 14th overall)  
 Gergana Branzova, Florida International (3rd Rd., 24th overall)  
 Sandy Brondello, Western Sidney (4th Rd., 34th overall)

## 1998 WNBA EXPANSION DRAFT

Rhonda Blades, New York Liberty (1st Rd., 1st overall)  
 Tajama Abraham, Sacramento Monarchs (2nd Rd., 3rd overall)  
 Tara Williams, Phoenix Mercury (3rd Rd., 5th overall)  
 Lynette Woodard, Cleveland Rockers (4th Rd., 7th overall)



# ALL-TIME COACHING HISTORY

YEAR	HEAD COACH	REGULAR SEASON						POSTSEASON	
		TOTAL		HOME		AWAY		W-L	PCT
		W-L	PCT	W-L	PCT	W-L	PCT		
1998	Nancy Lieberman-Cline	17-13	.567	11-4	.733	6-9	.400	----	
1999	Nancy Lieberman-Cline	15-17	.469	7-9	.438	8-8	.500	0-1	.000
2000	Nancy Lieberman-Cline	14-18	.438	8-8	.500	6-10	.375	----	
2001	Greg Williams	10-22	.313	6-10	.375	4-12	.250	----	
2002	Greg Williams	0-10	.000	0-2	.000	0-8	.000	----	
	Bill Laimbeer	9-13	.429	7-9	.438	2-4	.333	----	
2003	Bill Laimbeer	25-9	.735	13-4	.765	12-5	.706	6-2	.750
2004	Bill Laimbeer	17-17	.500	8-9	.471	9-8	.529	1-2	.333
2005	Bill Laimbeer	16-18	.470	12-5	.706	4-13	.235	0-2	.000
2006	Bill Laimbeer	23-11	.676	14-3	.824	9-8	.529	7-3	.700
2007	Bill Laimbeer	24-10	.706	12-5	.706	12-5	.706	6-5	.545
2008	Bill Laimbeer	22-12	.647	14-3	.827	8-9	.471	7-2	.777
2009	Bill Laimbeer	18-16	.529	11-6	.647	7-10	.412	2-3	.400
<b>TOTALS</b>	Nancy Lieberman-Cline	46-48	.489	26-21	.553	20-27	.426	0-1	.000
	Greg Williams	10-32	.238	6-12	.333	4-20	.167	----	
	Bill Laimbeer	136-90	.602	80-38	.678	56-52	.519	27-16	.628
	<b>Totals</b>	<b>210-186</b>	<b>.530</b>	<b>123-77</b>	<b>.615</b>	<b>87-109</b>	<b>.444</b>	<b>29-20</b>	<b>.592</b>





# ALL-TIME ROSTER

## 40-Tajama Abraham (George Washington) Pos: C Ht: 6'2" Wt: 190 DOB: 9/27/75

	G	GS	MIN	FGM	FGA	PCT	3P	3PA	PCT	FTM	FTA	PCT	OR	DR	REB	AS	PF	ST	TO	BLK	PTS
1998	12	0	44	5	14	.357	0	0	----	8	15	.533	2	5	7	0	8	2	5	1	18
Shock Totals	12	0	44	5	14	.357	0	0	----	8	15	.533	2	5	7	0	8	2	5	1	18
WNBA Totals	42	5	466	53	140	.379	0	0	----	34	53	.642	34	40	74	13	78	14	54	13	140

## 8-Jennifer Azzi (Stanford) Pos: G Ht: 5'8" Wt: 140 DOB: 8/31/68

	G	GS	MIN	FGM	FGA	PCT	3P	3PA	PCT	FTM	FTA	PCT	OR	DR	REB	AS	PF	ST	TO	BLK	PTS
1999	28	19	838	93	181	.514	30	58	.517	86	104	.827	5	56	61	106	103	24	56	4	302
Shock Totals	28	19	838	93	181	.514	30	58	.517	86	104	.827	5	56	61	106	103	24	56	4	302
WNBA Totals	141	132	4889	391	878	.445	158	345	.458	348	412	.845	45	315	360	638	435	112	281	42	1288

## 21-Jacqueline Batteast (Notre Dame) Pos: F Ht: 6'1" Wt: 163 DOB: 3/26/83

	G	GS	MIN	FGM	FGA	PCT	3P	3PA	PCT	FTM	FTA	PCT	OR	DR	REB	AS	PF	ST	TO	BLK	PTS
2006	26	1	178	15	54	.278	2	14	.143	4	7	.571	13	12	25	7	21	2	4	3	36
Shock Totals	26	1	178	15	54	.278	2	14	.143	4	7	.571	13	12	25	7	21	2	4	3	36
WNBA Totals	34	1	224	15	60	.250	2	14	.143	4	7	.571	13	17	30	10	25	2	7	4	36

## 10-Rhonda Blades (Vanderbilt) Pos: G Ht: 5'7" Wt: 138 DOB: 10/29/72

	G	GS	MIN	FGM	FGA	PCT	3P	3PA	PCT	FTM	FTA	PCT	OR	DR	REB	AS	PF	ST	TO	BLK	PTS
1998	29	2	340	20	78	.256	12	50	.240	14	29	.483	5	27	32	41	47	12	41	1	66
Shock Totals	29	2	340	20	78	.256	12	50	.250	14	29	.483	5	27	32	41	47	12	41	1	66
WNBA Totals	57	2	630	45	148	.304	29	104	.279	27	49	.551	11	42	53	61	102	26	80	2	146

## 11-Carla Boyd (Australia) Pos: F Ht: 6'1" Wt: 172 DOB: 10/31/75

	G	GS	MIN	FGM	FGA	PCT	3P	3PA	PCT	FTM	FTA	PCT	OR	DR	REB	AS	PF	ST	TO	BLK	PTS
1998	30	24	817	89	260	.342	19	63	.302	48	76	.632	51	67	118	68	88	27	52	10	245
1999	32	26	694	69	174	.397	17	51	.333	17	27	.630	25	47	72	51	84	24	54	8	172
2001	21	0	230	23	67	.343	11	36	.306	18	20	.900	10	16	26	14	32	11	16	2	75
WNBA Totals	83	50	1741	181	501	.361	47	150	.313	83	123	.675	86	130	216	133	204	62	122	20	492

## 34-Gergana Branzova (Florida International) Pos: F Ht: 6'4" Wt: 175 DOB: 7/25/76

	G	GS	MIN	FGM	FGA	PCT	3P	3PA	PCT	FTM	FTA	PCT	OR	DR	REB	AS	PF	ST	TO	BLK	PTS
1998	26	0	204	29	65	.446	0	4	.000	11	20	.550	13	29	42	7	42	3	21	4	69
WNBA Totals	26	0	204	29	65	.446	0	4	.000	11	20	.550	13	29	42	7	42	3	21	4	69

## 45-Kara Braxton (Georgia) Pos: C Ht: 6'6" Wt: 190 DOB: 2/18/83

	G	GS	MIN	FGM	FGA	PCT	3P	3PA	PCT	FTM	FTA	PCT	OR	DR	REB	AS	PF	ST	TO	BLK	PTS
2005	33	2	455	97	210	.462	0	1	.000	33	60	.550	42	58	100	14	78	18	52	13	227
2006	34	1	359	58	143	.406	0	2	.000	30	48	.625	42	75	117	26	83	11	53	11	146
2007	31	20	545	84	188	.447	0	0	.000	39	58	.672	54	112	166	16	91	14	62	16	207
2008	33	10	590	107	258	.415	0	2	.000	81	109	.743	48	120	168	27	84	14	54	24	295
2009	28	2	504	106	201	.527	0	0	.000	40	62	.645	66	101	167	41	79	19	51	18	252
Career	159	35	2,455	452	1,000	.452	0	5	.000	223	337	.662	252	466	718	124	415	76	272	82	1,127

## 6-Sandy Brondello (Western Sydney) Pos: G Ht: 5'7" Wt: 136 DOB: 8/20/68

	G	GS	MIN	FGM	FGA	PCT	3P	3PA	PCT	FTM	FTA	PCT	OR	DR	REB	AS	PF	ST	TO	BLK	PTS
1998	30	28	993	157	367	.428	16	44	.364	96	104	.923	18	69	87	98	58	38	64	1	426
1999	32	32	1002	152	347	.438	37	76	.487	83	98	.847	29	37	66	73	81	25	75	5	424
Shock Totals	62	60	1995	309	714	.433	53	120	.442	179	202	.886	47	106	153	171	139	63	139	6	850
WNBA Totals	155	146	4583	665	1606	.414	114	278	.410	316	370	.854	83	217	300	349	298	148	252	16	1760

## 14-Cindy Brown (Long Beach State) Pos: F Ht: 6'2" Wt: 183 DOB: 3/16/65

	G	GS	MIN	FGM	FGA	PCT	3P	3PA	PCT	FTM	FTA	PCT	OR	DR	REB	AS	PF	ST	TO	BLK	PTS
1998	30	30	965	126	268	.470	20	61	.329	82	114	.719	70	231	301	53	105	51	67	22	354
1999	21	21	490	46	146	.315	7	30	.233	45	65	.692	35	78	113	22	45	25	35	12	144
Shock Totals	51	51	1455	172	414	.415	27	91	.297	127	179	.710	105	309	414	75	150	76	102	34	498
WNBA Totals	60	51	1611	183	446	.410	28	101	.277	138	195	.708	119	328	447	85	166	85	114	36	532



# ALL-TIME ROSTER

## 24-Edwina Brown (Texas) Pos: G/F Ht: 5'9" Wt: 163 DOB: 7/1/78

	G	GS	MIN	FGM	FGA	PCT	3P	3PA	PCT	FTM	FTA	PCT	OR	DR	REB	AS	PF	ST	TO	BLK	PTS
2000	32	7	619	60	168	.357	1	4	.250	67	80	.838	36	52	88	72	77	24	68	5	188
2001	32	14	800	85	232	.366	20	53	.377	47	60	.783	31	70	101	87	83	33	68	7	237
2002	28	7	549	43	131	.328	6	12	.500	23	32	.719	29	53	82	58	73	25	60	7	115
<b>Shock Totals</b>	<b>92</b>	<b>28</b>	<b>1968</b>	<b>188</b>	<b>531</b>	<b>.354</b>	<b>27</b>	<b>69</b>	<b>.391</b>	<b>137</b>	<b>172</b>	<b>.797</b>	<b>96</b>	<b>175</b>	<b>271</b>	<b>217</b>	<b>233</b>	<b>82</b>	<b>196</b>	<b>19</b>	<b>540</b>
<b>WNBA Totals</b>	<b>130</b>	<b>34</b>	<b>2520</b>	<b>230</b>	<b>688</b>	<b>.334</b>	<b>27</b>	<b>72</b>	<b>.375</b>	<b>175</b>	<b>218</b>	<b>.803</b>	<b>126</b>	<b>220</b>	<b>346</b>	<b>280</b>	<b>279</b>	<b>113</b>	<b>245</b>	<b>26</b>	<b>662</b>

## 20-Lesley Brown (Virginia) Pos: F Ht: 6'0" Wt: 165 DOB: 6/3/77

	G	GS	MIN	FGM	FGA	PCT	3P	3PA	PCT	FTM	FTA	PCT	OR	DR	REB	AS	PF	ST	TO	BLK	PTS
1999	13	0	43	7	16	.438	1	2	.500	4	6	.667	2	7	9	2	10	1	6	1	19
<b>WNBA Totals</b>	<b>13</b>	<b>0</b>	<b>43</b>	<b>7</b>	<b>16</b>	<b>.438</b>	<b>1</b>	<b>2</b>	<b>.500</b>	<b>4</b>	<b>6</b>	<b>.667</b>	<b>2</b>	<b>7</b>	<b>9</b>	<b>2</b>	<b>10</b>	<b>1</b>	<b>6</b>	<b>1</b>	<b>19</b>

## 10-Dominique Canty (Alabama) Pos: G/F Ht: 5'10" Wt: 155 DOB: 3/2/77

	G	GS	MIN	FGM	FGA	PCT	3P	3PA	PCT	FTM	FTA	PCT	OR	DR	REB	AS	PF	ST	TO	BLK	PTS
1999	26	11	646	76	229	.332	3	17	.176	94	136	.691	35	45	80	38	57	26	45	1	249
2000	28	27	784	83	203	.409	0	5	.000	91	131	.695	31	39	70	82	64	49	51	5	257
2001	32	18	625	70	193	.363	1	5	.200	56	74	.757	45	38	83	70	69	31	55	1	197
2002	28	12	625	52	154	.338	1	5	.200	55	76	.724	24	45	69	83	59	21	56	4	160
<b>Shock Totals</b>	<b>114</b>	<b>68</b>	<b>2680</b>	<b>281</b>	<b>779</b>	<b>.361</b>	<b>5</b>	<b>32</b>	<b>.156</b>	<b>296</b>	<b>417</b>	<b>.710</b>	<b>135</b>	<b>167</b>	<b>302</b>	<b>273</b>	<b>249</b>	<b>127</b>	<b>207</b>	<b>11</b>	<b>863</b>
<b>WNBA Totals</b>	<b>284</b>	<b>186</b>	<b>7039</b>	<b>706</b>	<b>1838</b>	<b>.384</b>	<b>10</b>	<b>64</b>	<b>.156</b>	<b>709</b>	<b>1008</b>	<b>.703</b>	<b>291</b>	<b>490</b>	<b>781</b>	<b>776</b>	<b>599</b>	<b>285</b>	<b>514</b>	<b>22</b>	<b>2131</b>

## 21-Amisha Carter (Louisiana Tech) Pos: F Ht: 6'2" Wt: 179 DOB: 6/21/82

	G	GS	MIN	FGM	FGA	PCT	3P	3PA	PCT	FTM	FTA	PCT	OR	DR	REB	AS	PF	ST	TO	BLK	PTS
2004	2	0	13	0	0	---	0	0	---	1	2	0.500	0	4	4	2	5	2	3	0	1
<b>Shock Totals</b>	<b>2</b>	<b>0</b>	<b>13</b>	<b>0</b>	<b>0</b>	<b>---</b>	<b>0</b>	<b>0</b>	<b>---</b>	<b>1</b>	<b>2</b>	<b>0.500</b>	<b>0</b>	<b>4</b>	<b>4</b>	<b>2</b>	<b>5</b>	<b>2</b>	<b>3</b>	<b>0</b>	<b>1</b>
<b>WNBA Totals</b>	<b>5</b>	<b>0</b>	<b>26</b>	<b>0</b>	<b>1</b>	<b>.000</b>	<b>0</b>	<b>0</b>	<b>---</b>	<b>1</b>	<b>2</b>	<b>0.500</b>	<b>0</b>	<b>6</b>	<b>6</b>	<b>2</b>	<b>9</b>	<b>2</b>	<b>4</b>	<b>0</b>	<b>1</b>

## 32-Swin Cash (Connecticut) Pos: F Ht: 6'2" Wt: 162 DOB: 9/22/79

	G	GS	MIN	FGM	FGA	PCT	3P	3PA	PCT	FTM	FTA	PCT	OR	DR	REB	AS	PF	ST	TO	BLK	PTS
2002	32	32	1079	144	353	.408	13	63	.206	173	227	.762	77	145	222	86	85	37	100	31	474
2003	33	33	1097	195	430	.453	12	40	.300	146	214	.682	65	128	193	119	76	43	108	23	548
2004	32	32	1105	180	384	.469	8	23	.348	158	219	.721	78	130	208	135	84	44	81	29	526
2005	21	21	458	48	126	.381	2	10	.200	21	32	.656	42	46	88	43	44	12	47	6	119
2006	34	34	990	124	323	.384	1	13	.077	109	143	.762	63	105	168	106	85	20	88	11	358
2007	31	31	959	126	307	.410	0	3	.000	92	121	.760	54	135	189	79	70	19	81	13	344
<b>Shock Totals</b>	<b>183</b>	<b>183</b>	<b>5689</b>	<b>817</b>	<b>1923</b>	<b>.425</b>	<b>36</b>	<b>152</b>	<b>.237</b>	<b>699</b>	<b>956</b>	<b>.731</b>	<b>379</b>	<b>689</b>	<b>1068</b>	<b>568</b>	<b>444</b>	<b>175</b>	<b>505</b>	<b>113</b>	<b>2369</b>
<b>WNBA Totals</b>	<b>214</b>	<b>211</b>	<b>6616</b>	<b>931</b>	<b>2216</b>	<b>.420</b>	<b>37</b>	<b>160</b>	<b>.231</b>	<b>821</b>	<b>1114</b>	<b>.737</b>	<b>425</b>	<b>810</b>	<b>1235</b>	<b>626</b>	<b>516</b>	<b>196</b>	<b>574</b>	<b>145</b>	<b>2720</b>

## 42-Jill Chapman-Daily (Indiana) Pos: C Ht: 6'5" Wt: 205 DOB: 11/4/79

	G	GS	MIN	FGM	FGA	PCT	3P	3PA	PCT	FTM	FTA	PCT	OR	DR	REB	AS	PF	ST	TO	BLK	PTS
2002	19	0	119	10	27	.370	0	1	.000	2	3	.667	11	15	26	0	20	3	8	2	22
<b>WNBA Totals</b>	<b>19</b>	<b>0</b>	<b>119</b>	<b>10</b>	<b>27</b>	<b>.370</b>	<b>0</b>	<b>1</b>	<b>.000</b>	<b>2</b>	<b>3</b>	<b>.667</b>	<b>11</b>	<b>15</b>	<b>26</b>	<b>0</b>	<b>20</b>	<b>3</b>	<b>8</b>	<b>2</b>	<b>22</b>

## 21-Stacy Clinesmith (UC Santa Barbara) Pos: G Ht: 5'5" Wt: 148 DOB: 4/22/78

	G	GS	MIN	FGM	FGA	PCT	3P	3PA	PCT	FTM	FTA	PCT	OR	DR	REB	AS	PF	ST	TO	BLK	PTS
2002	12	0	105	8	21	.381	6	15	.400	5	6	.833	1	4	5	17	6	1	6	1	27
<b>Shock Totals</b>	<b>12</b>	<b>0</b>	<b>105</b>	<b>8</b>	<b>21</b>	<b>.381</b>	<b>6</b>	<b>15</b>	<b>.400</b>	<b>5</b>	<b>6</b>	<b>.833</b>	<b>1</b>	<b>4</b>	<b>5</b>	<b>17</b>	<b>6</b>	<b>1</b>	<b>6</b>	<b>1</b>	<b>27</b>
<b>Career Totals</b>	<b>54</b>	<b>2</b>	<b>465</b>	<b>32</b>	<b>92</b>	<b>.348</b>	<b>20</b>	<b>66</b>	<b>.303</b>	<b>19</b>	<b>23</b>	<b>.826</b>	<b>8</b>	<b>30</b>	<b>38</b>	<b>80</b>	<b>35</b>	<b>14</b>	<b>37</b>	<b>2</b>	<b>103</b>

## 13-Allison Curtin (Tulsa) Pos: G Ht: 5'11" Wt: 151 DOB: 3/31/80

	G	GS	MIN	FGM	FGA	PCT	3P	3PA	PCT	FTM	FTA	PCT	OR	DR	REB	AS	PF	ST	TO	BLK	PTS
2003	0	0	0	0	0	---	0	0	---	0	0	---	0	0	0	0	0	0	0	0	0
<b>WNBA Totals</b>	<b>0</b>	<b>0</b>	<b>0</b>	<b>0</b>	<b>0</b>	<b>---</b>	<b>0</b>	<b>0</b>	<b>---</b>	<b>0</b>	<b>0</b>	<b>---</b>	<b>0</b>	<b>0</b>	<b>0</b>	<b>0</b>	<b>0</b>	<b>0</b>	<b>0</b>	<b>0</b>	<b>0</b>





# ALL-TIME ROSTER

## 30-Anna DeForge (Nebraska) Pos: G Ht: 5'10" Wt: 160 DOB: 4/14/76

	G	GS	MIN	FGM	FGA	PCT	3P	3PA	PCT	FTM	FTA	PCT	OR	DR	REB	AS	PF	ST	TO	BLK	PTS
2000	27	10	433	51	126	.405	18	56	.321	25	32	.781	9	38	47	47	34	27	33	4	145
<b>Shock Totals</b>	<b>27</b>	<b>10</b>	<b>433</b>	<b>51</b>	<b>126</b>	<b>.405</b>	<b>18</b>	<b>56</b>	<b>.321</b>	<b>25</b>	<b>32</b>	<b>.781</b>	<b>9</b>	<b>38</b>	<b>47</b>	<b>47</b>	<b>34</b>	<b>27</b>	<b>33</b>	<b>4</b>	<b>145</b>
<b>WNBA Totals</b>	<b>230</b>	<b>206</b>	<b>6420</b>	<b>846</b>	<b>2095</b>		<b>334</b>	<b>890</b>		<b>377</b>	<b>459</b>		<b>187</b>	<b>562</b>	<b>749</b>	<b>493</b>	<b>358</b>	<b>262</b>	<b>367</b>	<b>49</b>	<b>2403</b>

## 54-Barbara Farris (Tulane) Pos: F/C Ht: 6'3" Wt: 195 DOB: 9/10/76

	G	GS	MIN	FGM	FGA	PCT	3P	3PA	PCT	FTM	FTA	PCT	OR	DR	REB	AS	PF	ST	TO	BLK	PTS
2000	14	2	130	15	30	.500	0	1	.000	15	27	.556	16	16	32	2	30	6	14	1	45
2001	31	10	559	46	98	.469	0	0	----	37	58	.638	41	68	109	16	68	7	30	5	129
2002	32	16	564	49	117	.419	0	1	.000	45	61	.738	29	65	94	16	62	12	38	9	143
2003	34	0	522	43	99	.434	0	0	----	41	63	.651	29	53	82	23	62	10	41	4	127
2004	26	0	422	41	80	.513	0	0	----	36	54	.667	28	33	61	7	46	8	26	2	118
2005	34	1	444	25	73	.342	0	0	----	33	54	.611	31	53	84	22	52	9	42	1	83
2009	13	3	110	2	9	.222	0	0	.00	13	16	.813	3	15	18	5	17	5	9	0	17
<b>Shock Totals</b>	<b>184</b>	<b>32</b>	<b>2751</b>	<b>221</b>	<b>506</b>	<b>.441</b>	<b>0</b>	<b>2</b>	<b>.000</b>	<b>220</b>	<b>333</b>	<b>.653</b>	<b>177</b>	<b>303</b>	<b>480</b>	<b>91</b>	<b>337</b>	<b>57</b>	<b>200</b>	<b>22</b>	<b>645</b>
<b>WNBA Totals</b>	<b>280</b>	<b>74</b>	<b>4,484</b>	<b>380</b>	<b>878</b>	<b>.433</b>	<b>0</b>	<b>5</b>	<b>.000</b>	<b>334</b>	<b>490</b>	<b>.682</b>	<b>287</b>	<b>544</b>	<b>831</b>	<b>160</b>	<b>564</b>	<b>103</b>	<b>320</b>	<b>32</b>	<b>1,094</b>

## 44-Katie Feenstra (Liberty) Pos: C Ht: 6'8" Wt: 240 DOB: 11/17/82

	G	GS	MIN	FGM	FGA	PCT	3P	3PA	PCT	FTM	FTA	PCT	OR	DR	REB	AS	PF	ST	TO	BLK	PTS
2007	34	12	447	69	131	.527	0	0	---	39	53	.736	55	111	166	7	77	7	40	25	177
<b>Shock Totals</b>	<b>34</b>	<b>12</b>	<b>447</b>	<b>69</b>	<b>131</b>	<b>.527</b>	<b>0</b>	<b>0</b>	<b>---</b>	<b>39</b>	<b>53</b>	<b>.736</b>	<b>55</b>	<b>111</b>	<b>166</b>	<b>7</b>	<b>77</b>	<b>7</b>	<b>40</b>	<b>25</b>	<b>177</b>
<b>Career Totals</b>	<b>135</b>	<b>44</b>	<b>2213</b>	<b>350</b>	<b>711</b>	<b>.492</b>	<b>0</b>	<b>0</b>	<b>---</b>	<b>260</b>	<b>374</b>	<b>.695</b>	<b>229</b>	<b>451</b>	<b>680</b>	<b>37</b>	<b>362</b>	<b>31</b>	<b>229</b>	<b>122</b>	<b>960</b>

## 35-Cheryl Ford (Louisiana Tech) Pos: F Ht: 6'3" Wt: 191 DOB: 6/6/81

	G	GS	MIN	FGM	FGA	PCT	3P	3PA	PCT	FTM	FTA	PCT	OR	DR	REB	AS	PF	ST	TO	BLK	PTS
2003	32	32	956	128	270	.474	0	0	----	88	129	.682	99	235	334	27	109	32	79	31	344
2004	31	31	912	118	287	.411	0	0	----	93	158	.589	104	193	297	34	118	41	54	25	329
2005	33	33	932	120	279	.430	0	0	----	73	150	.487	113	209	322	26	143	33	69	46	313
2006	32	32	920	157	315	.498	0	0	----	129	199	.648	130	233	363	45	114	38	58	25	443
2007	15	15	460	71	143	.497	0	0	----	53	83	.639	48	120	168	22	54	28	42	11	195
2008	24	24	637	89	185	.481	0	0	----	65	116	.560	74	134	208	22	70	24	23	9	243
<b>WNBA Totals</b>	<b>167</b>	<b>167</b>	<b>4816</b>	<b>683</b>	<b>1479</b>	<b>.462</b>	<b>0</b>	<b>0</b>	<b>----</b>	<b>501</b>	<b>835</b>	<b>.600</b>	<b>568</b>	<b>1124</b>	<b>1692</b>	<b>176</b>	<b>608</b>	<b>196</b>	<b>325</b>	<b>147</b>	<b>1867</b>

## 5-Begona Garcia (Spain) Pos: G Ht: 5'5" Wt: 135 DOB: 1/3/76

	G	GS	MIN	FGM	FGA	PCT	3P	3PA	PCT	FTM	FTA	PCT	OR	DR	REB	AS	PF	ST	TO	BLK	PTS
2002	8	0	64	2	11	.182	2	6	.333	2	4	.500	0	4	4	9	8	3	11	0	8
<b>WNBA Totals</b>	<b>8</b>	<b>0</b>	<b>64</b>	<b>2</b>	<b>11</b>	<b>.182</b>	<b>2</b>	<b>6</b>	<b>.333</b>	<b>2</b>	<b>4</b>	<b>.500</b>	<b>0</b>	<b>4</b>	<b>4</b>	<b>9</b>	<b>8</b>	<b>3</b>	<b>11</b>	<b>0</b>	<b>8</b>

## 10-Chrissy Givens (Middle Tennessee) Pos: G Ht: 5'11" Wt: 165 DOB: 7/26/85

	G	GS	MIN	FGM	FGA	PCT	3P	3PA	PCT	FTM	FTA	PCT	OR	DR	REB	AS	PF	ST	TO	BLK	PTS
2008	3	0	10	0	2	.000	0	0	---	2	2	1.000	0	0	0	2	2	0	2	0	2
<b>WNBA Totals</b>	<b>3</b>	<b>0</b>	<b>10</b>	<b>0</b>	<b>2</b>	<b>.000</b>	<b>0</b>	<b>0</b>	<b>---</b>	<b>2</b>	<b>2</b>	<b>1.000</b>	<b>0</b>	<b>0</b>	<b>0</b>	<b>2</b>	<b>2</b>	<b>0</b>	<b>2</b>	<b>0</b>	<b>2</b>

## 50-Wanda Guyton (South Florida) Pos: F Ht: 6'1" Wt: 178 DOB: 10/14/68

	G	GS	MIN	FGM	FGA	PCT	3P	3PA	PCT	FTM	FTA	PCT	OR	DR	REB	AS	PF	ST	TO	BLK	PTS
1999	11	0	98	4	17	.235	0	0	----	13	16	.813	8	18	26	2	21	2	10	2	21
<b>Shock Totals</b>	<b>11</b>	<b>0</b>	<b>98</b>	<b>4</b>	<b>17</b>	<b>.235</b>	<b>0</b>	<b>0</b>	<b>----</b>	<b>13</b>	<b>16</b>	<b>.813</b>	<b>8</b>	<b>18</b>	<b>26</b>	<b>2</b>	<b>21</b>	<b>2</b>	<b>10</b>	<b>2</b>	<b>21</b>
<b>WNBA Totals</b>	<b>37</b>	<b>26</b>	<b>780</b>	<b>61</b>	<b>150</b>	<b>.436</b>	<b>0</b>	<b>0</b>	<b>----</b>	<b>51</b>	<b>84</b>	<b>.607</b>	<b>84</b>	<b>78</b>	<b>162</b>	<b>14</b>	<b>108</b>	<b>29</b>	<b>55</b>	<b>11</b>	<b>173</b>

## 24-Angela Hamblin (Iowa) Pos: F Ht: 5'10" Wt: 170 DOB: 9/30/76

	G	GS	MIN	FGM	FGA	PCT	3P	3PA	PCT	FTM	FTA	PCT	OR	DR	REB	AS	PF	ST	TO	BLK	PTS
1998	6	0	29	2	8	.250	1	2	.500	1	2	.500	2	5	7	2	4	1	7	0	6
<b>WNBA Totals</b>	<b>6</b>	<b>0</b>	<b>29</b>	<b>2</b>	<b>8</b>	<b>.250</b>	<b>1</b>	<b>2</b>	<b>.500</b>	<b>1</b>	<b>2</b>	<b>.500</b>	<b>2</b>	<b>5</b>	<b>7</b>	<b>2</b>	<b>4</b>	<b>1</b>	<b>7</b>	<b>0</b>	<b>6</b>

## 31-Kristin Haynie (Michigan State) Pos: FG Ht: 5'9" Wt: 175 DOB: 6/17/83

	G	GS	MIN	FGM	FGA	PCT	3P	3PA	PCT	FTM	FTA	PCT	OR	DR	REB	AS	PF	ST	TO	BLK	PTS
<b>WNBA Totals</b>	<b>160</b>	<b>8</b>	<b>2,253</b>	<b>206</b>	<b>587</b>	<b>.351</b>	<b>54</b>	<b>167</b>	<b>.323</b>	<b>89</b>	<b>111</b>	<b>.802</b>	<b>70</b>	<b>192</b>	<b>262</b>	<b>292</b>	<b>135</b>	<b>14</b>	<b>221</b>	<b>202</b>	<b>555</b>

# ALL-TIME ROSTER

## 7-Korie Hlede (Duquesne) Pos: G Ht: 5'9" Wt: 155 DOB: 3/29/75

	G	GS	Min	FGM	FGA	PCT	3P	3PA	PCT	FTM	FTA	PCT	OR	DR	Reb	As	PF	St	TO	Blk	Pts
1998	27	27	912	135	345	.391	29	74	.392	83	103	.796	39	102	141	73	66	21	88	1	382
1999	21	10	408	67	172	.390	8	24	.333	42	49	.857	24	31	55	25	49	22	32	2	184
<b>Shock Totals</b>	<b>48</b>	<b>37</b>	<b>1320</b>	<b>202</b>	<b>517</b>	<b>.391</b>	<b>37</b>	<b>98</b>	<b>.378</b>	<b>125</b>	<b>152</b>	<b>.822</b>	<b>63</b>	<b>133</b>	<b>196</b>	<b>98</b>	<b>115</b>	<b>43</b>	<b>120</b>	<b>3</b>	<b>566</b>
<b>WNBA Totals</b>	<b>133</b>	<b>79</b>	<b>3048</b>	<b>430</b>	<b>1039</b>	<b>.414</b>	<b>83</b>	<b>209</b>	<b>.397</b>	<b>243</b>	<b>302</b>	<b>.805</b>	<b>114</b>	<b>261</b>	<b>375</b>	<b>273</b>	<b>313</b>	<b>120</b>	<b>281</b>	<b>11</b>	<b>1186</b>

## 11-Kedra Holland-Corn (Georgia) Pos: G Ht: 5'8" Wt: 132 DOB: 11/5/74

	G	GS	MIN	FGM	FGA	PCT	3P	3PA	PCT	FTM	FTA	PCT	OR	DR	REB	AS	PF	ST	TO	BLK	PTS
2003	34	2	694	107	232	.461	50	124	.403	48	63	.762	12	45	57	63	26	36	59	3	312
2006	34	0	397	51	142	.359	28	84	.333	10	16	.625	12	28	40	43	29	23	40	2	140
<b>Shock Totals</b>	<b>68</b>	<b>2</b>	<b>1091</b>	<b>158</b>	<b>374</b>	<b>.422</b>	<b>78</b>	<b>208</b>	<b>.375</b>	<b>58</b>	<b>79</b>	<b>.734</b>	<b>24</b>	<b>73</b>	<b>97</b>	<b>106</b>	<b>55</b>	<b>59</b>	<b>99</b>	<b>5</b>	<b>452</b>
<b>WNBA Totals</b>	<b>223</b>	<b>151</b>	<b>5538</b>	<b>664</b>	<b>1657</b>	<b>.401</b>	<b>307</b>	<b>901</b>	<b>.341</b>	<b>303</b>	<b>426</b>	<b>.711</b>	<b>156</b>	<b>310</b>	<b>466</b>	<b>423</b>	<b>405</b>	<b>302</b>	<b>439</b>	<b>33</b>	<b>1938</b>

## 40-Joy Holmes-Harris (Purdue) Pos: F Ht: 5'10" Wt: 165 DOB: 4/31/69

	G	GS	MIN	FGM	FGA	PCT	3P	3PA	PCT	FTM	FTA	PCT	OR	DR	REB	AS	PF	ST	TO	BLK	PTS
2000	29	0	271	33	70	.471	4	11	.364	21	30	.700	17	28	45	14	36	11	16	4	91
<b>WNBA Totals</b>	<b>29</b>	<b>0</b>	<b>271</b>	<b>33</b>	<b>70</b>	<b>.471</b>	<b>4</b>	<b>11</b>	<b>.364</b>	<b>21</b>	<b>30</b>	<b>.700</b>	<b>17</b>	<b>28</b>	<b>45</b>	<b>14</b>	<b>36</b>	<b>11</b>	<b>16</b>	<b>4</b>	<b>91</b>

## 22-Alexis Hornbuckle (Tennessee) Pos: G Ht: 5'11" Wt: 155 DOB: 10/16/85

	G	GS	MIN	FGM	FGA	PCT	3P	3PA	PCT	FTM	FTA	PCT	OR	DR	REB	AS	PF	ST	TO	BLK	PTS
2008	34	0	747	63	178	.354	16	45	.356	42	66	.636	53	85	138	71	97	79	49	10	184
2009	32	21	850	81	213	.380	25	64	.391	26	48	.542	46	112	158	86	93	42	69	9	213
<b>WNBA Totals</b>	<b>66</b>	<b>21</b>	<b>1,597</b>	<b>144</b>	<b>391</b>	<b>.368</b>	<b>41</b>	<b>109</b>	<b>.376</b>	<b>68</b>	<b>114</b>	<b>.596</b>	<b>99</b>	<b>197</b>	<b>296</b>	<b>157</b>	<b>190</b>	<b>121</b>	<b>118</b>	<b>19</b>	<b>397</b>

## 34-Tasha Humphrey (Georgia) Pos: C Ht: 6'3" Wt: 215 DOB: 12/29/85

	G	GS	MIN	FGM	FGA	PCT	3P	3PA	PCT	FTM	FTA	PCT	OR	DR	REB	AS	PF	ST	TO	BLK	PTS
2008	22	16	297	62	124	.500	15	39	.385	21	22	.955	25	38	63	22	59	13	24	6	160
<b>Shock Totals</b>	<b>22</b>	<b>16</b>	<b>297</b>	<b>62</b>	<b>124</b>	<b>.500</b>	<b>15</b>	<b>39</b>	<b>.385</b>	<b>21</b>	<b>22</b>	<b>.955</b>	<b>25</b>	<b>38</b>	<b>63</b>	<b>22</b>	<b>59</b>	<b>13</b>	<b>24</b>	<b>6</b>	<b>160</b>
<b>WNBA Totals</b>	<b>30</b>	<b>23</b>	<b>509</b>	<b>96</b>	<b>206</b>	<b>.466</b>	<b>26</b>	<b>68</b>	<b>.382</b>	<b>31</b>	<b>39</b>	<b>.795</b>	<b>35</b>	<b>77</b>	<b>112</b>	<b>31</b>	<b>91</b>	<b>17</b>	<b>45</b>	<b>8</b>	<b>249</b>

## 33-Niele Ivey (Notre Dame) Pos: G Ht: 5'7" Wt: 149 DOB: 9/24/77

	G	GS	MIN	FGM	FGA	PCT	3P	3PA	PCT	FTM	FTA	PCT	OR	DR	REB	AS	PF	ST	TO	BLK	PTS
2005	12	0	102	5	23	.217	3	12	.250	1	1	1.00	5	7	12	10	14	6	5	0	14
<b>Shock Totals</b>	<b>12</b>	<b>0</b>	<b>102</b>	<b>5</b>	<b>23</b>	<b>.217</b>	<b>3</b>	<b>12</b>	<b>.250</b>	<b>1</b>	<b>1</b>	<b>1.00</b>	<b>5</b>	<b>7</b>	<b>12</b>	<b>10</b>	<b>14</b>	<b>6</b>	<b>5</b>	<b>0</b>	<b>14</b>
<b>WNBA Totals</b>	<b>131</b>	<b>71</b>	<b>2231</b>	<b>132</b>	<b>373</b>	<b>.406</b>	<b>90</b>	<b>250</b>	<b>.371</b>	<b>54</b>	<b>66</b>	<b>.820</b>	<b>37</b>	<b>110</b>	<b>147</b>	<b>228</b>	<b>173</b>	<b>94</b>	<b>102</b>	<b>18</b>	<b>408</b>

## 35-Tamicha Jackson (Louisiana Tech) Pos: G Ht: 5'6" Wt: 116 DOB: 4/22/78

	G	GS	MIN	FGM	FGA	PCT	3P	3PA	PCT	FTM	FTA	PCT	OR	DR	REB	AS	PF	ST	TO	BLK	PTS
2000	17	0	267	41	106	.387	8	32	.250	26	35	.743	8	17	25	36	30	22	21	0	116
<b>Shock Totals</b>	<b>17</b>	<b>0</b>	<b>267</b>	<b>41</b>	<b>106</b>	<b>.387</b>	<b>8</b>	<b>32</b>	<b>.250</b>	<b>26</b>	<b>35</b>	<b>.743</b>	<b>8</b>	<b>17</b>	<b>25</b>	<b>36</b>	<b>32</b>	<b>22</b>	<b>21</b>	<b>0</b>	<b>116</b>
<b>WNBA Totals</b>	<b>151</b>	<b>59</b>	<b>2939</b>	<b>413</b>	<b>116</b>	<b>.370</b>	<b>84</b>	<b>283</b>	<b>.297</b>	<b>120</b>	<b>169</b>	<b>.710</b>	<b>71</b>	<b>186</b>	<b>257</b>	<b>389</b>	<b>219</b>	<b>188</b>	<b>242</b>	<b>7</b>	<b>1030</b>

## 7-Shannon Johnson (South Carolina) Pos: G Ht: 5'7" Wt: 144 DOB: 8/18/74

	G	GS	MIN	FGM	FGA	PCT	3P	3PA	PCT	FTM	FTA	PCT	OR	DR	REB	AS	PF	ST	TO	BLK	PTS
2007	33	8	559	57	166	.343	29	70	.414	50	61	.820	18	43	61	56	68	20	40	2	193
<b>Shock Totals</b>	<b>33</b>	<b>8</b>	<b>559</b>	<b>57</b>	<b>166</b>	<b>.343</b>	<b>29</b>	<b>70</b>	<b>.414</b>	<b>50</b>	<b>61</b>	<b>.820</b>	<b>18</b>	<b>43</b>	<b>61</b>	<b>56</b>	<b>68</b>	<b>20</b>	<b>40</b>	<b>2</b>	<b>193</b>
<b>Career Totals</b>	<b>318</b>	<b>286</b>	<b>9781</b>	<b>1076</b>	<b>2708</b>	<b>.397</b>	<b>295</b>	<b>878</b>	<b>.336</b>	<b>970</b>	<b>1277</b>	<b>.760</b>	<b>311</b>	<b>770</b>	<b>1081</b>	<b>1372</b>	<b>760</b>	<b>467</b>	<b>887</b>	<b>60</b>	<b>3417</b>

## 2-Chandi Jones (Houston) Pos: G Ht: 5'11" Wt: 154 DOB: 3/25/82

	G	GS	MIN	FGM	FGA	PCT	3P	3PA	PCT	FTM	FTA	PCT	OR	DR	REB	AS	PF	ST	TO	BLK	PTS
2004	31	8	397	37	103	.359	8	32	.250	25	31	.806	8	26	34	45	41	18	40	5	107
2005	21	0	329	46	113	.407	18	37	.486	15	19	.789	8	23	31	23	42	13	23	2	125
<b>Shock Totals</b>	<b>52</b>	<b>8</b>	<b>726</b>	<b>83</b>	<b>216</b>	<b>.384</b>	<b>26</b>	<b>69</b>	<b>.377</b>	<b>40</b>	<b>50</b>	<b>.800</b>	<b>16</b>	<b>49</b>	<b>65</b>	<b>68</b>	<b>83</b>	<b>31</b>	<b>63</b>	<b>7</b>	<b>232</b>
<b>WNBA Totals</b>	<b>68</b>	<b>17</b>	<b>1045</b>	<b>117</b>	<b>308</b>	<b>.380</b>	<b>4</b>	<b>105</b>	<b>.381</b>	<b>56</b>	<b>73</b>	<b>.767</b>	<b>28</b>	<b>75</b>	<b>103</b>	<b>101</b>	<b>112</b>	<b>45</b>	<b>82</b>	<b>10</b>	<b>330</b>





# ALL-TIME ROSTER

## 25-Merlakia Jones (Florida) Pos: G Ht: 5'9" Wt: 147 DOB: 6/21/73

	G	GS	MIN	FGM	FGA	PCT	3P	3PA	PCT	FTM	FTA	PCT	OR	DR	REB	AS	PF	ST	TO	BLK	PTS
2004	33	2	517	76	205	.371	4	15	.267	24	32	.750	23	46	69	21	41	19	26	2	180
<b>Shock Totals</b>	<b>33</b>	<b>2</b>	<b>517</b>	<b>76</b>	<b>205</b>	<b>.371</b>	<b>4</b>	<b>15</b>	<b>.267</b>	<b>24</b>	<b>32</b>	<b>.750</b>	<b>23</b>	<b>46</b>	<b>69</b>	<b>21</b>	<b>41</b>	<b>19</b>	<b>26</b>	<b>2</b>	<b>180</b>
<b>WNBA Totals</b>	<b>251</b>	<b>141</b>	<b>6354</b>	<b>959</b>	<b>2283</b>	<b>.420</b>	<b>63</b>	<b>211</b>	<b>.299</b>	<b>372</b>	<b>494</b>	<b>.753</b>	<b>275</b>	<b>669</b>	<b>944</b>	<b>360</b>	<b>510</b>	<b>239</b>	<b>402</b>	<b>26</b>	<b>2353</b>

## 20-Aneta Kausaite (Emporia State) Pos: G Ht: 6'0" Wt: 155 DOB: 11/30/70

	G	GS	MIN	FGM	FGA	PCT	3P	3PA	PCT	FTM	FTA	PCT	OR	DR	REB	AS	PF	ST	TO	BLK	PTS
1998	10	0	58	5	20	.250	0	2	.000	4	7	.571	8	3	11	1	4	3	3	0	14
<b>WNBA Totals</b>	<b>10</b>	<b>0</b>	<b>58</b>	<b>5</b>	<b>20</b>	<b>.250</b>	<b>0</b>	<b>2</b>	<b>.000</b>	<b>4</b>	<b>7</b>	<b>.571</b>	<b>8</b>	<b>3</b>	<b>11</b>	<b>1</b>	<b>4</b>	<b>3</b>	<b>3</b>	<b>0</b>	<b>14</b>

## 6-Jae Kingi (Cross) (C Canberra University) Pos: G Ht: 5'8" Wt: 150 DOB: 1/20/76

	G	GS	MIN	FGM	FGA	PCT	3P	3PA	PCT	FTM	FTA	PCT	OR	DR	REB	AS	PF	ST	TO	BLK	PTS
2001	29	17	625	55	142	.387	38	88	.375	26	36	.722	20	43	63	74	42	31	53	8	169
2004	5	0	15	0	0	---	0	0	---	3	4	0	0	1	1	1	1	0	2	0	3
<b>Shock Totals</b>	<b>34</b>	<b>17</b>	<b>640</b>	<b>55</b>	<b>142</b>	<b>.387</b>	<b>38</b>	<b>88</b>	<b>.375</b>	<b>29</b>	<b>40</b>	<b>.725</b>	<b>20</b>	<b>44</b>	<b>64</b>	<b>75</b>	<b>43</b>	<b>31</b>	<b>55</b>	<b>8</b>	<b>172</b>
<b>WNBA Totals</b>	<b>47</b>	<b>17</b>	<b>768</b>	<b>61</b>	<b>160</b>	<b>.381</b>	<b>36</b>	<b>95</b>	<b>.379</b>	<b>34</b>	<b>47</b>	<b>.723</b>	<b>25</b>	<b>52</b>	<b>77</b>	<b>87</b>	<b>53</b>	<b>36</b>	<b>62</b>	<b>10</b>	<b>192</b>

## 31-Sheila Lambert (Baylor) Pos: G Ht: 5'7" Wt: 125 DOB: 6/21/80

	G	GS	MIN	FGM	FGA	PCT	3P	3PA	PCT	FTM	FTA	PCT	OR	DR	REB	AS	PF	ST	TO	BLK	PTS
2003	27	1	187	24	66	.364	7	16	.438	32	41	.780	10	18	28	14	15	5	29	0	87
2005	12	5	152	14	45	.311	1	7	.143	4	5	.800	2	15	17	21	11	8	24	1	33
<b>Shock Totals</b>	<b>39</b>	<b>6</b>	<b>339</b>	<b>38</b>	<b>111</b>	<b>.342</b>	<b>8</b>	<b>23</b>	<b>.348</b>	<b>36</b>	<b>46</b>	<b>.783</b>	<b>12</b>	<b>33</b>	<b>45</b>	<b>35</b>	<b>26</b>	<b>13</b>	<b>53</b>	<b>1</b>	<b>120</b>
<b>WNBA Totals</b>	<b>76</b>	<b>31</b>	<b>1143</b>	<b>114</b>	<b>291</b>	<b>.392</b>	<b>15</b>	<b>50</b>	<b>.300</b>	<b>34</b>	<b>47</b>	<b>.784</b>	<b>33</b>	<b>83</b>	<b>116</b>	<b>126</b>	<b>73</b>	<b>40</b>	<b>137</b>	<b>5</b>	<b>319</b>

## 11-Ivory Latta (North Carolina) Pos: G Ht: 5'6" Wt: 143 DOB: 9/24/84

	G	GS	MIN	FGM	FGA	PCT	3P	3PA	PCT	FTM	FTA	PCT	OR	DR	REB	AS	PF	ST	TO	BLK	PTS
2007	31	1	221	34	87	.391	22	49	.449	3	7	.429	4	15	19	20	24	8	16	2	93
<b>Shock Totals</b>	<b>31</b>	<b>1</b>	<b>221</b>	<b>34</b>	<b>87</b>	<b>.391</b>	<b>22</b>	<b>49</b>	<b>.449</b>	<b>3</b>	<b>7</b>	<b>.429</b>	<b>4</b>	<b>15</b>	<b>19</b>	<b>20</b>	<b>24</b>	<b>8</b>	<b>16</b>	<b>2</b>	<b>93</b>
<b>WNBA Totals</b>	<b>65</b>	<b>32</b>	<b>1181</b>	<b>158</b>	<b>430</b>	<b>.367</b>	<b>77</b>	<b>209</b>	<b>.368</b>	<b>88</b>	<b>113</b>	<b>.779</b>	<b>17</b>	<b>74</b>	<b>91</b>	<b>143</b>	<b>107</b>	<b>53</b>	<b>77</b>	<b>3</b>	<b>481</b>

## 10-Nancy Lieberman (Old Dominion) Pos: G Ht: 5'10" Wt: 150 DOB: 7/1/58

	G	GS	MIN	FGM	FGA	PCT	3P	3PA	PCT	FTM	FTA	PCT	OR	DR	REB	AS	PF	ST	TO	BLK	PTS
2008	1	0	9	0	1	.000	0	0	---	0	0	---	0	0	0	2	0	0	2	0	0
<b>Shock Totals</b>	<b>1</b>	<b>0</b>	<b>9</b>	<b>0</b>	<b>1</b>	<b>.000</b>	<b>0</b>	<b>0</b>	<b>---</b>	<b>0</b>	<b>0</b>	<b>---</b>	<b>0</b>	<b>0</b>	<b>0</b>	<b>2</b>	<b>0</b>	<b>0</b>	<b>2</b>	<b>0</b>	<b>0</b>
<b>WNBA Totals</b>	<b>26</b>	<b>0</b>	<b>288</b>	<b>25</b>	<b>78</b>	<b>.321</b>	<b>6</b>	<b>26</b>	<b>.231</b>	<b>8</b>	<b>10</b>	<b>.800</b>	<b>6</b>	<b>26</b>	<b>32</b>	<b>42</b>	<b>34</b>	<b>15</b>	<b>41</b>	<b>2</b>	<b>64</b>

## 32-Stacey Lovelace (Purdue) Pos: C Ht: 6'4" Wt: 170 DOB: 12/5/74

	G	GS	MIN	FGM	FGA	PCT	3P	3PA	PCT	FTM	FTA	PCT	OR	DR	REB	AS	PF	ST	TO	BLK	PTS
2008	7	2	44	2	7	.286	2	5	.400	4	6	.667	1	6	7	1	6	1	4	0	10
<b>Shock Totals</b>	<b>7</b>	<b>2</b>	<b>44</b>	<b>2</b>	<b>7</b>	<b>.286</b>	<b>2</b>	<b>5</b>	<b>.400</b>	<b>4</b>	<b>6</b>	<b>.667</b>	<b>1</b>	<b>6</b>	<b>7</b>	<b>1</b>	<b>6</b>	<b>1</b>	<b>4</b>	<b>0</b>	<b>10</b>
<b>WNBA Totals</b>	<b>178</b>	<b>20</b>	<b>2551</b>	<b>324</b>	<b>815</b>	<b>.398</b>	<b>74</b>	<b>214</b>	<b>.346</b>	<b>161</b>	<b>209</b>	<b>.770</b>	<b>168</b>	<b>304</b>	<b>472</b>	<b>116</b>	<b>291</b>	<b>104</b>	<b>217</b>	<b>57</b>	<b>883</b>

## 9-Claudia Maria das Neves (Brazil) Pos: G Ht: 5'8" Wt: 136 DOB: 2/17/75

	G	GS	MIN	FGM	FGA	PCT	3P	3PA	PCT	FTM	FTA	PCT	OR	DR	REB	AS	PF	ST	TO	BLK	PTS
1999	30	0	306	25	95	.263	14	60	.233	12	19	.632	8	15	23	29	32	16	23	0	76
2000	30	20	636	63	166	.380	28	92	.304	25	30	.833	8	27	35	59	30	31	55	1	179
2001	22	15	407	34	93	.366	19	52	.365	8	8	1.000	3	26	29	34	21	21	28	0	95
<b>Shock Totals</b>	<b>82</b>	<b>35</b>	<b>1349</b>	<b>122</b>	<b>355</b>	<b>.344</b>	<b>61</b>	<b>204</b>	<b>.299</b>	<b>45</b>	<b>57</b>	<b>.789</b>	<b>19</b>	<b>68</b>	<b>87</b>	<b>122</b>	<b>83</b>	<b>68</b>	<b>106</b>	<b>1</b>	<b>350</b>
<b>WNBA Totals</b>	<b>102</b>	<b>35</b>	<b>1543</b>	<b>133</b>	<b>386</b>	<b>.345</b>	<b>65</b>	<b>225</b>	<b>.289</b>	<b>56</b>	<b>73</b>	<b>.767</b>	<b>19</b>	<b>75</b>	<b>94</b>	<b>147</b>	<b>101</b>	<b>76</b>	<b>119</b>	<b>1</b>	<b>387</b>

## 44-Taj McWilliams-Franklin (St. Edwards) Pos: C Ht: 6'2" Wt: 184 DOB: 10/20/70

	G	GS	MIN	FGM	FGA	PCT	3P	3PA	PCT	FTM	FTA	PCT	OR	DR	REB	AS	PF	ST	TO	BLK	PTS
2008	7	7	185	27	64	.422	1	1	1.000	20	22	.909	17	30	47	13	18	3	9	5	75
2009	34	34	1032	139	283	.491	3	15	.200	51	68	.750	65	160	225	98	86	33	66	16	332
<b>Shock Totals</b>	<b>41</b>	<b>41</b>	<b>1217</b>	<b>166</b>	<b>347</b>	<b>-</b>	<b>4</b>	<b>16</b>	<b>-</b>	<b>71</b>	<b>90</b>	<b>-</b>	<b>82</b>	<b>190</b>	<b>272</b>	<b>111</b>	<b>114</b>	<b>36</b>	<b>75</b>	<b>21</b>	<b>407</b>
<b>WNBA Totals</b>	<b>339</b>	<b>336</b>	<b>10707</b>	<b>1607</b>	<b>3290</b>	<b>.488</b>	<b>59</b>	<b>210</b>	<b>.281</b>	<b>821</b>	<b>1128</b>	<b>.728</b>	<b>859</b>	<b>1588</b>	<b>2447</b>	<b>645</b>	<b>891</b>	<b>464</b>	<b>729</b>	<b>343</b>	<b>4094</b>

# ALL-TIME ROSTER

## 8-Tausha Mills (Alabama) Pos: C Ht: 6'3" Wt: 232 DOB: 2/29/76

	G	GS	MIN	FGM	FGA	PCT	3P	3PA	PCT	FTM	FTA	PCT	OR	DR	REB	AS	PF	ST	TO	BLK	PTS
2007	5	1	51	6	21	.286	0	0	---	3	4	.750	10	8	18	2	11	0	6	0	15
<b>Shock Totals</b>	<b>5</b>	<b>1</b>	<b>51</b>	<b>6</b>	<b>21</b>	<b>.286</b>	<b>0</b>	<b>0</b>	<b>---</b>	<b>3</b>	<b>4</b>	<b>.750</b>	<b>10</b>	<b>8</b>	<b>18</b>	<b>2</b>	<b>11</b>	<b>0</b>	<b>6</b>	<b>0</b>	<b>15</b>
<b>Career Totals</b>	<b>99</b>	<b>1</b>	<b>867</b>	<b>95</b>	<b>248</b>	<b>.383</b>	<b>0</b>	<b>1</b>	<b>.000</b>	<b>77</b>	<b>119</b>	<b>.647</b>	<b>116</b>	<b>145</b>	<b>261</b>	<b>24</b>	<b>215</b>	<b>29</b>	<b>93</b>	<b>14</b>	<b>267</b>

## 30-Tamara Moore (Wisconsin) Pos: G Ht: 5'11" Wt: 167 DOB: 4/11/80

	G	GS	MIN	FGM	FGA	PCT	3P	3PA	PCT	FTM	FTA	PCT	OR	DR	REB	AS	PF	ST	TO	BLK	PTS
2003	15	0	66	8	16	.500	0	4	.000	5	6	.833	3	6	9	4	5	4	6	2	21
<b>Shock Totals</b>	<b>15</b>	<b>0</b>	<b>66</b>	<b>8</b>	<b>16</b>	<b>.500</b>	<b>0</b>	<b>4</b>	<b>.000</b>	<b>45</b>	<b>57</b>	<b>.833</b>	<b>3</b>	<b>6</b>	<b>9</b>	<b>4</b>	<b>5</b>	<b>4</b>	<b>6</b>	<b>2</b>	<b>21</b>
<b>WNBA Totals</b>	<b>130</b>	<b>56</b>	<b>1981</b>	<b>189</b>	<b>451</b>	<b>.419</b>	<b>49</b>	<b>148</b>	<b>.331</b>	<b>150</b>	<b>179</b>	<b>.838</b>	<b>52</b>	<b>165</b>	<b>217</b>	<b>224</b>	<b>206</b>	<b>98</b>	<b>177</b>	<b>32</b>	<b>577</b>

## 12-Razija Mujanovic (Yugoslavia) Pos: C Ht: 6'8" Wt: 198 DOB: 4/15/67

	G	GS	MIN	FGM	FGA	PCT	3P	3PA	PCT	FTM	FTA	PCT	OR	DR	REB	AS	PF	ST	TO	BLK	PTS
1998	30	30	695	106	204	.520	0	0	----	60	90	.667	54	100	154	29	86	9	64	26	272
<b>WNBA Totals</b>	<b>30</b>	<b>30</b>	<b>695</b>	<b>106</b>	<b>204</b>	<b>.520</b>	<b>0</b>	<b>0</b>	<b>----</b>	<b>60</b>	<b>90</b>	<b>.667</b>	<b>54</b>	<b>100</b>	<b>154</b>	<b>29</b>	<b>86</b>	<b>9</b>	<b>64</b>	<b>26</b>	<b>272</b>

## 9-Eshaya Murphy (USC) Pos: G Ht: 5'11" Wt: 164 DOB: 4/15/85

	G	GS	MIN	FGM	FGA	PCT	3P	3PA	PCT	FTM	FTA	PCT	OR	DR	REB	AS	PF	ST	TO	BLK	PTS
2008	13	3	122	12	40	.300	5	19	.263	4	6	.667	8	13	21	7	16	6	9	2	33
<b>Shock Totals</b>	<b>13</b>	<b>3</b>	<b>122</b>	<b>12</b>	<b>40</b>	<b>.300</b>	<b>5</b>	<b>19</b>	<b>.263</b>	<b>4</b>	<b>6</b>	<b>.667</b>	<b>8</b>	<b>13</b>	<b>21</b>	<b>7</b>	<b>16</b>	<b>6</b>	<b>9</b>	<b>2</b>	<b>33</b>
<b>WNBA Totals</b>	<b>49</b>	<b>3</b>	<b>574</b>	<b>68</b>	<b>193</b>	<b>.352</b>	<b>23</b>	<b>86</b>	<b>.267</b>	<b>43</b>	<b>52</b>	<b>.827</b>	<b>63</b>	<b>67</b>	<b>130</b>	<b>25</b>	<b>67</b>	<b>25</b>	<b>31</b>	<b>10</b>	<b>202</b>

## 44-Astou Ndiaye-Diatla (Southern Nazarene) Pos: F Ht: 6'3" Wt: 182 DOB: 11/5/75

	G	GS	MIN	FGM	FGA	PCT	3P	3PA	PCT	FTM	FTA	PCT	OR	DR	REB	AS	PF	ST	TO	BLK	PTS
1999	31	1	438	70	160	.438	0	1	.000	24	39	.615	25	74	99	17	51	11	32	18	164
2000	32	32	868	158	333	.474	1	6	.167	29	51	.569	65	122	187	40	87	23	64	22	346
2001	32	31	913	156	341	.457	5	15	.333	59	76	.776	60	111	171	49	82	22	73	28	376
2002	32	32	776	126	270	.467	0	2	.000	23	39	.590	44	118	162	39	65	17	58	12	275
2003	11	2	70	10	21	.476	0	0	----	0	2	.000	5	9	14	1	3	3	9	1	20
<b>Shock Totals</b>	<b>138</b>	<b>98</b>	<b>3065</b>	<b>520</b>	<b>1125</b>	<b>.462</b>	<b>6</b>	<b>24</b>	<b>.250</b>	<b>135</b>	<b>207</b>	<b>.652</b>	<b>199</b>	<b>434</b>	<b>633</b>	<b>146</b>	<b>288</b>	<b>76</b>	<b>236</b>	<b>81</b>	<b>1181</b>
<b>WNBA Totals</b>	<b>163</b>	<b>101</b>	<b>3323</b>	<b>546</b>	<b>1193</b>	<b>.458</b>	<b>6</b>	<b>25</b>	<b>.240</b>	<b>140</b>	<b>217</b>	<b>.645</b>	<b>215</b>	<b>466</b>	<b>681</b>	<b>158</b>	<b>315</b>	<b>79</b>	<b>259</b>	<b>86</b>	<b>1238</b>

## 14-Deanna Nolan (Georgia) Pos: G/F Ht: 5'10" Wt: 160 DOB: 8/25/79

	G	GS	MIN	FGM	FGA	PCT	3P	3PA	PCT	FTM	FTA	PCT	OR	DR	REB	AS	PF	ST	TO	BLK	PTS
2001	27	0	545	64	194	.330	21	73	.288	43	53	.811	16	37	53	30	43	17	35	6	192
2002	32	32	804	103	248	.415	42	114	.368	29	36	.806	17	70	87	62	74	27	61	12	277
2003	32	32	954	136	312	.436	48	114	.421	76	96	.792	12	95	107	83	65	41	69	14	396
2004	34	34	1138	166	435	.382	33	114	.289	99	124	.798	29	105	134	112	75	66	90	12	464
2005	33	33	1213	184	462	.398	28	90	.311	128	160	.800	31	125	156	121	64	55	100	14	524
2006	34	34	1088	172	425	.405	39	113	.345	85	100	.850	32	123	153	124	79	47	86	11	468
2007	34	34	1175	221	480	.460	46	117	.393	65	79	.823	35	113	148	132	69	49	82	12	553
2008	34	34	1144	216	465	.465	43	115	.374	63	73	.863	26	107	133	150	68	42	73	10	538
2009	33	33	1113	214	525	.408	40	123	.325	91	116	.784	36	105	141	116	91	44	73	10	559
<b>WNBA Totals</b>	<b>293</b>	<b>266</b>	<b>9174</b>	<b>1476</b>	<b>3546</b>	<b>.416</b>	<b>340</b>	<b>973</b>	<b>.349</b>	<b>679</b>	<b>837</b>	<b>.811</b>	<b>234</b>	<b>878</b>	<b>1112</b>	<b>930</b>	<b>628</b>	<b>388</b>	<b>669</b>	<b>101</b>	<b>3971</b>

## 25-Irina Osipova (Russia) Pos: C Ht: 6'5" Wt: 190 DOB: 6/25/81

	G	GS	MIN	FGM	FGA	PCT	3P	3PA	PCT	FTM	FTA	PCT	OR	DR	REB	AS	PF	ST	TO	BLK	PTS
2006	2	0	12	0	0	----	0	0	----	2	2	1.000	1	0	1	0	1	0	1	0	2
<b>WNBA Totals</b>	<b>2</b>	<b>0</b>	<b>12</b>	<b>0</b>	<b>0</b>	<b>----</b>	<b>0</b>	<b>0</b>	<b>----</b>	<b>2</b>	<b>2</b>	<b>1.000</b>	<b>1</b>	<b>0</b>	<b>1</b>	<b>0</b>	<b>1</b>	<b>0</b>	<b>1</b>	<b>0</b>	<b>2</b>

## 7-Sabrina Palie (France) Pos: G Ht: 5'7" Wt: 159 DOB: 7/23/81

	G	GS	MIN	FGM	FGA	PCT	3P	3PA	PCT	FTM	FTA	PCT	OR	DR	REB	AS	PF	ST	TO	BLK	PTS
2006	11	0	51	5	25	.200	2	5	.400	0	0	----	4	0	4	6	9	1	10	1	12
<b>WNBA Totals</b>	<b>11</b>	<b>0</b>	<b>51</b>	<b>5</b>	<b>25</b>	<b>.200</b>	<b>2</b>	<b>5</b>	<b>.400</b>	<b>0</b>	<b>0</b>	<b>----</b>	<b>4</b>	<b>0</b>	<b>4</b>	<b>6</b>	<b>9</b>	<b>1</b>	<b>10</b>	<b>1</b>	<b>12</b>





# ALL-TIME ROSTER

## 3-Wendy Palmer (Virginia) Pos: F Ht: 6'2" Wt: 165 DOB: 8/12/74

	G	GS	MIN	FGM	FGA	PCT	3P	3PA	PCT	FTM	FTA	PCT	OR	DR	REB	AS	PF	ST	TO	BLK	PTS
1999	11	10	295	47	100	.470	4	16	.250	42	55	.764	27	78	105	12	44	6	26	4	140
2000	32	30	914	167	373	.448	12	48	.250	95	135	.704	67	152	219	39	112	20	65	10	441
2001	22	22	651	91	215	.423	11	33	.333	40	59	.678	38	116	154	23	64	23	48	4	233
2002	16	16	464	65	153	.439	19	60	.317	35	53	.660	27	69	96	20	44	13	34	2	184
<b>Shock Totals</b>	<b>81</b>	<b>78</b>	<b>2324</b>	<b>370</b>	<b>841</b>	<b>.440</b>	<b>46</b>	<b>157</b>	<b>.293</b>	<b>212</b>	<b>302</b>	<b>.702</b>	<b>159</b>	<b>415</b>	<b>574</b>	<b>94</b>	<b>264</b>	<b>62</b>	<b>173</b>	<b>20</b>	<b>998</b>
<b>WNBA Totals</b>	<b>311</b>	<b>215</b>	<b>7663</b>	<b>1156</b>	<b>2664</b>	<b>.434</b>	<b>147</b>	<b>479</b>	<b>.307</b>	<b>681</b>	<b>963</b>	<b>.707</b>	<b>534</b>	<b>1291</b>	<b>1825</b>	<b>322</b>	<b>833</b>	<b>226</b>	<b>518</b>	<b>70</b>	<b>3140</b>

## 23-Plenette Pierson (Texas Tech) Pos: F Ht: 6'2" Wt: 170 DOB: 8/31/81

	G	GS	MIN	FGM	FGA	PCT	3P	3PA	PCT	FTM	FTA	PCT	OR	DR	REB	AS	PF	ST	TO	BLK	PTS
2005	23	0	444	55	126	.437	1	1	1.000	67	96	.698	27	35	62	21	54	14	42	6	178
2006	34	0	565	81	180	.456	0	3	.000	56	80	.700	44	88	132	24	84	18	37	14	220
2007	34	0	858	149	312	.478	0	5	.000	98	130	.754	70	127	197	59	110	26	79	29	396
2008	28	0	649	122	267	.457	0	2	.000	88	117	.752	64	72	136	63	99	24	48	34	332
2009	1	0	5	0	2	.000	0	0	0	0	0	0	0	0	0	0	1	1	0	1	0
<b>Shock Totals</b>	<b>120</b>	<b>0</b>	<b>2522</b>	<b>408</b>	<b>887</b>	<b>.461</b>	<b>1</b>	<b>11</b>	<b>.091</b>	<b>309</b>	<b>423</b>	<b>.730</b>	<b>205</b>	<b>322</b>	<b>527</b>	<b>167</b>	<b>348</b>	<b>83</b>	<b>206</b>	<b>85</b>	<b>1126</b>
<b>WNBA Totals</b>	<b>196</b>	<b>41</b>	<b>4244</b>	<b>623</b>	<b>1422</b>	<b>.438</b>	<b>1</b>	<b>17</b>	<b>.059</b>	<b>459</b>	<b>662</b>	<b>.693</b>	<b>307</b>	<b>490</b>	<b>797</b>	<b>228</b>	<b>577</b>	<b>138</b>	<b>329</b>	<b>127</b>	<b>1706</b>

## 5-Elaine Powell (Louisiana State) Pos: G Ht: 5'9" Wt: 147 DOB: 8/9/75

	G	GS	MIN	FGM	FGA	PCT	3P	3PA	PCT	FTM	FTA	PCT	OR	DR	REB	AS	PF	ST	TO	BLK	PTS
2002	15	13	397	54	121	.446	6	22	.273	34	40	.850	26	37	63	60	19	23	41	8	148
2003	33	33	938	105	233	.451	7	20	.350	79	106	.745	43	63	106	129	65	45	79	9	296
2004	30	26	760	52	138	.377	0	0	---	29	50	.580	31	53	84	134	67	36	61	8	133
2005	29	21	671	62	142	.437	0	2	.000	39	65	.600	25	55	80	77	62	29	51	4	163
2006	11	0	120	3	16	.188	0	2	.000	8	14	.571	7	6	13	15	9	3	9	0	14
2007	32	12	323	22	54	.407	0	0	---	16	23	.696	11	23	34	44	33	12	29	2	60
2008	16	16	313	24	49	.490	1	2	.500	9	12	.750	18	32	50	35	21	6	18	1	58
<b>Shock Totals</b>	<b>166</b>	<b>105</b>	<b>3209</b>	<b>298</b>	<b>704</b>	<b>.423</b>	<b>13</b>	<b>46</b>	<b>.283</b>	<b>205</b>	<b>298</b>	<b>.688</b>	<b>143</b>	<b>237</b>	<b>380</b>	<b>459</b>	<b>255</b>	<b>148</b>	<b>270</b>	<b>31</b>	<b>872</b>
<b>WNBA Totals</b>	<b>265</b>	<b>158</b>	<b>5738</b>	<b>545</b>	<b>1307</b>	<b>.417</b>	<b>59</b>	<b>182</b>	<b>.324</b>	<b>356</b>	<b>510</b>	<b>.698</b>	<b>233</b>	<b>425</b>	<b>658</b>	<b>733</b>	<b>442</b>	<b>257</b>	<b>472</b>	<b>51</b>	<b>1505</b>

## 00-Ruth Riley (Notre Dame) Pos: C Ht: 6'5" Wt: 195 DOB: 8/28/79

	G	GS	MIN	FGM	FGA	PCT	3P	3PA	PCT	FTM	FTA	PCT	OR	DR	REB	AS	PF	ST	TO	BLK	PTS
2003	34	34	995	115	231	.498	1	2	.500	97	127	.764	59	142	201	64	128	25	82	58	327
2004	34	34	1037	153	343	.446	1	2	.500	71	87	.816	66	131	199	50	121	31	82	53	378
2005	33	33	855	100	267	.375	3	12	.250	48	60	.800	43	113	156	39	131	23	68	46	251
2006	34	34	875	115	252	.456	3	9	.333	16	18	.889	36	129	165	52	110	18	54	49	249
<b>Shock Totals</b>	<b>135</b>	<b>135</b>	<b>3762</b>	<b>483</b>	<b>1093</b>	<b>.442</b>	<b>7</b>	<b>23</b>	<b>.304</b>	<b>232</b>	<b>292</b>	<b>.795</b>	<b>206</b>	<b>515</b>	<b>721</b>	<b>205</b>	<b>490</b>	<b>97</b>	<b>286</b>	<b>206</b>	<b>1205</b>
<b>WNBA Totals</b>	<b>253</b>	<b>195</b>	<b>6434</b>	<b>755</b>	<b>1723</b>	<b>.438</b>	<b>21</b>	<b>78</b>	<b>.269</b>	<b>369</b>	<b>471</b>	<b>.783</b>	<b>327</b>	<b>870</b>	<b>1197</b>	<b>324</b>	<b>899</b>	<b>174</b>	<b>519</b>	<b>393</b>	<b>1900</b>

## 55-Sheri Sam (Vanderbilt) Pos: G/F Ht: 6'0" Wt: 160 DOB: 5/5/74

	G	GS	MIN	FGM	FGA	PCT	3P	3PA	PCT	FTM	FTA	PCT	OR	DR	REB	AS	PF	ST	TO	BLK	PTS
2008	32	15	478	34	110	.309	6	21	.286	18	26	.692	29	62	91	38	36	19	31	3	92
<b>Shock Totals</b>	<b>32</b>	<b>15</b>	<b>478</b>	<b>34</b>	<b>110</b>	<b>.309</b>	<b>6</b>	<b>21</b>	<b>.286</b>	<b>18</b>	<b>26</b>	<b>.692</b>	<b>29</b>	<b>62</b>	<b>91</b>	<b>38</b>	<b>36</b>	<b>19</b>	<b>31</b>	<b>3</b>	<b>92</b>
<b>WNBA Totals</b>	<b>328</b>	<b>269</b>	<b>9269</b>	<b>1287</b>	<b>3242</b>	<b>.397</b>	<b>218</b>	<b>722</b>	<b>.302</b>	<b>561</b>	<b>804</b>	<b>.698</b>	<b>434</b>	<b>922</b>	<b>1356</b>	<b>745</b>	<b>766</b>	<b>438</b>	<b>650</b>	<b>54</b>	<b>3353</b>

## 3-Isabel Sanchez (Universidad de Cadiz) Pos: G Ht: 5'10" Wt: 152 DOB: 11/28/76

	G	GS	MIN	FGM	FGA	PCT	3P	3PA	PCT	FTM	FTA	PCT	OR	DR	REB	AS	PF	ST	TO	BLK	PTS
2005	10	0	62	6	14	.429	2	5	.400	8	11	.727	3	2	5	3	6	2	11	0	22
<b>WNBA Totals</b>	<b>10</b>	<b>0</b>	<b>62</b>	<b>6</b>	<b>14</b>	<b>.429</b>	<b>2</b>	<b>5</b>	<b>.400</b>	<b>8</b>	<b>11</b>	<b>.727</b>	<b>3</b>	<b>2</b>	<b>5</b>	<b>3</b>	<b>6</b>	<b>2</b>	<b>11</b>	<b>0</b>	<b>22</b>

## 16-Kelly Santos (Brazil) Pos: F/C Ht: 6'3" Wt: 188 DOB: 11/10/79

	G	GS	MIN	FGM	FGA	PCT	3P	3PA	PCT	FTM	FTA	PCT	OR	DR	REB	AS	PF	ST	TO	BLK	PTS
2001	14	0	153	20	42	.476	0	1	.000	12	18	.667	11	16	27	5	23	3	12	3	52
2002	12	0	169	16	42	.381	0	0	---	12	20	.600	12	20	32	7	20	3	14	9	44
<b>WNBA Totals</b>	<b>48</b>	<b>1</b>	<b>456</b>	<b>52</b>	<b>125</b>	<b>.416</b>	<b>0</b>	<b>1</b>	<b>.000</b>	<b>39</b>	<b>61</b>	<b>.639</b>	<b>33</b>	<b>54</b>	<b>87</b>	<b>17</b>	<b>69</b>	<b>10</b>	<b>36</b>	<b>14</b>	<b>143</b>

# ALL-TIME ROSTER

## 0-Olympia Scott-Richardson (Stanford) Pos: C Ht: 6'2" Wt: 175 DOB: 8/5/76

	G	GS	MIN	FGM	FGA	PCT	3P	3PA	PCT	FTM	FTA	PCT	OR	DR	REB	AS	PF	ST	TO	BLK	PTS
1999	8	0	52	6	18	.333	0	0	----	4	6	.667	3	9	12	3	14	0	5	3	16
2000	28	0	369	37	89	.416	0	2	.000	26	40	.650	28	52	80	28	83	12	45	10	100
<b>Shock Totals</b>	<b>36</b>	<b>0</b>	<b>421</b>	<b>43</b>	<b>107</b>	<b>.402</b>	<b>0</b>	<b>2</b>	<b>.000</b>	<b>30</b>	<b>46</b>	<b>.652</b>	<b>31</b>	<b>61</b>	<b>92</b>	<b>31</b>	<b>97</b>	<b>12</b>	<b>50</b>	<b>13</b>	<b>116</b>
<b>WNBA Totals</b>	<b>219</b>	<b>62</b>	<b>3496</b>	<b>389</b>	<b>889</b>	<b>.438</b>	<b>1</b>	<b>15</b>	<b>.067</b>	<b>257</b>	<b>378</b>	<b>.680</b>	<b>262</b>	<b>449</b>	<b>711</b>	<b>174</b>	<b>580</b>	<b>121</b>	<b>325</b>	<b>72</b>	<b>1036</b>

## 13-Amy Sanders (Hawaii) Pos: G Ht: 5'11" Wt: 156 DOB: 6/5/83

	G	GS	MIN	FGM	FGA	PCT	3P	3PA	PCT	FTM	FTA	PCT	OR	DR	REB	AS	PF	ST	TO	BLK	PTS
2007	6	0	9	0	2	.000	0	0	---	2	4	.500	0	2	2	3	0	0	2	0	2
<b>WNBA Totals</b>	<b>6</b>	<b>0</b>	<b>9</b>	<b>0</b>	<b>2</b>	<b>.000</b>	<b>0</b>	<b>0</b>	<b>---</b>	<b>2</b>	<b>4</b>	<b>.500</b>	<b>0</b>	<b>2</b>	<b>2</b>	<b>3</b>	<b>0</b>	<b>0</b>	<b>2</b>	<b>0</b>	<b>2</b>

## 24-Olayinka Sanni (West Virginia) Pos: C Ht: 6'2" Wt: 205 DOB: 8/21/85

	G	GS	MIN	FGM	FGA	PCT	3P	3PA	PCT	FTM	FTA	PCT	OR	DR	REB	AS	PF	ST	TO	BLK	PTS
2008	31	9	325	41	82	.500	0	1	.000	24	37	.649	26	38	64	6	59	11	40	7	106
2009	31	1	298	47	98	.480	0	0	0	25	36	.694	27	30	57	16	56	11	30	5	119
<b>WNBA Totals</b>	<b>62</b>	<b>10</b>	<b>623</b>	<b>88</b>	<b>180</b>	<b>.489</b>	<b>0</b>	<b>1</b>	<b>.000</b>	<b>49</b>	<b>73</b>	<b>.671</b>	<b>53</b>	<b>68</b>	<b>121</b>	<b>22</b>	<b>115</b>	<b>22</b>	<b>70</b>	<b>12</b>	<b>225</b>

## 11-Kelly Schumacher (Connecticut) Pos: C Ht: 6'5" Wt: 183 DOB: 10/14/77

	G	GS	MIN	FGM	FGA	PCT	3P	3PA	PCT	FTM	FTA	PCT	OR	DR	REB	AS	PF	ST	TO	BLK	PTS
2008	7	0	89	6	16	.375	0	2	.000	2	2	1.000	4	16	20	5	13	2	8	3	14
2009	1	0	10	0	0	0	0	0	0	0	0	0	0	0	0	0	2	0	0	1	0
<b>Shock Totals</b>	<b>8</b>	<b>0</b>	<b>99</b>	<b>6</b>	<b>16</b>	<b>.375</b>	<b>0</b>	<b>2</b>	<b>.000</b>	<b>2</b>	<b>2</b>	<b>1.000</b>	<b>4</b>	<b>16</b>	<b>20</b>	<b>5</b>	<b>15</b>	<b>2</b>	<b>8</b>	<b>4</b>	<b>14</b>
<b>WNBA Totals</b>	<b>222</b>	<b>49</b>	<b>3510</b>	<b>443</b>	<b>967</b>	<b>.458</b>	<b>19</b>	<b>56</b>	<b>.339</b>	<b>191</b>	<b>250</b>	<b>.764</b>	<b>214</b>	<b>469</b>	<b>683</b>	<b>122</b>	<b>428</b>	<b>61</b>	<b>236</b>	<b>185</b>	<b>1096</b>

## 3-Ashley Shields (SW Tennessee CC) Pos: G Ht: 5'10" Wt: 155 DOB: 6/15/85

	G	GS	MIN	FGM	FGA	PCT	3P	3PA	PCT	FTM	FTA	PCT	OR	DR	REB	AS	PF	ST	TO	BLK	PTS
2008	7	0	44	8	22	.364	3	9	.333	3	4	.750	0	3	3	2	3	1	6	0	22
<b>Shock Totals</b>	<b>7</b>	<b>0</b>	<b>44</b>	<b>8</b>	<b>22</b>	<b>.364</b>	<b>3</b>	<b>9</b>	<b>.333</b>	<b>3</b>	<b>4</b>	<b>.750</b>	<b>0</b>	<b>3</b>	<b>3</b>	<b>2</b>	<b>3</b>	<b>1</b>	<b>6</b>	<b>0</b>	<b>22</b>
<b>WNBA Totals</b>	<b>36</b>	<b>0</b>	<b>360</b>	<b>46</b>	<b>167</b>	<b>.275</b>	<b>10</b>	<b>29</b>	<b>.345</b>	<b>59</b>	<b>81</b>	<b>.728</b>	<b>14</b>	<b>22</b>	<b>36</b>	<b>23</b>	<b>31</b>	<b>12</b>	<b>51</b>	<b>1</b>	<b>161</b>

## 12-Madinah Slaise (Cincinnati) Pos: G Ht: 5'8" Wt: 173 DOB: 8/23/73

	G	GS	MIN	FGM	FGA	PCT	3P	3PA	PCT	FTM	FTA	PCT	OR	DR	REB	AS	PF	ST	TO	BLK	PTS
2000	3	0	7	0	2	.000	0	1	.000	4	4	1.000	0	1	1	0	0	1	0	0	4
<b>WNBA Totals</b>	<b>3</b>	<b>0</b>	<b>7</b>	<b>0</b>	<b>2</b>	<b>.000</b>	<b>0</b>	<b>1</b>	<b>.000</b>	<b>4</b>	<b>4</b>	<b>1.000</b>	<b>0</b>	<b>1</b>	<b>1</b>	<b>0</b>	<b>0</b>	<b>1</b>	<b>0</b>	<b>0</b>	<b>4</b>

## 30-Katie Smith (Ohio State) Pos: G Ht: 5'11" Wt: 180 DOB: 6/4/74

	G	GS	MIN	FGM	FGA	PCT	3P	3PA	PCT	FTM	FTA	PCT	OR	DR	REB	AS	PF	ST	TO	BLK	PTS
2005	13	9	394	40	107	.374	18	55	.327	26	34	.765	11	17	28	26	27	5	17	3	124
2006	34	34	1137	123	302	.407	59	161	.366	93	102	.912	19	73	92	112	78	25	65	4	398
2007	34	34	1166	128	355	.361	61	196	.311	133	157	.847	18	110	128	124	81	42	59	3	450
2008	34	34	1152	157	410	.383	76	211	.360	110	124	.887	10	84	94	137	70	32	80	3	500
2009	27	27	894	128	294	.435	57	132	.432	56	61	.918	13	50	63	76	21	2	62	6	36
<b>Shock Totals</b>	<b>132</b>	<b>138</b>	<b>4746</b>	<b>576</b>	<b>1468</b>	<b>.382</b>	<b>271</b>	<b>755</b>	<b>.343</b>	<b>418</b>	<b>478</b>	<b>.868</b>	<b>71</b>	<b>334</b>	<b>405</b>	<b>475</b>	<b>277</b>	<b>106</b>	<b>283</b>	<b>19</b>	<b>1472</b>
<b>WNBA Totals</b>	<b>347</b>	<b>342</b>	<b>12030</b>	<b>1703</b>	<b>4196</b>	<b>.406</b>	<b>731</b>	<b>1994</b>	<b>.367</b>	<b>1309</b>	<b>1517</b>	<b>.863</b>	<b>274</b>	<b>803</b>	<b>1077</b>	<b>971</b>	<b>316</b>	<b>58</b>	<b>743</b>	<b>904</b>	<b>5446</b>

## 3-Tyresa Smith (Delaware) Pos: G Ht: 5'10" Wt: 155 DOB: 4/21/85

	G	GS	MIN	FGM	FGA	PCT	3P	3PA	PCT	FTM	FTA	PCT	OR	DR	REB	AS	PF	ST	TO	BLK	PTS
2007	1	1	7	0	2	.000	0	0	----	1	2	.500	1	1	2	0	0	1	0	0	1
<b>WNBA Totals</b>	<b>1</b>	<b>1</b>	<b>7</b>	<b>0</b>	<b>2</b>	<b>.000</b>	<b>0</b>	<b>0</b>	<b>----</b>	<b>1</b>	<b>2</b>	<b>.500</b>	<b>1</b>	<b>1</b>	<b>2</b>	<b>0</b>	<b>0</b>	<b>1</b>	<b>0</b>	<b>0</b>	<b>1</b>

## 9-Wanisha Smith (Duke) Pos: G Ht: 5'11" Wt: 175 DOB: 7/9/85

	G	GS	MIN	FGM	FGA	PCT	3P	3PA	PCT	FTM	FTA	PCT	OR	DR	REB	AS	PF	ST	TO	BLK	PTS
2008	1	0	0	0	0	---	0	0	---	0	0	---	0	0	0	0	0	0	0	0	0
<b>WNBA Totals</b>	<b>1</b>	<b>0</b>	<b>0</b>	<b>0</b>	<b>0</b>	<b>---</b>	<b>0</b>	<b>0</b>	<b>---</b>	<b>0</b>	<b>0</b>	<b>---</b>	<b>0</b>	<b>0</b>	<b>0</b>	<b>0</b>	<b>0</b>	<b>0</b>	<b>0</b>	<b>0</b>	<b>0</b>





# ALL-TIME ROSTER

## 4-Rachael Sporn (Underdale Adelaide - Au) Pos: F Ht: 6'2" Wt: 150 DOB: 5/26/68

	G	GS	MIN	FGM	FGA	PCT	3P	3PA	PCT	FTM	FTA	PCT	OR	DR	REB	AS	PF	ST	TO	BLK	PTS
1998	30	1	535	60	147	.408	0	0	----	16	34	.471	51	57	108	38	58	8	34	12	136
1999	18	10	340	44	94	.468	0	1	.000	18	28	.643	26	33	59	27	45	15	16	4	106
2001	23	1	265	19	47	.404	0	0	----	3	9	.333	21	31	52	11	16	7	13	4	41
<b>Shock Totals</b>	<b>71</b>	<b>12</b>	<b>1140</b>	<b>123</b>	<b>288</b>	<b>.427</b>	<b>0</b>	<b>1</b>	<b>.000</b>	<b>37</b>	<b>71</b>	<b>.521</b>	<b>98</b>	<b>121</b>	<b>219</b>	<b>76</b>	<b>119</b>	<b>30</b>	<b>63</b>	<b>20</b>	<b>283</b>
<b>WNBA Totals</b>	<b>71</b>	<b>12</b>	<b>1140</b>	<b>123</b>	<b>288</b>	<b>.427</b>	<b>0</b>	<b>1</b>	<b>.000</b>	<b>37</b>	<b>71</b>	<b>.521</b>	<b>98</b>	<b>121</b>	<b>219</b>	<b>76</b>	<b>119</b>	<b>30</b>	<b>63</b>	<b>20</b>	<b>283</b>

## 7-Andrea Stinson (NC State) Pos: G Ht: 5'10" Wt: 158 DOB: 1/20/76

	G	GS	MIN	FGM	FGA	PCT	3P	3PA	PCT	FTM	FTA	PCT	OR	DR	REB	AS	PF	ST	TO	BLK	PTS
2005	18	1	102	8	23	.348	2	10	.200	4	6	.667	6	6	12	13	6	3	4	0	22
<b>Shock Totals</b>	<b>18</b>	<b>1</b>	<b>102</b>	<b>8</b>	<b>23</b>	<b>.348</b>	<b>2</b>	<b>10</b>	<b>.200</b>	<b>4</b>	<b>6</b>	<b>.667</b>	<b>6</b>	<b>6</b>	<b>12</b>	<b>13</b>	<b>6</b>	<b>3</b>	<b>4</b>	<b>0</b>	<b>22</b>
<b>WNBA Totals</b>	<b>272</b>	<b>255</b>	<b>8056</b>	<b>1310</b>	<b>2905</b>	<b>.451</b>	<b>207</b>	<b>611</b>	<b>.339</b>	<b>524</b>	<b>712</b>	<b>.736</b>	<b>279</b>	<b>848</b>	<b>1127</b>	<b>810</b>	<b>511</b>	<b>342</b>	<b>571</b>	<b>117</b>	<b>3351</b>

## 41-Stacy Stephens (Texas) Pos: C Ht: 6'4" Wt: 193 DOB: 1/21/82

	G	GS	MIN	FGM	FGA	PCT	3P	3PA	PCT	FTM	FTA	PCT	OR	DR	REB	AS	PF	ST	TO	BLK	PTS
2004	7	1	36	2	6	.333	0	0	----	0	2	.000	2	7	9	3	7	0	2	0	4
<b>WNBA Totals</b>	<b>7</b>	<b>1</b>	<b>36</b>	<b>2</b>	<b>6</b>	<b>.333</b>	<b>0</b>	<b>0</b>	<b>----</b>	<b>0</b>	<b>2</b>	<b>.000</b>	<b>2</b>	<b>7</b>	<b>9</b>	<b>3</b>	<b>7</b>	<b>0</b>	<b>2</b>	<b>0</b>	<b>4</b>

## 21-LaToya Thomas (Mississippi State) Pos: F Ht: 6'2" Wt: 165 DOB: 7/6/81

	G	GS	MIN	FGM	FGA	PCT	3P	3PA	PCT	FTM	FTA	PCT	OR	DR	REB	AS	PF	ST	TO	BLK	PTS
2008	7	0	40	4	15	.267	0	2	.000	0	0	---	2	3	5	1	3	1	2	1	8
<b>Shock Totals</b>	<b>7</b>	<b>0</b>	<b>40</b>	<b>4</b>	<b>15</b>	<b>.267</b>	<b>0</b>	<b>2</b>	<b>.000</b>	<b>0</b>	<b>0</b>	<b>---</b>	<b>2</b>	<b>3</b>	<b>5</b>	<b>1</b>	<b>3</b>	<b>1</b>	<b>2</b>	<b>1</b>	<b>8</b>
<b>WNBA Totals</b>	<b>150</b>	<b>74</b>	<b>3363</b>	<b>533</b>	<b>1158</b>	<b>.460</b>	<b>27</b>	<b>68</b>	<b>.391</b>	<b>297</b>	<b>366</b>	<b>.811</b>	<b>193</b>	<b>350</b>	<b>543</b>	<b>159</b>	<b>334</b>	<b>86</b>	<b>207</b>	<b>47</b>	<b>1390</b>

## 9-Stacey Thomas (Michigan) Pos: F Ht: 5'10" Wt: 153 DOB: 8/29/78

	G	GS	MIN	FGM	FGA	PCT	3P	3PA	PCT	FTM	FTA	PCT	OR	DR	REB	AS	PF	ST	TO	BLK	PTS
2003	11	0	82	5	16	.312	5	20	.250	4	11	.364	16	5	10	9	6	1	15	0	0
2004	1	0	1	0	0	----	0	0	----	0	0	----	0	0	0	0	0	0	0	0	0
2005	17	0	133	2	12	.167	0	1	.000	8	20	.400	10	10	20	8	15	8	3	3	12
<b>Shock Totals</b>	<b>29</b>	<b>0</b>	<b>216</b>	<b>7</b>	<b>28</b>	<b>.250</b>	<b>1</b>	<b>6</b>	<b>.166</b>	<b>12</b>	<b>31</b>	<b>.387</b>	<b>16</b>	<b>22</b>	<b>38</b>	<b>13</b>	<b>25</b>	<b>17</b>	<b>9</b>	<b>4</b>	<b>27</b>
<b>WNBA Totals</b>	<b>145</b>	<b>39</b>	<b>2303</b>	<b>153</b>	<b>447</b>	<b>.342</b>	<b>20</b>	<b>86</b>	<b>.233</b>	<b>112</b>	<b>217</b>	<b>.516</b>	<b>139</b>	<b>216</b>	<b>355</b>	<b>232</b>	<b>251</b>	<b>154</b>	<b>163</b>	<b>49</b>	<b>438</b>

## 33-Iciss Tillis (Duke) Pos: F/C Ht: 6'5" Wt: 155 DOB: 12/6/81

	G	GS	MIN	FGM	FGA	PCT	3P	3PA	PCT	FTM	FTA	PCT	OR	DR	REB	AS	PF	ST	TO	BLK	PTS
2004	31	1	287	35	74	.473	6	18	.333	7	12	.583	13	26	39	13	23	9	23	8	83
2007	8	1	26	2	6	.333	0	2	.000	0	0	---	2	5	7	1	3	0	7	0	4
<b>Shock Totals</b>	<b>39</b>	<b>2</b>	<b>313</b>	<b>37</b>	<b>80</b>	<b>.463</b>	<b>6</b>	<b>20</b>	<b>.300</b>	<b>7</b>	<b>12</b>	<b>.583</b>	<b>15</b>	<b>31</b>	<b>46</b>	<b>14</b>	<b>26</b>	<b>9</b>	<b>30</b>	<b>8</b>	<b>87</b>
<b>WNBA Totals</b>	<b>67</b>	<b>1</b>	<b>582</b>	<b>69</b>	<b>171</b>	<b>.404</b>	<b>12</b>	<b>49</b>	<b>.245</b>	<b>23</b>	<b>34</b>	<b>.676</b>	<b>36</b>	<b>66</b>	<b>102</b>	<b>25</b>	<b>75</b>	<b>19</b>	<b>55</b>	<b>12</b>	<b>173</b>

## 17-Elena Tornikidou (Russia) Pos: F Ht: 6'1" Wt: 160 DOB: 5/27/65

	G	GS	MIN	FGM	FGA	PCT	3P	3PA	PCT	FTM	FTA	PCT	OR	DR	REB	AS	PF	ST	TO	BLK	PTS
1999	11	0	86	9	23	.391	0	0	----	2	6	.333	3	6	9	8	8	1	11	1	20
2000	32	32	869	122	241	.506	1	8	.125	85	93	.914	41	69	110	82	73	29	68	13	330
2001	32	32	777	111	249	.446	22	49	.449	63	71	.887	28	49	77	56	59	19	59	14	307
<b>WNBA Totals</b>	<b>75</b>	<b>64</b>	<b>1732</b>	<b>242</b>	<b>513</b>	<b>.472</b>	<b>23</b>	<b>57</b>	<b>.404</b>	<b>150</b>	<b>170</b>	<b>.882</b>	<b>72</b>	<b>124</b>	<b>196</b>	<b>146</b>	<b>140</b>	<b>49</b>	<b>138</b>	<b>28</b>	<b>657</b>

## 30-Mfon Udoka (DePaul) Pos: F Ht: 6'0" Wt: 187 DOB: 6/16/76

	G	GS	MIN	FGM	FGA	PCT	3P	3PA	PCT	FTM	FTA	PCT	OR	DR	REB	AS	PF	ST	TO	BLK	PTS
1998	3	0	25	1	6	.167	0	0	----	2	4	.500	1	2	3	0	3	0	1	0	4
<b>Shock Totals</b>	<b>3</b>	<b>0</b>	<b>25</b>	<b>1</b>	<b>6</b>	<b>.167</b>	<b>0</b>	<b>0</b>	<b>----</b>	<b>2</b>	<b>4</b>	<b>.500</b>	<b>1</b>	<b>2</b>	<b>3</b>	<b>0</b>	<b>3</b>	<b>0</b>	<b>1</b>	<b>0</b>	<b>4</b>
<b>WNBA Totals</b>	<b>31</b>	<b>3</b>	<b>295</b>	<b>33</b>	<b>72</b>	<b>.458</b>	<b>0</b>	<b>1</b>	<b>.000</b>	<b>19</b>	<b>31</b>	<b>.613</b>	<b>25</b>	<b>32</b>	<b>57</b>	<b>4</b>	<b>46</b>	<b>4</b>	<b>23</b>	<b>2</b>	<b>85</b>

## 55-Petra Ujhelyi (South Carolina) Pos: C Ht: 6'4" Wt: 205 DOB: 12/17/80

	G	GS	MIN	FGM	FGA	PCT	3P	3PA	PCT	FTM	FTA	PCT	OR	DR	REB	AS	PF	ST	TO	BLK	PTS
2003	14	0	68	2	8	.250	0	0	---	0	3	---	3	9	12	3	8	0	10	1	4
<b>WNBA Totals</b>	<b>14</b>	<b>0</b>	<b>68</b>	<b>2</b>	<b>8</b>	<b>.250</b>	<b>0</b>	<b>0</b>	<b>---</b>	<b>0</b>	<b>3</b>	<b>---</b>	<b>3</b>	<b>9</b>	<b>12</b>	<b>3</b>	<b>8</b>	<b>0</b>	<b>10</b>	<b>1</b>	<b>4</b>



# ALL-TIME ROSTER

## 12-Ayana Walker (Louisiana Tech) Pos: F Ht: 6'3" Wt: 143 DOB: 9/10/79

	G	GS	MIN	FGM	FGA	PCT	3P	3PA	PCT	FTM	FTA	PCT	OR	DR	REB	AS	PF	ST	TO	BLK	PTS
2002	32	0	548	63	167	.377	2	9	.222	34	49	.694	56	62	118	17	56	12	29	34	162
2003	34	1	271	24	70	.343	0	0	-----	8	21	.381	34	37	71	10	33	10	19	11	56
2004	18	1	148	8	28	.286	0	0	-----	2	6	.333	10	16	26	6	13	1	5	4	18
2005	12	11	241	25	52	.481	0	0	-----	9	12	.750	16	31	47	13	15	6	16	10	59
2007	2	1	43	3	7	.429	0	0	---	1	3	.333	0	6	6	1	9	1	6	2	7
<b>Shock Totals</b>	<b>98</b>	<b>14</b>	<b>1251</b>	<b>123</b>	<b>324</b>	<b>.380</b>	<b>0</b>	<b>0</b>	<b>.000</b>	<b>54</b>	<b>91</b>	<b>.593</b>	<b>116</b>	<b>152</b>	<b>268</b>	<b>47</b>	<b>126</b>	<b>30</b>	<b>75</b>	<b>61</b>	<b>302</b>
<b>WNBA Totals</b>	<b>132</b>	<b>14</b>	<b>1524</b>	<b>144</b>	<b>377</b>	<b>.382</b>	<b>2</b>	<b>9</b>	<b>.222</b>	<b>70</b>	<b>120</b>	<b>.583</b>	<b>131</b>	<b>186</b>	<b>317</b>	<b>56</b>	<b>168</b>	<b>42</b>	<b>82</b>	<b>73</b>	<b>360</b>

## 52-Val Whiting (Stanford) Pos: C Ht: 6'2" Wt: 190 DOB: 4/9/72

	G	GS	MIN	FGM	FGA	PCT	3P	3PA	PCT	FTM	FTA	PCT	OR	DR	REB	AS	PF	ST	TO	BLK	PTS
1999	31	20	764	76	200	.380	0	0	-----	50	110	.455	66	141	207	49	84	40	46	31	202
<b>Shock Totals</b>	<b>31</b>	<b>20</b>	<b>764</b>	<b>76</b>	<b>200</b>	<b>.380</b>	<b>0</b>	<b>0</b>	<b>-----</b>	<b>50</b>	<b>110</b>	<b>.455</b>	<b>66</b>	<b>141</b>	<b>207</b>	<b>49</b>	<b>84</b>	<b>40</b>	<b>46</b>	<b>31</b>	<b>202</b>
<b>WNBA Totals</b>	<b>63</b>	<b>38</b>	<b>1278</b>	<b>104</b>	<b>303</b>	<b>0</b>	<b>1</b>	<b>.000</b>	<b>95</b>	<b>176</b>	<b>.540</b>	<b>94</b>	<b>205</b>	<b>299</b>	<b>70</b>	<b>156</b>	<b>57</b>	<b>84</b>	<b>47</b>	<b>303</b>	

## 33-Angelina Williams (Illinois) Pos: G Ht: 6'0" Wt: 149 DOB: 7/21/83

	G	GS	MIN	FGM	FGA	PCT	3P	3PA	PCT	FTM	FTA	PCT	OR	DR	REB	AS	PF	ST	TO	BLK	PTS
2006	21	0	133	14	43	.326	2	8	.250	11	17	.647	3	10	13	12	9	7	15	6	41
<b>Shock Totals</b>	<b>21</b>	<b>0</b>	<b>133</b>	<b>14</b>	<b>43</b>	<b>.326</b>	<b>2</b>	<b>8</b>	<b>.250</b>	<b>11</b>	<b>17</b>	<b>.647</b>	<b>3</b>	<b>10</b>	<b>13</b>	<b>12</b>	<b>9</b>	<b>7</b>	<b>15</b>	<b>6</b>	<b>41</b>
<b>WNBA Totals</b>	<b>37</b>	<b>0</b>	<b>282</b>	<b>29</b>	<b>93</b>	<b>.312</b>	<b>6</b>	<b>26</b>	<b>.231</b>	<b>17</b>	<b>24</b>	<b>.708</b>	<b>12</b>	<b>24</b>	<b>36</b>	<b>21</b>	<b>26</b>	<b>11</b>	<b>26</b>	<b>13</b>	<b>81</b>

## 23-Lenae Williams (DePaul) Pos: G Ht: 6'1" Wt: 151 DOB: 7/14/79

	G	GS	MIN	FGM	FGA	PCT	3P	3PA	PCT	FTM	FTA	PCT	OR	DR	REB	AS	PF	ST	TO	BLK	PTS
2002	27	0	177	30	101	.297	13	54	.241	0	5	.000	7	12	19	4	15	4	14	0	73
<b>WNBA Totals</b>	<b>27</b>	<b>0</b>	<b>177</b>	<b>30</b>	<b>101</b>	<b>.297</b>	<b>13</b>	<b>54</b>	<b>.241</b>	<b>0</b>	<b>5</b>	<b>.000</b>	<b>7</b>	<b>12</b>	<b>19</b>	<b>4</b>	<b>15</b>	<b>4</b>	<b>14</b>	<b>0</b>	<b>73</b>

## 8-Lynette Woodard (Kansas) Pos: G Ht: 6'0" Wt: 160 DOB: 8/12/59

	G	GS	MIN	FGM	FGA	PCT	3P	3PA	PCT	FTM	FTA	PCT	OR	DR	REB	AS	PF	ST	TO	BLK	PTS
1998	27	8	383	36	93	.387	0	0	-----	23	40	.575	31	35	66	22	33	22	31	3	95
<b>Shock Totals</b>	<b>27</b>	<b>8</b>	<b>383</b>	<b>36</b>	<b>93</b>	<b>.387</b>	<b>0</b>	<b>0</b>	<b>-----</b>	<b>23</b>	<b>40</b>	<b>.575</b>	<b>31</b>	<b>35</b>	<b>66</b>	<b>22</b>	<b>33</b>	<b>22</b>	<b>31</b>	<b>3</b>	<b>95</b>
<b>WNBA Totals</b>	<b>55</b>	<b>35</b>	<b>1095</b>	<b>123</b>	<b>311</b>	<b>.395</b>	<b>0</b>	<b>7</b>	<b>.000</b>	<b>66</b>	<b>104</b>	<b>.635</b>	<b>68</b>	<b>114</b>	<b>182</b>	<b>89</b>	<b>77</b>	<b>68</b>	<b>100</b>	<b>13</b>	<b>312</b>

## 7-Oksana Zakaluzhnaya (Russia) Pos: C Ht: 6'6" Wt: 174 DOB: 12/18/77

	G	GS	MIN	FGM	FGA	PCT	3P	3PA	PCT	FTM	FTA	PCT	OR	DR	REB	AS	PF	ST	TO	BLK	PTS
2000	23	0	258	38	73	.521	3	7	.429	10	11	.909	15	31	46	2	45	5	19	13	89
2001	On Injured List																				
2002	3	0	10	1	3	.333	0	0	-----	0	0	-----	0	0	0	0	3	0	0	1	2
<b>Shock Totals</b>	<b>26</b>	<b>0</b>	<b>268</b>	<b>39</b>	<b>76</b>	<b>.513</b>	<b>3</b>	<b>7</b>	<b>.429</b>	<b>10</b>	<b>11</b>	<b>.909</b>	<b>15</b>	<b>31</b>	<b>46</b>	<b>2</b>	<b>48</b>	<b>5</b>	<b>19</b>	<b>14</b>	<b>91</b>
<b>WNBA Totals</b>	<b>31</b>	<b>0</b>	<b>305</b>	<b>41</b>	<b>82</b>	<b>.500</b>	<b>3</b>	<b>7</b>	<b>.429</b>	<b>12</b>	<b>15</b>	<b>.800</b>	<b>15</b>	<b>34</b>	<b>49</b>	<b>2</b>	<b>52</b>	<b>5</b>	<b>23</b>	<b>14</b>	<b>97</b>

## 1-Shavonte Zellous (Pittsburgh) Pos: G Ht: 5'10" Wt: 155 DOB: 8/28/86

	G	GS	MIN	FGM	FGA	PCT	3P	3PA	PCT	FTM	FTA	PCT	OR	DR	REB	AS	PF	ST	TO	BLK	PTS
2009	34	4	802	118	297	.397	15	49	.306	155	181	.856	25	81	106	62	111	27	77	17	406
<b>WNBA Totals</b>	<b>34</b>	<b>4</b>	<b>802</b>	<b>118</b>	<b>297</b>	<b>.397</b>	<b>15</b>	<b>49</b>	<b>.306</b>	<b>155</b>	<b>181</b>	<b>.856</b>	<b>25</b>	<b>81</b>	<b>106</b>	<b>62</b>	<b>111</b>	<b>27</b>	<b>77</b>	<b>17</b>	<b>406</b>





# PRESEASON RESULTS

DATE	OPPONENT	W/L	SCORE	SITE
<b>1998</b>				
May 30	@ Charlotte	L	54-68	Charlotte Coliseum (Charlotte, NC)
June 4	Charlotte	L	61-102	VanAndel Arena (Grand Rapids, MI)
<b>1999</b>				
May 29	@ Los Angeles	L	69-108	Arrowhead Pond (Anaheim, CA)
June 4	Los Angeles	L	83-89	VanAndel Arena (Grand Rapids, MI)
<b>2000</b>				
May 17	Phoenix	L	57-76	The Palace of Auburn Hills
May 20	Sacramento	L	75-78	The Palace of Auburn Hills
May 25	@ Sacramento	L	75-95	Arco Arena
May 27	@ Phoenix	W	103-100	Walkup Skydome (Flagstaff, AZ)
<b>2001</b>				
May 16	Indiana	L	73-77	The Palace of Auburn Hills
May 22	@ Indiana	W	88-79	Conseco Fieldhouse
May 24	@ Houston	L	65-76	Compaq Center
<b>2002</b>				
May 13	Houston	L	62-78	The Palace of Auburn Hills
May 17	Los Angeles	W	71-68	The Palace of Auburn Hills
May 22	@ Miami	L	50-67	American Airlines Arena
<b>2003</b>				
May 6	@ Minnesota	L	72-86	Target Center
May 14	Minnesota	L	64-72	Birch Run Expo Center (Flint, MI)
May 18	@ Cleveland	L	71-86	Gund Arena
<b>2004</b>				
May 6	@ San Antonio	W	75-57	Arena Monterrey (Monterrey, Mexico)
May 11	@ Minnesota	L	65-74	Target Center
May 15	Minnesota	L	56-58	Peterson Events Center (Pittsburgh, PA)
May 17	Chinese Nat. Team	W	80-69	The Palace of Auburn Hills
<b>2005</b>				
May 3	Indiana	L	73-81	Joyce Center (South Bend, IN)
May 7	@ Minnesota	W	76-70	Municipal Auditorium Arena (Kansas City, MO)
May 15	New York	W	68-62	Pepsi Arena (Albany, NY)
<b>2006</b>				
May 7	@ Connecticut	W	77-58	Mohegun Sun Arena (Uncasville, CT)
May 11	Phoenix	L	84-85	Pepsi Arena (Albany, NY)
May 15	@ Houston	W	85-70	Toyota Center
<b>2007</b>				
May 4	@ Houston	W	74-72	United Spirit Arena (Lubbock, TX)
May 6	Washington	W	73-55	Nationwide Arena (Columbus, OH)
May 13	San Antonio	L	57-61	Qwest Center (Omaha, NE)
<b>2008</b>				
May 12	@ San Antonio	L	64-74	United Spirit Arena (Lubbock, TX)
<b>2009</b>				
May 22	@ Chicago	L	67-71	UIC Pavilion
May 27	Chicago	W	78-68	The Palace of Auburn Hills
May 30	San Antonio	W	62-55	Traverse City West H.S. (Traverse City, MI)
<b>2010</b>				
May 9	Seattle	W	90-80	BOK Center

## Overall Preseason Records

TOTAL: 14-21    HOME: 7-11    AWAY: 7-10

# SHOCK WNBA HONORS

## **Coach of the Year**

Bill Laimbeer (2003)

## **Rookie of the Year**

Cheryl Ford (2003)

## **WNBA Finals MVP**

Katie Smith (2008)

Deanna Nolan (2006)

Ruth Riley (2003)

## **WNBA All-Stars**

Kara Braxton (2007)

Sandy Brondello (1999)

Swin Cash (2003, 2005)

Cheryl Ford (2003, 2005, 2006, 2007)

Deanna Nolan (2003, 2005, 2006, 2007)

Wendy Palmer (2000)

Katie Smith (2006, 2009)

Ruth Riley (2005)

## **WNBA All-Star MVP**

Cheryl Ford (2007)

## **All-WNBA First Team**

Deanna Nolan (2007)

## **All-WNBA Second Team**

Cindy Brown (1998)

Swin Cash (2003, 2004)

Cheryl Ford (2003, 2006)

Deanna Nolan (2003, 2008, 2009)

## **All-Defensive First Team**

Deanna Nolan (2007)

## **All-Defensive Second Team**

Cheryl Ford (2006)

Deanna Nolan (2005, 2006, 2008, 2009)

Katie Smith (2008)

## **All-Rookie First Team**


Shavonte Zellous (2009)

## **WNBA Sixth Woman of the Year**

Plenette Pierson (2007)







**SHOCK RECORDS**



# ALL-TIME LEADERS

## GAMES

1. Deanna Nolan . . . . .	293 (9)
2. Swin Cash . . . . .	183 (6)
3. Cheryl Ford . . . . .	196 (7)
4. Barbara Farris . . . . .	171 (6)
5. Elaine Powell . . . . .	166 (7)
6. Kara Braxton . . . . .	159 (5)
7. Astou Ndiaye-Diatta . . . . .	138 (5)
8. Ruth Riley . . . . .	135 (4)
9. Katie Smith . . . . .	142 (5)
10. Plenette Pierson . . . . .	120 (5)

## MINUTES

1. Deanna Nolan . . . . .	9175 (9)
2. Swin Cash . . . . .	5689 (6)
3. Cheryl Ford . . . . .	5571 (7)
4. Katie Smith . . . . .	4748 (5)
5. Ruth Riley . . . . .	3763 (4)
6. Elaine Powell . . . . .	3519 (7)
7. Astou Ndiaye-Diatta . . . . .	3065 (5)
8. Dominique Canty . . . . .	2680 (4)
9. Barbara Farris . . . . .	2641 (6)
10. Plenette Pierson . . . . .	4246 (5)

## POINTS

1. Deanna Nolan . . . . .	3971 (9)
2. Swin Cash . . . . .	2369 (6)
3. Cheryl Ford . . . . .	2116 (7)
4. Katie Smith . . . . .	1841 (5)
5. Ruth Riley . . . . .	1205 (4)
6. Astou Ndiaye-Diatta . . . . .	1181 (5)
7. Kara Braxton . . . . .	1127 (5)
8. Plenette Pierson . . . . .	1126 (4)
9. Wendy Palmer . . . . .	998 (4)
10. Elaine Powell . . . . .	872 (7)

## AVERAGE POINTS PER GAME

1. Sandy Brondello . . . . .	13.7 (2)
2. Deanna Nolan . . . . .	13.6 (9)
3. Swin Cash . . . . .	12.9 (6)
4. Katie Smith . . . . .	12.6 (5)
5. Wendy Palmer . . . . .	12.3 (4)
6. Korie Hlede . . . . .	11.8 (2)
7. Cheryl Ford . . . . .	10.8 (7)
8. Jennifer Azzi . . . . .	10.8 (1)
9. Taj McWilliams-Franklin . . . . .	10.3 (2)
10. Cindy Brown . . . . .	9.8 (2)

## FIELD GOALS MADE

1. Deanna Nolan . . . . .	1476 (9)
2. Swin Cash . . . . .	817 (6)
3. Cheryl Ford . . . . .	780 (7)
4. Katie Smith . . . . .	576 (5)
5. Astou Ndiaye-Diatta . . . . .	520 (5)
6. Ruth Riley . . . . .	483 (4)
7. Kara Braxton . . . . .	452 (5)
8. Plenette Pierson . . . . .	408 (4)
9. Wendy Palmer . . . . .	370 (4)
10. Elaine Powell . . . . .	322 (7)

## FIELD GOALS ATTEMPTED

1. Deanna Nolan . . . . .	3546 (9)
2. Swin Cash . . . . .	1923 (6)
3. Cheryl Ford . . . . .	1706 (7)
4. Katie Smith . . . . .	1302 (5)
5. Astou Ndiaye-Diatta . . . . .	1125 (5)
6. Ruth Riley . . . . .	1093 (4)
7. Kara Braxton . . . . .	1000 (5)
8. Plenette Pierson . . . . .	887 (5)
9. Wendy Palmer . . . . .	841 (4)
10. Dominique Canty . . . . .	779 (4)

## 3-POINT FIELD GOALS MADE

1. Deanna Nolan . . . . .	340 (9)
2. Katie Smith . . . . .	271 (5)
3. Kedra Holland-Corn . . . . .	78 (2)
4. Claudia Maria das Neves . . . . .	61 (3)
5. Sandy Brondello . . . . .	53 (2)
6. Carla Boyd . . . . .	47 (3)
7. Wendy Palmer . . . . .	46 (4)
8. Korie Hlede . . . . .	37 (2)
9. Swin Cash . . . . .	36 (6)
10. Jae Cross(Kingji) . . . . .	33 (2)

## 3-POINT FIELD GOALS ATTEMPTED

1. Deanna Nolan . . . . .	973 (9)
2. Katie Smith . . . . .	755 (5)
3. Kedra Holland-Corn . . . . .	208 (2)
4. Claudia Maria das Neves . . . . .	204 (3)
5. Wendy Palmer . . . . .	157 (4)
6. Swin Cash . . . . .	152 (6)
7. Carla Boyd . . . . .	150 (3)
8. Sandy Brondello . . . . .	120 (2)
9. Korie Hlede . . . . .	98 (2)
10. Cindy Brown . . . . .	91 (2)

# ALL-TIME LEADERS

## FREE THROWS MADE

1. Swin Cash . . . . .	699 (6)
2. Deanna Nolan . . . . .	679 (9)
3. Cheryl Ford . . . . .	556 (7)
4. Katie Smith . . . . .	418 (5)
5. Plenette Pierson . . . . .	309 (4)
6. Dominique Canty . . . . .	296 (4)
7. Ruth Riley . . . . .	232 (4)
8. Elaine Powell . . . . .	214 (7)
9. Wendy Palmer . . . . .	212 (4)
10. Barbara Farris . . . . .	207 (6)

## FREE THROWS ATTEMPTED

1. Swin Cash . . . . .	956 (6)
2. Cheryl Ford . . . . .	935 (7)
3. Deanna Nolan . . . . .	837 (9)
4. Katie Smith . . . . .	478 (5)
5. Plenette Pierson . . . . .	423 (4)
6. Dominique Canty . . . . .	417 (4)
7. Barbara Farris . . . . .	317 (6)
8. Elaine Powell . . . . .	310 (7)
9. Wendy Palmer . . . . .	302 (4)
10. Ruth Riley . . . . .	292 (4)

## REBOUNDS

1. Cheryl Ford . . . . .	1907 (7)
2. Deanna Nolan . . . . .	1112 (9)
3. Swin Cash . . . . .	1068 (6)
4. Ruth Riley . . . . .	721 (4)
5. Kara Braxton . . . . .	718 (5)
6. Astou Ndiaye-Diatta . . . . .	633 (5)
7. Wendy Palmer . . . . .	574 (4)
8. Plenette Pierson . . . . .	527 (4)
9. Barbara Farris . . . . .	462 (6)
10. Cindy Brown . . . . .	414 (2)

## ASSISTS

1. Deanna Nolan . . . . .	930 (9)
2. Swin Cash . . . . .	568 (6)
3. Elaine Powell . . . . .	494 (7)
4. Katie Smith . . . . .	475 (5)
5. Dominique Canty . . . . .	273 (4)
6. Edwina Brown . . . . .	217 (3)
7. Ruth Riley . . . . .	205 (4)
8. Cheryl Ford . . . . .	201 (7)
9. Sandy Brondello . . . . .	171 (2)
10. Plenette Pierson . . . . .	167 (4)

## STEALS

1. Deanna Nolan . . . . .	388 (9)
2. Cheryl Ford . . . . .	224 (7)
3. Swin Cash . . . . .	175 (6)
4. Elaine Powell . . . . .	154 (7)
5. Alexis Hornbuckle . . . . .	129 (2)
6. Dominique Canty . . . . .	127 (4)
7. Katie Smith . . . . .	125 (5)
8. Ruth Riley . . . . .	97 (4)
9. Plenette Pierson . . . . .	83 (5)
10. Edwina Brown . . . . .	82 (3)

## BLOCKED SHOTS

1. Ruth Riley . . . . .	206 (4)
2. Cheryl Ford . . . . .	160 (7)
3. Swin Cash . . . . .	113 (6)
4. Deanna Nolan . . . . .	101 (9)
5. Plenette Pierson . . . . .	84 (5)
6. Kara Braxton . . . . .	82 (5)
7. Astou Ndiaye-Diatta . . . . .	81 (5)
8. Ayana Walker . . . . .	61 (5)
9. Cindy Brown . . . . .	34 (2)
10. Elaine Powell . . . . .	32 (7)

## PERSONAL FOULS

1. Cheryl Ford . . . . .	713 (7)
2. Deanna Nolan . . . . .	628 (9)
3. Ruth Riley . . . . .	490 (4)
4. Swin Cash . . . . .	444 (6)
5. Kara Braxton . . . . .	415 (5)
6. Plenette Pierson . . . . .	349 (4)
7. Barbara Farris . . . . .	323 (6)
8. Astou Ndiaye-Diatta . . . . .	288 (5)
9. Elaine Powell . . . . .	278 (7)
10. Wendy Palmer . . . . .	264 (4)





# SHOCK TEAM HIGHS

## SINGLE SEASON HIGHS

Most Points . . . . .	2,697	2007	Most Three-Point Field Goals . . . . .	168	2008
Highest Scoring Average . . . . .	79.3	2007	Most 3-Pt Field Goals Attempted . . . . .	476	2008
Most Rebounds. . . . .	1,311	2007	Three-Point Field Goal Percentage. . . . .	.387	2003
Most Offensive Rebounds. . . . .	412	2005	Personal Fouls . . . . .	766	2009
Most Defensive Rebounds . . . . .	931	2007	Disqualifications . . . . .	14	1999
Most Assists. . . . .	604	2008	Most Victories . . . . .	25	2003
Most Steals . . . . .	278	2008	Fewest Victories . . . . .	9	2002
Most Turnovers. . . . .	608	2003	Best Winning Percentage. . . . .	.735 (25-9)	2003
Most Blocked Shots . . . . .	158	2003	Poorest Winning Percentage . . . . .	.281 (9-23)	2002
Most Field Goals . . . . .	980	2009	Most Home Victories. . . . .	14 (of 17)	2006
Most Field Goals Attempted . . . . .	2,295	2008	. . . . .	14 (of 17)	2008
Field Goal Percentage . . . . .	.450	2003	Fewest Home Victories . . . . .	6 (of 16)	2001
Most Free Throws . . . . .	624	2003	Most Road Victories . . . . .	12 (of 17)	2003
Most Free Throws Attempted. . . . .	882	2003	. . . . .	12 (of 17)	2007
Free Throw Percentage . . . . .	.760	2001	Fewest Road Victories. . . . .	2 (of 16)	2002

## SINGLE SEASON HIGHS

### MOST FIELD GOALS

Game	38	vs. Connecticut	August 13, 2006
		vs. Phoenix	July 8, 2007
Half	22	Many times	
Quarter	14	at Washington (1st)	July 18, 2008

### MOST FIELD GOALS ATTEMPTED

Game	94	vs. Washington (20T)	July 10, 1999
Half	45	at Atlanta (1st)	June 22, 2008
Quarter	25	Many times	

### FIELD GOAL PERCENTAGE

Game	.619	at Phoenix (26/42)	July 26, 2001
------	------	--------------------	---------------

### MOST FREE THROWS

Game	40	vs. Indiana	June 18, 2000
		vs. San Antonio	July 1, 2003
Half	27	vs. Indiana (2nd)	June 18, 2000
Quarter	17	vs. Washington (4th)	May 30, 2007

### MOST FREE THROWS ATTEMPTED

Game	54	vs. Indiana	June 18, 2000
Half	32	vs. Indiana (2nd)	June 18, 2000
Quarter	21	vs. Washington (4th)	May 30, 2007

### MOST THREE-POINT FIELD GOALS

Game	12	vs. Phoenix	July 8, 2007
Half	8	vs. Chicago (1st)	August 10, 2006
Quarter	5	vs. Chicago (2nd)	August 10, 2006



# SHOCK TEAM HIGHS

## **MOST THREE-POINT FIELD GOALS ATTEMPTED**

Game	27	vs. Orlando at Phoenix	June 5, 2001 June 22, 2007
Half	17	at Indiana (2nd)	June 1, 2002
Quarter	10	at Sacramento (4th)	June 6, 2008

## **MOST REBOUNDS**

Game	55	vs. Phoenix	July 8, 2007
Half	30	vs. Phoenix (2nd)	July 8, 2007
Quarter	21	at Washington (2nd)	July 28, 2007

## **MOST OFFENSIVE REBOUNDS**

Game	22	vs. Charlotte vs. San Antonio	July 3, 2003 July 16, 2006
Half	15	vs. San Antonio (1st)	July 16, 2006
Quarter	9	Many times	

## **MOST DEFENSIVE REBOUNDS**

Game	42	vs. Phoenix	July 8, 2007
Half	23	vs. Phoenix (2nd)	July 8, 2007
Quarter	14	at Connecticut (1st)	June 10, 2007

## **MOST ASSISTS**

Game	28	vs. New York vs. Seattle	July 30, 2004 August 9, 2007
Half	17	vs. Atlanta (2nd)	June 29, 2008
Quarter	11	vs. Chicago (2nd) vs. Seattle (1st)	August 10, 2006 August 9, 2007

## **MOST PERSONAL FOULS**

Game	34	at Orlando at Indiana vs. Minnesota (OT)	August 18, 1999 May 20, 2006 June 20, 2008
Half	24	vs. Sacramento (2nd)	July 4, 1999





# SHOCK TEAM LOWS

## SINGLE SEASON HIGHS

Fewest Points . . . . .	2087	1998	Field Goal Percentage . . . . .	.399	2002
Fewest Rebounds . . . . .	945	2001	Fewest Free Throws . . . . .	412	2001
Fewest Offensive Rebounds . . . . .	321	1999	Fewest Free Throws Attempted . . . . .	542	2001
Fewest Defensive Rebounds . . . . .	621	2001	Free Throw Percentage . . . . .	.658	2005
Fewest Assists . . . . .	432	1998	Fewest Three-Point Field Goals . . . . .	62	2004
Fewest Steals . . . . .	197	1998	Fewest 3-Pt Field Goals Attempted . . . . .	209	2004
Fewest Turnovers . . . . .	483	1999	Three-Point Field Goal Percentage . . . . .	.278	2000
Fewest Blocked Shots . . . . .	81	1998	Personal Fouls . . . . .	602	2001
Fewest Field Goals . . . . .	766	2002	Disqualifications . . . . .	1	2002
Fewest Field Goals Attempted . . . . .	1875	1998	. . . . .		2005

## SINGLE SEASON LOWS

### FEWEST FIELD GOALS

Game	15	at Houston	July 6, 2002
Half	3	at Houston (1st)	July 6, 2002
Quarter	2	Many times	

### FEWEST FIELD GOALS ATTEMPTED

Game	42	at Phoenix vs. Charlotte	July 26, 2001 June 10, 2005
Half	18	Many times	
Quarter	10	Many times	

### FIELD GOAL PERCENTAGE

Game	.259	at Houston (15/58)	July 6, 2002
------	------	--------------------	--------------

### FEWEST FREE THROWS

Game	2	at Sacramento	June 6, 2008
Half	0	Many times	
Quarter	0	Many times	

### FEWEST FREE THROWS ATTEMPTED

Game	4	vs. Houston	August 7, 1998
Half	0	Many times	
Quarter	0	Many times	

### FEWEST THREE-POINT FIELD GOALS

Game	0	Many times
Half	0	Many times
Quarter	0	Many times

### FEWEST THREE-POINT FIELD GOALS ATTEMPTED

Game	1	at Charlotte	September 4, 2004
Half	0	Many times	
Quarter	0	Many times	

# SHOCK TEAM LOWS

## FEWEST REBOUNDS

Game	14	vs. Utah	August 7, 2001
Half	5	at Washington (2nd)	June 3, 2006
Quarter	1	at Washington (3rd)	June 3, 2006

## FEWEST OFFENSIVE REBOUNDS

Game	4	Many times
Half	1	Many times
Quarter	0	Many times

## FEWEST DEFENSIVE REBOUNDS

Game	10	vs. Utah	August 7, 2001
Half	3	at Indiana (2nd)	May 20, 2006
Quarter	1	Many times	

## FEWEST ASSISTS

Game	6	Many times	
Half	0	at New York (2nd)	May 22, 2005
Quarter	0	Many times	

## FEWEST PERSONAL FOULS

Game	7	vs. Washington	August 25, 2003
Half	3	Many times	
Quarter	1	Many times	

## FEWEST STEALS

Game	0	vs. Indiana	August 11, 2007
Half	0	Many times	
Quarter	0	Many times	

## FEWEST TURNOVERS

Game	8	Many times
Half	2	Many times
Quarter	0	Many times

## FEWEST BLOCKED SHOTS

Game	0	Many times
Half	0	Many times
Quarter	0	Many times





# SHOCK MISCELLANEOUS TEAM

## WIN/LOSS STREAKS

Longest Winning Streak	8	June 5-27, 2003 August 13, 2006 – June 15, 2007
Longest Losing Streak	13	May 30-June 28, 2002
Longest Home Winning Streak	13	July 20, 2005 – June 25, 2006
Longest Home Losing Streak	5	June 2-28, 2002
Best Home Record (season)	14-3	2006 2008
Worst Home Record (season)	6-10	2001
Longest Road Winning Streak	6	June 2-22, 2007 July 12-31, 2007
Longest Road Losing Streak	17	July 24, 2001-July 18, 2002
Best Road Record (season)	12-5	2003 2007
Worst Road Record (season)	2-14	2002

## SHOCK HIGHEST SCORES

Game	111	vs. Indiana vs. Phoenix	June 18, 2000 July 8, 2007
1st Half	56	vs. San Antonio	July 1, 2003
2nd Half	72	vs. Phoenix	July 8, 2007
1st Quarter	33	at Washington	July 18, 2008
2nd Quarter	31	at Minnesota vs. Chicago	July 7, 2006 August 10, 2006
3rd Quarter	40	vs. Phoenix	July 8, 2007
4th Quarter	32	vs. Phoenix	July 8, 2007
Overtime	18	at Connecticut	June 22, 2003

## SHOCK LOWEST SCORES

Game	40	at Houston	July 6, 2002
1st Half	8	at Houston	July 6, 2002
2nd Half	15	at Phoenix	August 16, 2005
1st Quarter	10	vs. Chicago	July 26, 2007
2nd Quarter	5	vs. Charlotte	June 25, 2006
3rd Quarter	9	at Indiana at Houston	June 29, 2006 July 24, 2008
4th Quarter	6	vs. Connecticut	June 26, 2008
Overtime	1	at Utah (2nd OT)	July 6, 1999
Home High Game	111	vs. Indiana vs. Phoenix	June 18, 2000 July 8, 2007
Home Low Game	50	vs. Charlotte vs. Cleveland	July 6, 2001 July 28, 2001
Road High Game	99	at Washington	July 18, 2008
Road Low Game	46	at Houston	July 27, 1999
Combined Scores	204	at Sacramento	July 1, 2000

## OPPONENT HIGHEST SCORES

Game	108	at Sacramento	July 1, 2000
Half (1st)	54	vs. Sacramento	July 20, 2008
Half (2nd)	58	vs. Sacramento at Sacramento	July 4, 1999 July 24, 2005
Quarter (1st)	32	at Los Angeles at New York	June 11, 2008 August 12, 2007
Quarter (2nd)	31	at Phoenix	June 22, 2007
Quarter (3rd)	30	at Houston	July 24, 2008
Quarter (4th)	33	vs. New York	May 25, 2008

\* Statistics on this page are through 2008 season. 2009 statistics are not included.

# SHOCK MISCELLANEOUS TEAM

## OPPONENT LOWEST POINTS

Game	40	vs. Indiana	August 25, 2005
Half (1st)	13	vs. Washington	July 21, 2007
Half (2nd)	16	vs. Connecticut	July 8, 2003
Quarter (1st)	6	at New York	August 6, 2006
		vs. Washington	July 21, 2007
		vs. New York	May 25, 2008
		at Chicago	August 4, 2006
Quarter (2nd)	5	vs. Chicago	August 10, 2006
Quarter (3rd)	8	at Chicago	August 4, 2006
Quarter (4th)	9	at Phoenix	June 22, 2007
Overtime	2	vs. Los Angeles (ot)	June 17, 2003

## POINTS MARGINS

Largest Margin of Victory	37	vs. Indiana (111-74)	June 18, 2000
		at Washington (93-56)	June 14, 2003
		at Washington (99-62)	July 18, 2008
Largest Margin of Defeat	40	at Sacramento (51-91)	July 24, 2005
Largest Lead at Halftime	30	at Chicago (49-19)	August 4, 2006
Largest Deficit at Halftime	22	at Houston	July 27, 1999
		vs. Seattle	August 8, 2006
Largest Lead at Halftime blown to lose game	16	at Washington	June 29, 2007
Largest Deficit at Halftime overcome to win game	19	at Indiana (83-79)	June 9, 2004

## SINGLE SEASON CONSECUTIVES

Consecutive Games Played	115	Katie Smith	July 31, 2005-current
--------------------------	-----	-------------	-----------------------

## 30 POINTS OR MORE CLUB

PLAYER	OPPONENT/DATE	FG	FT	PTS
Deanna Nolan	vs. Minnesota, June 20, 2008 (OT)	15	10	44
Deanna Nolan	at Connecticut, July 24, 2007	16	2	36
Deanna Nolan	vs. New York, June 3, 2005 (OT)	9	13	34
Deanna Nolan	vs. New York, September 10, 2009	11	6	34
Deanna Nolan	at San Antonio, August 29, 2009	12	5	34
Katie Smith	vs. Seattle, June 4, 2008	10	10	33
Deanna Nolan	at Atlanta, May 23, 2008	13	4	33
Sandy Brondello	at Utah, July 6, 1999 (2OT)	13	1	33
Deanna Nolan	at Indiana, June 15, 2005 (OT)	11	9	32
Wendy Palmer	at Seattle, June 28, 2000	14	4	32
Katie Smith	vs. San Antonio, August 23, 2009	10	5	31
Katie Smith	at Sacramento, June 6, 2008	11	1	30

## 20 REBOUNDS OR MORE CLUB

PLAYER	OPPONENT/DATE	OFF	DEF	TOT
Cheryl Ford	at San Antonio, May 22, 2004	12	10	22
Cheryl Ford	at Connecticut, June 22, 2003	4	17	21
Cindy Brown	at Utah, August 10, 1998	3	18	21

## 10 ASSISTS OR MORE CLUB

PLAYER	OPPONENT/DATE	TOT
Deanna Nolan,	vs. Atlanta, June 29, 2008	11
Deanna Nolan	vs. Connecticut, May 21, 2005	11
Katie Smith	vs. Connecticut, June 15, 2007	10
Deanna Nolan	vs. San Antonio, May 24, 2005	10
Elaine Powell	vs. Connecticut, June 27, 2004	10





# SHOCK INDIVIDUAL HIGHS

## SINGLE SEASON HIGHS

Most points	559	Deanna Nolan, 2009
Highest Scoring Average	16.9	Deanna Nolan, 2009
Field Goals	221	Deanna Nolan, 2007
Field Goals Attempted	525	Deanna Nolan, 2009
Field Goal Percentage	.520 (106/204)	Razija Mujanovic, 1998
Free Throws	173	Swin Cash, 2002
Free Throws Attempted	227	Swin Cash, 2002
Free Throws Percentage	.923 (96/104)	Sandy Brondello, 1998
3-Point Field Goals	76	Katie Smith, 2008
3-Point Field Goals Attempted	211	Katie Smith, 2008
3-Point Field Goal Percentage	.517 (30/58)	Jennifer Azzi, 1999
Most Rebounds	363	Cheryl Ford, 2006
Offensive Rebounds	130	Cheryl Ford, 2006
Defensive Rebounds	235	Cheryl Ford, 2003
Assists	150	Deanna Nolan, 2008
Personal Fouls	143	Cheryl Ford, 2005
Disqualifications	5	Plenette Pierson, 2007
Steals	79	Alexis Hornbuckle, 2008
Most Turnovers	108	Swin Cash, 2003
Blocked Shots	58	Ruth Riley, 2003

## SINGLE GAME OR PORTION

### MOST POINTS

Game	44	Deanna Nolan, vs. Minnesota (OT)	June 20, 2008
Half (1st)	21	Deanna Nolan, at Washington	July 18, 2008
Half (2nd)	24	Deanna Nolan, at Atlanta	May 23, 2008
Quarter (1st)	19	Deanna Nolan, at Washington	July 18, 2008
Quarter (2nd)	17	Katie Smith, at Chicago	August 31, 2008
Quarter (3rd)	17	Katie Smith, vs. Phoenix	July 8, 2007
Quarter (4th)	20	Deanna Nolan, vs. Minnesota	June 20, 2008

### MOST FIELD GOALS

Game	16	Deanna Nolan, at Connecticut	July 24, 2007
Half	9	Many times	
Quarter	8	Deanna Nolan, at Washington (1st)	July 18, 2008

### MOST FIELD GOALS ATTEMPTED

Game	28	Sandy Brondello, at Utah (20T)	July 6, 1999
Half	15	Astou Ndiaye-Diatta, vs. Utah (2nd)	August 7, 2001
Quarter	12	Katie Smith, vs. Houston (3rd)	May 17, 2008

### MOST FREE THROWS

Game	15	Swin Cash, vs. Miami (OT)	June 28, 2002
Half	11	Swin Cash, at Utah (2nd)	July 8, 2002
Quarter	8	Katie Smith, at Indiana (4th)	July 20, 2007

### MOST FREE THROWS ATTEMPTED

Game	21	Swin Cash, vs. Miami (OT)	June 28, 2002
Half	13	Swin Cash, at Utah (2nd)	July 8, 2002
Quarter	8	Many times	

# SHOCK INDIVIDUAL HIGHS

## MOST THREE-POINT FIELD GOALS

Game	7	Many times	
Half	4	Sandy Brondello, at Utah (20T) (2nd)	July 6, 1999
		Katie Smith, vs. Washington (2nd)	July 11, 2008
Quarter	3	Many times	

## MOST THREE-POINT FIELD GOALS ATTEMPTED

Game	12	Many times	
Half	8	Katie Smith, at Sacramento (2nd)	June 6, 2008
Quarter	6	Katie Smith, vs. Houston (3rd)	May 17, 2008

## MOST REBOUNDS

Game	22	Cheryl Ford, at San Antonio	May 22, 2004
Half	12	Many times	
Quarter	7	Many times	

## MOST OFFENSIVE REBOUNDS

Game	12	Cheryl Ford, at San Antonio	May 22, 2004
------	----	-----------------------------	--------------

## MOST DEFENSIVE REBOUNDS

Game	18	Cindy Brown, at Utah	August 10, 1998
------	----	----------------------	-----------------

## MOST ASSISTS

Game	11	Deanna Nolan, vs. Connecticut	May 21, 2005
		Deanna Nolan, vs. Atlanta	June 29, 2008
Half	9	Deanna Nolan, vs. San Antonio (2nd)	May 24, 2005
Quarter	5	Many times	

## MOST PERSONAL FOULS

Game	6	Many times	
------	---	------------	--

## MOST STEALS

Game	7	Alexis Hornbuckle, vs. Houston	May 17, 2008
Half	5	Deanna Nolan, at Indiana (2nd)	June 9, 2004
		Swin Cash, vs. Houston (1st)	July 4, 2004
Quarter	4	Cheryl Ford, vs. Minnesota (3rd)	May 22, 2007

## MOST TURNOVERS

Game	9	Swin Cash, at New York	May 26, 2004
------	---	------------------------	--------------

## MOST BLOCKED SHOTS

Game	6	Plenette Pierson, at Los Angeles	June 11, 2008
Half	5	Plenette Pierson, at Los Angeles (2nd)	June 11, 2008
Quarter	3	Ruth Riley, vs. Chicago	August 10, 2006
		Plenette Pierson, at Los Angeles (3rd)	June 11, 2008

\* Statistics for Single Game or Portion section on these pages are through 2008 season. 2009 statistics are not included.





# SHOCK OVERTIME

## MOST POINTS

Team	17	vs. New York (10T)	July 18, 2007
Individual	12	Deanna Nolan, vs. New York (10T)	June 3, 2005

## FEWEST POINTS

Team	1	at Utah (20T)	July 6, 1999
Individual	0	Many times	

## MOST FIELD GOALS

Team	5	vs. Los Angeles (10T)	June 17, 2003
		vs. New York (10T)	September 14, 2004
		vs. New York (10T)	July 18, 2007
Individual	3	Swin Cash, at Minnesota (10T)	August 23, 2003
		Ruth Riley, at Connecticut (10T)	June 25, 2004

## FEWEST FIELD GOALS

Team	0	at Utah (20T)	July 6, 1999
Individual	0	Many times	

## MOST FIELD GOALS ATTEMPTED

Team	13	at Utah (20T)	July 6, 1999
Individual	6	Ruth Riley, at Connecticut (10T)	June 25, 2004

## FEWEST FIELD GOALS ATTEMPTED

Team	4	at Seattle (10T)	July 24, 2001
		at Charlotte (10T)	August 6, 2005
Individual	0	Many times	

## MOST FREE THROWS

Team	10	vs. Minnesota (10T)	June 20, 2008
Individual	7	Deanna Nolan, vs. New York (10T)	June 3, 2005

## FEWEST FREE THROWS

Team	0	Many times	
Individual	0	Many times	

## MOST FREE THROWS ATTEMPTED

Team	12	vs. Minnesota (10T)	June 20, 2008
Individual	8	Deanna Nolan, vs. New York (10T)	June 3, 2005

## FEWEST FREE THROWS ATTEMPTED

Team	0	Many times	
Individual	0	Many times	

## MOST THREE-POINT FIELD GOALS

Team	2	Many times	
Individual	2	Sandy Brondello, at Utah (10T)	July 6, 1999
		Deanna Nolan, vs. New York (10T)	August 10, 2003

## MOST THREE-POINT FIELD GOALS ATTEMPTED

Team	5	Many times	
Individual	4	Sandy Brondello, at Utah (10T)	July 6, 1999

## FEWEST THREE-POINT FIELD GOALS ATTEMPTED

Team	0	Many times	
Individual	0	Many times	

## MOST REBOUNDS

Team	7	at Connecticut (10T)	May 27, 2006
Individual	4	Cheryl Ford, vs. Los Angeles (10T)	June 17, 2003
		Cheryl Ford, at Connecticut (10T)	May 27, 2006

## FEWEST REBOUNDS

Team	0	at San Antonio (10T)	July 1, 2008
Individual	0	Many times	



# SHOCK OVERTIME

## **MOST OFFENSIVE REBOUNDS**

Team	5	at Utah (20T)	July 6, 1999
Individual	3	Dominique Canty, at Charlotte (10T)	June 16, 2001

## **FEWEST OFFENSIVE REBOUNDS**

Team	0	Many times	
Individual	0	Many times	

## **MOST DEFENSIVE REBOUNDS**

Team	6	at Minnesota (10T)	August 23, 2003
Individual	4	Cheryl Ford, vs. Los Angeles (10T)	June 17, 2003

## **FEWEST DEFENSIVE REBOUNDS**

Team	0	vs. Los Angeles (10T) at San Antonio (10T)	June 26, 2001 July 1, 2008
Individual	0	Many times	

## **MOST ASSISTS**

Team	4	vs. Los Angeles (10T)	June 17, 2003
Individual	2	Many times	

## **FEWEST ASSISTS**

Team	0	Many times	
Individual	0	Many times	

## **MOST PERSONAL FOULS**

Team	8	at San Antonio (10T)	July 1, 2008
Individual	3	Edwina Brown, vs. Los Angeles (10T) Deanna Nolan, at San Antonio (10T) Deanna Nolan, vs. Minnesota (10T)	June 26, 2001 July 1, 2008 June 20, 2008

## **FEWEST PERSONAL FOULS**

Team	1	Many times	
Individual	0	Many times	

## **MOST STEALS**

Team	3	vs. New York (10T) at San Antonio (10T)	September 14, 2004 July 1, 2008
Individual	2	Alexis Hornbuckle, at San Antonio (10T)	July 1, 2008

## **FEWEST STEALS**

Team	0	Many times	
Individual	0	Many times	

## **MOST TURNOVERS**

Team	4	Many times	
Individual	2	Kelly Santos, at Charlotte (20T) Astou Ndiaye-Diatta, at Seattle (10T) Plenette Pierson, at Connecticut (10T)	June 16, 2001 July 24, 2001 May 27, 2006

## **FEWEST TURNOVERS**

Team	0	Many times	
Individual	0	Many times	

## **MOST BLOCKED SHOTS**

Team	2	vs. Minnesota (10T)	June 20, 2008
Individual	1	Many times	

## **FEWEST BLOCKED SHOTS**

Team	0	Many times	
Individual	0	Many times	

*\*Statistics on these pages are through 2008 season. 2009 statistics are not included.*





# OPPONENTS TEAM HIGHS

## SINGLE SEASON HIGHS

Most Points . . . . .	2540	2007
Highest Scoring Average . . . . .	75.8	2000
Most Rebounds . . . . .	1089	2007
Most Offensive Rebounds . . . . .	390	2003
Most Defensive Rebounds . . . . .	780	2007
Most Assists . . . . .	546	2007
Most Steals . . . . .	309	2003
Most Turnovers . . . . .	572	2008
Most Blocked Shots . . . . .	148	2000

Most Field Goals . . . . .	911	2003
Most Field Goals Attempted . . . . .	2286	2003
Field Goal Percentage . . . . .	.462	2001
Most Free Throws . . . . .	565	2005
Most Free Throws Attempted . . . . .	754	2005
Free Throw Percentage . . . . .	.772	2004
Most Three-Point Field Goals . . . . .	215	2008
Most 3-Pt Field Goals Attempted . . . . .	616	2008
Three-Point Field Goal Percentage . . . . .	.374	2001

## SINGLE SEASON HIGHS

### MOST FIELD GOALS

Game	40	at Utah (20T)	July 6, 1999
Half	22	at Los Angeles (2nd)	August 16, 1998
Quarter	12	Many times	

### MOST FIELD GOALS ATTEMPTED

Game	87	at Utah (20T)	July 6, 1999
Half	44	Many times	
Quarter	24	at Houston (2nd)	June 2, 2007

### HIGHEST FIELD GOAL PERCENTAGE

Game	.611	at Cleveland (33/54)	June 16, 2000
------	------	----------------------	---------------

### MOST FREE THROWS

Game	35	at Orlando	August 18, 1999
Half	28	at Connecticut (2nd)	July 30, 2005
Quarter	14	at Indiana (3rd)	May 20, 2006

### MOST FREE THROWS ATTEMPTED

Game	47	at Orlando	August 18, 1999
Half	38	vs. Sacramento (2nd)	July 4, 1999
Quarter	16	at Indiana (3rd)	May 20, 2006
		at Connecticut (4th)	June 10, 2007

### HIGHEST FREE THROW PERCENTAGE

Game	1.000	Three times, last at Houston (9/9)	July 24, 2008
------	-------	---------------------------------------	---------------

### MOST THREE-POINT FIELD GOALS

Game	14	vs. Atlanta	June 29, 2008
Half	9	vs. Seattle (1st)	August 8, 2006
Quarter	7	at Minnesota (1st)	August 16, 2007

### MOST 3-POINT FIELD GOALS ATTEMPTED

Game	36	vs. Phoenix	July 8, 2007
Half	18	vs. Phoenix (1st) (2nd)	July 8, 2007
Quarter	12	vs. Washington (4th)	May 30, 2007

### MOST REBOUNDS

Game	54	at Utah (20T)	July 6, 1999
Half	26	Many times	
Quarter	16	at Atlanta (2nd)	May 23, 2008

### MOST OFFENSIVE REBOUNDS

Game	20	at Atlanta	May 23, 2008
Half	12	vs. Chicago (2nd)	August 10, 2006
		at Atlanta (1st)	May 23, 2008
Quarter	9	at Atlanta (2nd)	May 23, 2008

### MOST DEFENSIVE REBOUNDS

Game	40	at Utah (20T)	July 6, 1999
Half	20	at Washington (1st)	July 16, 1999
Quarter	12	at Minnesota (1st)	August 16, 2007

### MOST ASSISTS

Game	31	at Cleveland	June 16, 2000
Half	17	at Houston (2nd)	July 24, 2008
Quarter	10	Many times	

### MOST PERSONAL FOULS

Game	39	vs. Indiana	June 18, 2000
Half	22	vs. Washington (2nd)	May 30, 2007
Quarter	13	Many times	

### MOST STEALS

Game	20	at Indiana	July 6, 2003
Half	11	at Indiana (1st)	July 6, 2003
		vs. Houston (2nd)	July 15, 2004
Quarter	7	Many times	

### MOST TURNOVERS

Game	28	vs. Washington (20T)	July 10, 1999
		vs. Indiana	June 18, 2000
Half	19	vs. Indiana (1st)	May 21, 2008
Quarter	10	Many times	

### MOST BLOCKED SHOTS

Game	12	at Los Angeles	September 9, 2004
Half	10	at Orlando	July 19, 2000
Quarter	6	at Connecticut (1st)	June 30, 2006

# OPPONENTS TEAM HIGHS

## SINGLE SEASON LOWS

Fewest Points . . . . .	2078	1998
Lowest Defensive Average . . . . .	67.3	2005
Fewest Rebounds . . . . .	949	1998
Fewest Offensive Rebounds . . . . .	273	2005
Fewest Defensive Rebounds . . . . .	640	2000
Fewest Assists . . . . .	438	2001
Fewest Steals . . . . .	249	1998
Fewest Turnovers . . . . .	443	2002
Fewest Blocked Shots . . . . .	108	2006

## SINGLE SEASON LOWS

### FEWEST FIELD GOALS

Game 15	Three times, last at Chicago	August 4, 2006
Half 5	vs. Washington (1st)	August 21, 2005
Quarter 1	Many times	

### FEWEST FIELD GOALS ATTEMPTED

Game 43	at Charlotte vs. Indiana	August 23, 2005 August 25, 2005
Half 19	Many times	
Quarter 8	vs. Indiana (1st) at Chicago (2nd)	May 21, 2008 August 31, 2008

### LOWEST FIELD GOAL PERCENTAGE

Game .246	vs. Charlotte (16/65)	June 29, 1998
-----------	-----------------------	---------------

### FEWEST FREE THROWS

Game 0	vs. Washington	August 25, 2003
Half 0	Many times	
Quarter 0	Many times	

### FEWEST FREE THROWS ATTEMPTED

Game 1	vs. Washington	August 25, 2003
Half 0	Many times	
Quarter 0	Many times	

### LOWEST FREE THROW PERCENTAGE

Game .000	vs. Washington	August 25, 2003
-----------	----------------	-----------------

### FEWEST THREE-POINT FIELD GOALS

Game 0	Many times
Half 0	Many times
Quarter 0	Many times

### FEWEST 3-POINT FIELD GOALS ATTEMPTED

Game 1	Many times	
Half 0	vs. Miami (2nd) vs. Seattle (2nd)	July 13, 2001 June 8, 2005
Quarter 0	vs. Seattle (4th) at Chicago (4th)	August 8, 2006 August 31, 2008

Fewest Field Goals . . . . .	768	1998
Fewest Field Goals Attempted . . . . .	1837	2001
Field Goal Percentage . . . . .	388	2006
Fewest Free Throws . . . . .	412	2003
Fewest Free Throws Attempted . . . . .	556	2003
Free Throw Percentage . . . . .	713	1998
Fewest Three-Point Field Goals . . . . .	113	1998
Fewest 3-Pt Field Goals Attempted . . . . .	338	1999
Three-Point Field Goal Percentage. . . . .	298	2003

## FEWEST REBOUNDS

Game 15	vs. Indiana	August 25, 2005
Half 5	vs. Phoenix (2nd)	July 21, 2005
Quarter 0	vs. Chicago (2nd)	August 10, 2006

## FEWEST OFFENSIVE REBOUNDS

Game 1	vs. Indiana vs. New York	June 23, 2001 July 18, 2001
Half 0	at Phoenix (1st) vs. Orlando (1st)	August 14, 1998 June 17, 1999
Quarter 0	Many times	

## FEWEST DEFENSIVE REBOUNDS

Game 11	Many times	
Half 3	at Washington (2nd)	July 16, 1999
Quarter 0	vs. Chicago (2nd)	August 10, 2006

## FEWEST ASSISTS

Game 3	vs. Cleveland	July 28, 2001
Half 1	Many times	
Quarter 0	Many times	

## FEWEST STEALS

Game 1	Many times
Half 0	Many times
Quarter 0	Many times

## FEWEST BLOCKED SHOTS

Game 0	Many times
Half 0	Many times
Quarter 0	Many times

\* Statistics on these pages are through 2008 season. 2009 statistics are not included.





# OPPONENT INDIVIDUAL HIGHS

## SINGLE GAME OR PORTION

### MOST POINTS

Game	40	Katie Smith, vs. Minnesota	June 17, 2001
Half (1st)	21	Katie Smith, vs. Minnesota	June 17, 2001
Half (2nd)	24	Cappie Pondexter, at Phoenix	June 14, 2008
Quarter (1st)	14	Svetlana Abrosimova, at Minnesota	August 16, 2007
Quarter (2nd)	13	Cappie Pondexter, vs. Phoenix	July 6, 2006
Quarter (3rd)	15	DeLisha Milton Jones, at Washington	June 3, 2006
Quarter (4th)	17	Jia Perkins, vs. Chicago	July 16, 2008

### MOST FIELD GOALS

Game	13	Many times	
Half	9	Many times	
Quarter	6	DeLisha Milton-Jones, at Washington (2nd)	June 3, 2006
		Cappie Pondexter, vs. Phoenix (2nd)	July 6, 2006

### MOST FIELD GOALS ATTEMPTED

Game	24	Many times	
Half	15	Tari Phillips, at New York (2nd)	June 27, 2003
		Tangela Smith, at Sacramento (2nd)	August 15, 2003
Quarter	12	Tina Thompson, vs. Houston (3rd)	May 17, 2008

### MOST FREE THROWS

Game	15	Cappie Pondexter, at Phoenix	June 14, 2008
Half	11	Taj McWilliams-Franklin, at Connecticut (2nd)	July 15, 2005
		Cappie Pondexter, at Phoenix (2nd)	June 14, 2008
Quarter	7	Many times	

### MOST FREE THROWS ATTEMPTED

Game	17	Cappie Pondexter, at Phoenix	June 14, 2008
Half	12	Tamika Catchings, at Indiana (2nd)	July 15, 2005
		Taj McWilliams-Franklin, at Connecticut (2nd)	July 30, 2005
Quarter	9	Tamika Catchings, vs. Indiana (4th)	June 6, 2007

### MOST THREE-POINT FIELD GOALS

Game	6	Many times	
Half	6	Sue Bird, vs. Seattle (1st)	August 8, 2006
Quarter	3	Many times	

### MOST THREE-POINT FIELD GOALS ATTEMPTED

Game	12	Betty Lennox, vs. Atlanta	June 29, 2008
		Roneeka hodes, at Houston	July 24, 2008
Half	9	Sue Bird, vs. Seattle (1st)	August 8, 2006
Quarter	7	Jia Perkins, vs. Chicago (4th)	July 16, 2008

# OPPONENT INDIVIDUAL HIGHS

## **MOST REBOUNDS**

Game	18	Ericka DeSouza, at Atlanta	May 23, 2008
Half	11	Ericka DeSouza, at Atlanta (1st)	May 23, 2008
Quarter	11	Ericka DeSouza, at Atlanta (2nd)	May 23, 2008

## **MOST OFFENSIVE REBOUNDS**

Game	9	Ericka DeSouza, at Atlanta (1st)	May 23, 2008
------	---	----------------------------------	--------------

## **MOST DEFENSIVE REBOUNDS**

Game	13	Chamique Holdsclaw, vs. Washington (20T)	July 10, 1999
		Tamika Catchings, at Indiana	June 29, 2006

## **MOST ASSISTS**

Game	13	Lindsay Whalen, vs. Connecticut	June 27, 2004
Half	8	Lindsay Whalen, vs. Connecticut (2nd)	June 27, 2004
		Shannon Johnson, at Houston (2nd)	July 24, 2008
Quarter	6	Shannon Johnson, at Houston (3rd)	July 24, 2008

## **MOST STEALS**

Game	7	Yolanda Griffith, vs. Sacramento	June 3, 2000
		Alana Beard, at Washington	July 28, 2004
Half	6	Diana Taurasi, vs. Phoenix (1st)	July 8, 2007
Quarter	5	Diana Taurasi, vs. Phoenix (1st)	July 8, 2007

## **MOST TURNOVERS**

Game	7	Many times	
------	---	------------	--

## **MOST BLOCKED SHOTS**

Game	10	Lisa Leslie, at Los Angeles	September 9, 2004
------	----	-----------------------------	-------------------

*\*Statistics on these pages are through 2008 season. 2009 statistics are not included.*





# OPPONENT OVERTIME

## MOST POINTS

Team	15	vs. Los Angeles (10T)	June 26, 2001
Individual	10	Becky Hammon, at San Antonio (10T)	July 1, 2008

## FEWEST POINTS

Team	2	vs. Los Angeles (10T)	June 17, 2003
Individual	0	Many times	

## MOST FIELD GOALS

Team	5	at Charlotte (20T)	August 6, 2005
Individual	3	Sheri Sam, at Charlotte (20T)	August 6, 2005

## FEWEST FIELD GOALS

Team	0	vs. Los Angeles (10T)	June 17, 2003
Individual	0	Many times	

## MOST FIELD GOALS ATTEMPTED

Team	11	at Utah (10T)	July 6, 1999
Individual	6	Svetlana Abrosimova, at Minnesota (10T)	August 23, 2003

## FEWEST FIELD GOALS ATTEMPTED

Team	3	at San Antonio (10T)	July 1, 2008
Individual	0	Many times	

## MOST FREE THROWS

Team	8	vs. Los Angeles (10T)	June 26, 2001
		at San Antonio (10T)	July 1, 2008
Individual	6	Becky Hammon, at San Antonio (10T)	July 1, 2008

## FEWEST FREE THROWS

Team	0	Many times	
Individual	0	Many times	

## MOST FREE THROWS ATTEMPTED

Team	11	vs. Minnesota (10T)	June 20, 2008
Individual	6	Keisha Anderson, at Charlotte (10T)	June 16, 2001
		Becky Hammon, at San Antonio (10T)	July 1, 2008

## FEWEST FREE THROWS ATTEMPTED

Team	0	Many times	
Individual	0	Many times	

## MOST THREE-POINT FIELD GOALS

Team	2	vs. New York (10T)	June 3, 2005
Individual	1	Many times	

## FEWEST THREE-POINT FIELD GOALS

Team	0	Many times	
Individual	0	Many times	

## MOST THREE-POINT FIELD GOALS ATTEMPTED

Team	4	at Portland (10T)	July 22, 2001
		vs. New York (10T)	June 3, 2005
Individual	2	Many times	

## FEWEST THREE-POINT FIELD GOALS ATTEMPTED

Team	0	Many times	
Individual	0	Many times	

## MOST REBOUNDS

Team	8	at Utah (10T)	July 6, 1999
Individual	4	Margo Dydek, at Utah (20T)	July 6, 1999

# OPPONENT OVERTIME

## FEWEST REBOUNDS

Team	0	vs. Minnesota (10T)	August 11, 2005
Individual	0	Many times	

## MOST OFFENSIVE REBOUNDS

Team	4	at Utah (10T)	July 6, 1999
Individual	2	Janel McCarville, vs. New York (10T)	July 6, 2007
		Shameka Christon, vs. New York (10T)	July 18, 2007

## FEWEST OFFENSIVE REBOUNDS

Team	0	Many times	
Individual	0	Many times	

## MOST DEFENSIVE REBOUNDS

Team	6	at Utah (20T)	July 6, 1999
Individual	4	Margo Dydek, at Utah (20T)	July 6, 1999

## FEWEST DEFENSIVE REBOUNDS

Team	0	vs. Minnesota (10T)	August 11, 2005
Individual	0	Many times	

## MOST ASSISTS

Team	4	vs. New York (10T)	July 6, 2007
Individual	2	Many times	

## FEWEST ASSISTS

Team	0	Many times	
Individual	0	Many times	

## MOST PERSONAL FOULS

Team	8	vs. New York (10T)	July 18, 2007
		vs. Minnesota (10T)	June 20, 2008
Individual	3	Shameka Christon, vs. New York (10T)	June 3, 2005

## FEWEST PERSONAL FOULS

Team	0	at Seattle (10T)	July 24, 2001
		at Connecticut (10T)	June 25, 2004
Individual	0	Many times	

## MOST STEALS

Team	3	at Charlotte (20T)	June 16, 2001
Individual	2	Nykesha Sales, at Connecticut (10T)	June 25, 2004

## FEWEST STEALS

Team	0	Many times	
Individual	0	Many times	

## MOST TURNOVERS

Team	4	vs. New York (10T)	September 14, 2004
Individual	2	Elena Baranova, vs. New York (10T)	September 14, 2004
		Nykesha Sales, at Connecticut (10T)	June 25, 2004

## FEWEST TURNOVERS

Team	0	Many times	
Individual	0	Many times	

## MOST BLOCKED SHOTS

Team	2	at Utah (20T)	July 6, 1999
		vs. New York (10T)	August 10, 2003
Individual	1	Many times	

## FEWEST BLOCKED SHOTS

Team	0	Many times	
------	---	------------	--

\* Statistics on these pages are through 2008 season. 2009 statistics are not included.





# YEAY-BY-YEAR LEADERS

## GAMES STARTED

2009	McWilliams	34
2008	Nolan, Smith	34
2007	Nolan, Smith	34
2006	Cash, Nolan, Riley, Smith	34
2005	Nolan, Ford, Riley	33
2004	Nolan, Riley	34
2003	Riley	34
2002	Cash, Nolan, Ndiaye-Diatta	32
2001	Tornikidou	32
2000	Ndiaye-Diatta, Tornikidou	32
1999	Brondello	32
1998	Brown, Brcaninovic	30

## GAMES PLAYED

2009	McWilliams	34
2008	Nolan, Smith, Hornbuckle	34
2007	Feenstra, Nolan, Smith	34
2006	Braxton, Cash, Holland-Corn, Nolan, Pierson, Riley, Smith	34
2005	Farris	34
2004	Nolan, Riley	34
2003	Farris, Holland-Corn, Lambert, Riley	34
2002	Cash, Ndiaye-Diatta, Nolan, Walker, Farris	32
2001	Brown, Ndiaye-Diatta, Canty, Tornikidou	32
2000	Brown, Ndiaye-Diatta, Palmer, Tornikidou	32
1999	Brondello, Boyd	32
1998	Brondello, Brcaninovic, Brown, Boyd, Sporn	30

## TOTAL POINTS

2009	Nolan	559
2008	Nolan	538
2007	Nolan	553
2006	Nolan	468
2005	Nolan	524
2004	Cash	526
2003	Cash	548
2002	Cash	474
2001	Ndiaye-Diatta	376
2000	Palmer	441
1999	Brondello	424
1998	Brondello	426

## SCORING AVERAGE

2009	Nolan	16.9
2008	Nolan	15.8
2007	Nolan	16.3
2006	Ford	13.8
2005	Nolan	15.9
2004	Cash	16.4
2003	Cash	16.6
2002	Cash	14.8
2001	Ndiaye-Diatta	11.8
2000	Palmer	13.8
1999	Brondello	13.3
1998	Brondello	14.2

## MINUTES PLAYED

2009	Nolan	1,113
2008	Smith	1,152
2007	Nolan	1,175
2006	Smith	1,140
2005	Nolan	1,213
2004	Nolan	1,138
2003	Cash	1,097
2002	Cash	1,079
2001	Ndiaye-Diatta	913
2000	Palmer	914
1999	Brondello	1,002
1998	Brondello	993

## FIELD GOALS MADE

2009	Nolan	214
2008	Nolan	216
2007	Nolan	221
2006	Nolan	172
2005	Nolan	184
2004	Cash	180
2003	Cash	195
2002	Cash	144
2001	Ndiaye-Diatta	156
2000	Palmer	167
1999	Brondello	152
1998	Brondello	157

## FIELD GOALS ATTEMPTED

2009	Nolan	525
2008	Nolan	465
2007	Nolan	480
2006	Nolan	425
2005	Nolan	462
2004	Cash	384
2003	Cash	430
2002	Cash	353
2001	Ndiaye-Diatta	341
2000	Palmer	373
1999	Brondello	347
1998	Brondello	367

## FIELD GOAL PERCENTAGE (MIN. 100 ATT)

2009	Braxton	52.7
2008	Humphrey	50.0
2007	Feenstra	52.7
2006	Ford	49.8
2005	Braxton	46.2
2004	Cash	46.9
2003	Riley	49.8
2002	Ndiaye-Diatta	46.7
2001	Ndiaye-Diatta	45.1
2000	Ndiaye-Diatta	47.4
1999	Azzi	51.4
1998	Mujanovic	52.0

## Free Throws Made

2009	Zellous	155
2008	Smith	110
2007	Smith	133
2006	Ford	129
2005	Nolan	128
2004	Cash	158
2003	Cash	146
2002	Cash	173
2001	Tornikidou	63
2000	Palmer	95
1999	Canty	94
1998	Brondello	96

## Free Throws Attempted

2009	Zellous	181
2008	Smith	124
2007	Smith	157
2006	Ford	199
2005	Nolan	160
2004	Cash	219
2003	Cash	214
2002	Cash	227
2001	Ndiaye-Diatta	76
2000	Palmer	135
1999	Canty	136
1998	Brown	114



# YEAR-BY-YEAR LEADERS

## FREE THROW PERCENTAGE (MIN 60 ATT)

2009	Smith	91.8
2008	Smith	88.7
2007	Smith	84.7
2006	Smith	91.2
2005	Nolan, Riley, Lambert	80.0
2004	Riley	81.6
2003	Nolan	79.2
2002	Cash	76.2
2001	Tornikidou	88.7
2000	Tornikidou	91.4
1999	Brondello	84.7
1998	Brondello	92.3

## THREE-POINTERS MADE

2009	Smith	57
2008	Smith	76
2007	Smith	61
2006	Smith	59
2005	Nolan	28
2004	Nolan	33
2003	Holland-Corn	50
2002	Nolan	42
2001	Cross, Kingi	33
2000	Neves	28
1999	Brondello	37
1998	Hlede	29

## THREE-POINTERS ATTEMPTED

2009	Smith	132
2008	Smith	211
2007	Smith	196
2006	Smith	161
2005	Nolan	90
2004	Nolan	114
2003	Holland-Corn	124
2002	Nolan	114
2001	Cross, Kingi	88
2000	Neves	92
1999	Brondello	76
1998	Hlede	74

## THREE-POINT PERCENTAGE (MIN 40 ATT)

2009	Smith	43.2
2008	Nolan	37.4
2007	Latta	44.9
2006	Smith	36.6
2005	Jones	48.6
2004	Nolan	28.9
2003	Nolan	41.2
2002	Nolan	36.8
2001	Tornikidou	44.9
2000	DeForge	32.1
1999	Azzi	51.7
1998	Hlede	39.2

## REBOUNDS

2009	McWilliams	225
2008	Ford	208
2007	Pierson	197
2006	Ford	363
2005	Ford	322
2004	Ford	297
2003	Ford	334
2002	Cash	222
2001	Ndiaye-Diatta	171
2000	Palmer	219
1999	Whiting-Raymond	207
1998	Brown	301

## ASSISTS

2009	Nolan	116
2008	Nolan	150
2007	Nolan	132
2006	Nolan	124
2005	Nolan	121
2004	Cash	135
2003	Powell	129
2002	Cash	86
2001	Brown	87
2000	Canty, Tornikidou	82
1999	Azzi	106
1998	Brondello	98

## PERSONAL FOULS

2009	Zellous	111
2008	Pierson	99
2007	Pierson	110
2006	Ford	114
2005	Ford	143
2004	Riley	121
2003	Riley	128
2002	Cash	85
2001	Brown	83
2000	Palmer	112
1999	Azzi	103
1998	Brown	105

## STEALS

2009	Nolan	44
2008	Hornbuckle	79
2007	Nolan	49
2006	Nolan	49
2005	Nolan	55
2004	Nolan	66
2003	Powell	45
2002	Cash	37
2001	Brown	33
2000	Canty	49
1999	Whiting-Raymond	40
1998	Brown	51

## TURNOVERS

2009	Zellous	77
2008	Smith	80
2007	Nolan	82
2006	Cash	88
2005	Nolan	100
2004	Nolan	90
2003	Cash	108
2002	Cash	100
2001	Ndiaye-Diatta	73
2000	Tornikidou, Brown	68
1999	Brondello	75
1998	Hlede	88

## BLOCKED SHOTS


2009	Braxton	18
2008	Pierson	34
2007	Feenstra	25
2006	Riley	49
2005	Ford, Riley	46
2004	Riley	53
2003	Riley	58
2002	Walker	34
2001	Ndiaye-Diatta	28
2000	Ndiaye-Diatta	22
1999	Whiting-Raymond	31
1998	Mujanovic	26





# YEAR-BY-YEAR COMPARISON

	2009	2008	2007	2006	2005	2004	2003	2002	2001	2000	1999	1998
<b>RECORD</b>	18-16	22-12	24-10	23-11	16-18	17-17	25-9	9-23	10-22	14-18	15-17	17-13
<b>HOME RECORD</b>	11-6	14-3	12-5	14-3	12-5	8-9	13-4	7-9	6-10	8-8	7-9	12-4
<b>ROAD RECORD</b>	7-10	8-9	12-5	9-8	4-13	9-8	12-5	2-14	4-12	6-10	8-8	5-9
<b>VS. EAST</b>	12-12	16-4	14-6	14-6	11-9	11-9	18-6	6-15	7-14	10-11	12-8	9-3
<b>VS. WEST</b>	6-4	6-8	10-4	9-5	5-9	6-8	7-3	3-8	3-8	4-7	3-9	8-10
<b>OVERTIME</b>	3-4	1-2	1-1	1-0	2-2	1-1	4-0	0-2	3-2	0-1	0-2	0-0
<b>Average Points For/Against</b>	78.0/77.8	78.6/74.2	79.3/74.7	74.3/70.1	66.1/67.3	69.6/70.0	75.1/70.4	66.1/70.8	65.7/70.9	72.8/75.8	70.0/72.0	69.6/69.3
<b>Average Rebounds For/Against</b>	36.1/32.4	36.7/31.9	38.6/32.0	37.8/31.9	35.7/29.9	34.4/31.0	36.2/31.3	33.7/30.7	29.5/30.7	30.8/30.3	31.1/33.2	35.9/31.6
<b>Average Assists For/Against</b>	16.9/15.4	17.8/15.3	16.6/16.1	16.8/13.9	14.0/13.9	16.6/15.1	16.0/14.8	14.9/14.5	14.7/13.7	15.7/16.0	14.5/16.1	14.4/14.8
<b>Average Steals For/Against</b>	7.7/8.2	8.18/6.74	6.68/8.12	6.26/8.09	7.12/8.00	8.15/8.50	7.74/9.09	6.28/8.66	7.03/8.19	8.13/8.88	7.4/8.2	6.6/8.3
<b>Average Turnovers For/Against</b>	16.1/15.6	14.6/16.8	16.59/15.56	15.8/14.9	16.8/15.3	15.1/14.6	17.9/14.6	16.9/13.8	15.6/15.1	16.6/17.0	15.1/16.6	16.3/14.9
<b>Average Blocks For/Against</b>	2.9/3.2	3.47/3.50	3.44/3.44	4.03/3.15	4.56/4.00	4.35/3.85	4.65/3.79	4.13/4.34	2.56/3.41	2.75/4.63	3.0/4.2	2.7/3.8
<b>FG Percentage For/Against</b>	430/410	424/405	430/396	414/388	403/403	417/410	450/399	399/417	404/462	438/460	401/437	411/411
<b>FT Percentage For/Against</b>	748/777	747/761	758/762	741/754	658/749	702/772	707/741	725/767	760/765	742/736	702/719	702/713
<b>3-Pt. FG Percentage For/Against</b>	351/340	353/349	357/333	329/312	321/340	297/358	387/298	302/327	353/374	278/366	360/337	323/301
<b>Starter Scoring</b>	N/A	51.1	69.8	55.9	45.5	56.0	56.8	48.8	44.1	49.3	47.1	55.7
<b>Bench Scoring</b>	N/A	27.5	30.3	18.4	20.6	13.6	18.3	17.2	21.6	23.6	22.9	13.9
<b>Games Decided by 3 Points or Less</b>	3-4	2-3	3-1	1-1	3-4	1-5	6-2	3-3	4-4	4-2	3-1	3-4
<b>Games Decided by 10 Points or More</b>	12-7	14-6	8-4	13-6	5-6	7-7	12-5	4-12	4-8	5-12	4-11	9-6



**SHOCK OPPONENTS**



# 2009 WNBA STANDINGS

## EASTERN CONFERENCE

	W	L	PCT	GB	HOME	ROAD
Indiana	22	12	.647	-	14-3	8-9
Atlanta	18	16	.529	4	12-5	6-11
Detroit	18	16	.529	4	11-6	7-10
Chicago	16	18	.471	6	12-5	4-13
Connecticut	16	18	.471	6	12-5	4-13
Washington	16	18	.471	6	11-6	5-12
New York	13	21	.382	9	8-9	5-12

## WESTERN CONFERENCE

	W	L	PCT	GB	HOME	ROAD
Phoenix	23	11	.676	-	12-5	11-6
Seattle	20	14	.588	3	13-4	7-10
Los Angeles	18	16	.529	5	11-6	7-10
San Antonio	15	19	.441	8	10-7	5-12
Minnesota	14	20	.412	9	9-8	5-12
Sacramento	12	22	.353	11	7-10	5-12

## 2009 WNBA PLAYOFF RESULTS

### FIRST ROUND

#### Phoenix defeats San Antonio 2-1

- Game 1: San Antonio 92, Phoenix 91
- Game 2: Phoenix 106, San Antonio 78
- Game 3: Phoenix 100, San Antonio 92

#### Los Angeles defeats Seattle 2-1

- Game 1: Los Angeles 70, Seattle 63
- Game 2: Seattle 75, Los Angeles 74
- Game 3: Los Angeles 75, Seattle 64

#### Indiana defeats Washington 2-0

- Game 1: Indiana 88, Washington 79
- Game 2: Indiana 81, Washington 74

#### Detroit defeats Atlanta 2-0

- Game 1: Detroit 94, Atlanta 89
- Game 2: Detroit 94, Atlanta 79

### CONFERENCE FINALS

#### Phoenix defeats Los Angeles 2-1

- Game 1: Phoenix 103, Los Angeles 94
- Game 2: Los Angeles 87, Phoenix 76
- Game 3: Phoenix 85, Los Angeles 74

#### Indiana defeats Detroit 2-1

- Game 1: Detroit 72, Indiana 56
- Game 2: Indiana 79, Detroit 75
- Game 3: Indiana 72, Detroit 67

### FINALS

#### Phoenix defeats Indiana 3-2

- Game 1: Phoenix 120, Indiana 116 (OT)
- Game 2: Indiana 93, Phoenix 84
- Game 3: Indiana 86, Phoenix 85
- Game 4: Phoenix 90, Indiana 77
- Game 5: Phoenix 94, Indiana 86

# 2009 WNBA HONOR ROLL

## 2009 ALL-WNBA FIRST TEAM

PLAYER	TEAM	POSITION	POINTS
Diana Taurasi	Phoenix Mercury	Forward	201
Tamika Catchings	Indiana Fever	Forward	167
Lauren Jackson	Seattle Storm	Forward/Center	179
Becky Hammon	San Antonio Silver Stars	Guard	169
Cappie Pondexter	Phoenix Mercury	Guard	151

## 2009 ALL-WNBA SECOND TEAM

PLAYER	TEAM	POSITION	POINTS
Candace Parker	Los Angeles Sparks	Guard/Forward	100
Sophia Young	San Antonio Silver Stars	Forward	72
Lisa Leslie	Los Angeles Sparks	Center	69
Katie Douglas	Indiana Fever	Guard	138
Deanna Nolan	Detroit Shock	Guard	75

**MOST VALUABLE PLAYER PRESENTED BY KIA MOTORS:** Diana Taurasi (Phoenix Mercury)

**ADIDAS ROOKIE OF THE YEAR :** Angel McCoughtry (Atlanta Dream)

**DEFENSIVE PLAYER OF THE YEAR PRESENTED BY KIA MOTORS:** Tamika Catchings (Indiana Fever)

**SIXTH WOMAN OF THE YEAR PRESENTED BY KIA MOTORS:** DeWanna Bonner (Phoenix Mercury)

**COACH OF THE YEAR:** Marynell Meadors (Atlanta Dream)

**KIM PERROT SPORTSMANSHIP AWARD:** Kara Lawson (Sacramento Monarchs)

**MOST IMPROVED PLAYER PRESENTED BY KIA MOTORS:** Crystal Langhorne (Washington Mystics)

## WNBA PEAK PERFORMERS

**SCORING:** Diana Taurasi (Phoenix Mercury)

**REBOUNDING:** Candace Parker (Los Angeles Sparks)

**ASSISTS:** Sue Bird (Seattle Storm)

## 2009 ALL-DEFENSIVE FIRST TEAM

PLAYER	TEAM	POSITION	POINTS
Tamika Catchings	Indiana Fever	Forward	24
Lauren Jackson	Seattle Storm	Forward/Center	12
Nicky Anosike	Minnesota Lynx	Center/Forward	13
Tanisha Wright	Seattle Storm	Guard	10
Tully Bevilacqua	Indiana Fever	Guard	9

## 2009 ALL-DEFENSIVE SECOND TEAM

PLAYER	TEAM	POSITION	POINTS
Sancho Lyttle	Atlanta Dream	Forward	9
Angel McCoughtry	Atlanta Dream	Forward	9
Lisa Leslie	Los Angeles Sparks	Center	10
Candace Parker	Los Angeles Sparks	Guard/Forward	8
Alana Beard	Washington Mystics	Guard	8
Deanna Nolan	Detroit Shock	Guard	8

## 2009 ADIDAS ALL-ROOKIE TEAM

PLAYER	TEAM	POSITION	POINTS
Angel McCoughtry	Atlanta Dream	Forward	12
DeWanna Bonner	Phoenix Mercury	Guard/Forward	12
Shavonte Zellous	Detroit Shock	Guard	11
Renee Montgomery	Minnesota Lynx	Guard	11
Marissa Coleman	Washington Mystics	Guard	6





# WNBA STATS

## TEAMS' STATISTICS

TEAM	G	- FIELD GOALS -			- 3PT FG'S -			- FREE THROWS -			- REBOUNDS -			- MISCELLANEOUS -					- SCORING -		
		MADE	ATT.	PCT.	MADE	ATT.	PCT.	MADE	ATT.	PCT.	OFF.	DEF.	TOT.	AST	PF	DQ	STL	TO	BLK	PTS	AVG.
Phoe.	34	1128	2454	.460	257	665	.386	643	752	.855	284	906	1190	625	740	6	225	500	181	3156	92.8
Atl.	34	1089	2428	.449	114	374	.305	569	755	.754	404	855	1259	547	741	5	329	590	121	2861	84.1
Minn.	34	946	2257	.420	242	695	.348	591	766	.772	325	762	1087	509	693	4	301	513	128	2731	80.3
Det.	34	980	2277	.430	153	436	.351	539	721	.748	373	853	1226	575	766	9	261	546	97	2652	78.0
Conn.	34	966	2381	.406	202	639	.316	517	692	.747	358	826	1184	608	677	6	250	453	130	2651	78.0
S.A.	34	936	2190	.427	256	739	.346	487	626	.778	281	768	1049	598	596	5	257	509	116	2615	76.9
Sac.	34	946	2194	.431	132	389	.339	586	744	.788	391	763	1154	540	645	2	289	584	98	2610	76.8
Ind.	34	890	2212	.402	213	637	.334	613	746	.822	342	780	1122	527	692	6	373	531	117	2606	76.6
Wash.	34	933	2205	.423	139	426	.326	580	827	.701	388	803	1191	453	725	6	314	607	118	2585	76.0
Chi.	34	930	2136	.435	186	471	.395	527	693	.760	307	776	1083	532	605	1	249	532	138	2573	75.7
Sea.	34	909	2116	.430	171	486	.352	555	707	.785	316	788	1104	536	710	10	276	555	150	2544	74.8
L.A.	34	973	2264	.430	152	512	.297	435	550	.791	365	883	1248	587	583	4	217	568	166	2533	74.5
N.Y.	34	900	2168	.415	254	710	.358	458	582	.787	280	802	1082	526	637	3	276	543	121	2512	73.9

## OPPONENTS STATISTICS

TEAM	MADE	ATT.	PCT.	- 3PT FG'S -			- FREE THROWS -			- REBOUNDS -			- MISCELLANEOUS -					- SCORING -			
				MADE	ATT.	PCT.	MADE	ATT.	PCT.	OFF.	DEF.	TOT.	AST	PF	DQ	STL	TO	BLK	PTS	AVG. DIFF.	
Sea.	882	2150	.410	202	585	.345	510	671	.760	332	746	1078	517	672	7	275	555	131	2476	72.8	+2.0
L.A.	903	2262	.399	213	636	.335	479	623	.769	320	730	1050	516	622	6	300	463	115	2498	73.5	+1.0
Ind.	909	2118	.429	154	483	.319	529	692	.764	318	849	1167	498	700	8	271	638	116	2501	73.6	+3.1
N.Y.	906	2157	.420	192	554	.347	531	673	.789	333	869	1202	482	590	7	269	548	124	2535	74.6	-0.7
Wash.	945	2184	.433	162	478	.339	570	755	.755	322	789	1111	524	778	5	315	576	156	2622	77.1	-1.1
Det.	902	2201	.410	208	611	.340	632	813	.777	320	781	1101	524	716	7	279	531	110	2644	77.8	+0.2
Conn.	953	2236	.426	157	488	.322	591	746	.792	329	945	1274	525	684	7	248	549	125	2654	78.1	-0.1
S.A.	1000	2279	.439	173	499	.347	488	620	.787	364	824	1188	529	643	2	268	502	120	2661	78.3	-1.4
Sac.	994	2221	.448	223	604	.369	479	586	.817	326	702	1028	627	704	5	262	576	147	2690	79.1	-2.4
Chi.	1004	2269	.442	206	593	.347	479	613	.781	359	797	1156	610	636	4	273	489	121	2693	79.2	-3.5
Atl.	996	2363	.421	181	530	.342	624	807	.773	353	821	1174	615	700	4	347	601	133	2797	82.3	+1.9
Minn.	1041	2260	.461	195	510	.382	550	711	.774	317	848	1165	589	694	3	250	543	140	2827	83.1	-2.8
Phoe.	1094	2582	.424	205	608	.337	638	851	.750	421	864	1285	607	671	2	260	460	143	3031	89.1	+3.7

## TEAMS' STATISTICS

TEAM	G	- FIELD GOALS -			- 3PT FG'S -			- FREE THROWS -			- REBOUNDS -			- MISCELLANEOUS -					PTS	
		MADE	ATT.	PCT.	MADE	ATT.	PCT.	MADE	ATT.	PCT.	OFF.	DEF.	TOT.	AST	PF	DQ	STL	TO		BLK
Atl.	34	32.03	71.41	.449	3.35	11.00	.305	16.74	22.21	.754	11.88	25.15	37.03	16.09	21.79	0.15	9.68	17.35	3.56	84.1
Chi.	34	27.35	62.82	.435	5.47	13.85	.395	15.50	20.38	.760	9.03	22.82	31.85	15.65	17.79	0.03	7.32	15.65	4.06	75.7
Conn.	34	28.41	70.03	.406	5.94	18.79	.316	15.21	20.35	.747	10.53	24.29	34.82	17.88	19.91	0.18	7.35	13.32	3.82	78.0
Det.	34	28.82	66.97	.430	4.50	12.82	.351	15.85	21.21	.748	10.97	25.09	36.06	16.91	22.53	0.26	7.68	16.06	2.85	78.0
Ind.	34	26.18	65.06	.402	6.26	18.74	.334	18.03	21.94	.822	10.06	22.94	33.00	15.50	20.35	0.18	10.97	15.62	3.44	76.6
L.A.	34	28.62	66.59	.430	4.47	15.06	.297	12.79	16.18	.791	10.74	25.97	36.71	17.26	17.15	0.12	6.38	16.71	4.88	74.5
Minn.	34	27.91	66.38	.420	7.12	20.44	.348	17.38	22.53	.772	9.56	22.41	31.97	14.97	20.38	0.12	8.85	15.09	3.76	80.3
N.Y.	34	26.47	63.76	.415	7.47	20.88	.358	13.47	17.12	.787	8.24	23.59	31.82	15.47	18.74	0.09	8.12	15.97	3.56	73.9
Phoe.	34	33.18	72.18	.460	7.56	19.56	.386	18.91	22.12	.855	8.35	26.65	35.00	18.38	21.76	0.18	6.62	14.71	5.32	92.8
Sac.	34	27.82	64.53	.431	3.88	11.44	.339	17.24	21.88	.788	11.50	22.44	33.94	15.88	18.97	0.06	8.50	17.18	2.88	76.8
S.A.	34	27.53	64.41	.427	7.53	21.74	.346	14.32	18.41	.778	8.26	22.59	30.85	17.59	17.53	0.15	7.56	14.97	3.41	76.9
Sea.	34	26.74	62.24	.430	5.03	14.29	.352	16.32	20.79	.785	9.29	23.18	32.47	15.76	20.88	0.29	8.12	16.32	4.41	74.8
Wash.	34	27.44	64.85	.423	4.09	12.53	.326	17.06	24.32	.701	11.41	23.62	35.03	13.32	21.32	0.18	9.24	17.85	3.47	76.0

# WNBA STATS

## OPPONENT STATISTICS

TEAM	- FIELD GOALS -			- 3PT FG'S -		- FREE THROWS -		- REBOUNDS -		- MISCELLANEOUS -										
	G	MADE	ATT.	PCT.	MADE	ATT.	PCT.	MADE	ATT.	PCT.	OFF.	DEF.	TOT.	AST	PF	DQ	STL	TO	BLK	PTS
Atl.	34	29.29	69.50	.421	5.32	15.59	.342	18.35	23.74	.773	10.38	24.15	34.53	18.09	20.59	0.12	10.21	17.68	3.91	82.3
Chi.	34	29.53	66.74	.442	6.06	17.44	.347	14.09	18.03	.781	10.56	23.44	34.00	17.94	18.71	0.12	8.03	14.38	3.56	79.2
Conn.	34	28.03	65.76	.426	4.62	14.35	.322	17.38	21.94	.792	9.68	27.79	37.47	15.44	20.12	0.21	7.29	16.15	3.68	78.1
Det.	34	26.53	64.74	.410	6.12	17.97	.340	18.59	23.91	.777	9.41	22.97	32.38	15.41	21.06	0.21	8.21	15.62	3.24	77.8
Ind.	34	26.74	62.29	.429	4.53	14.21	.319	15.56	20.35	.764	9.35	24.97	34.32	14.65	20.59	0.24	7.97	18.76	3.41	73.6
L.A.	34	26.56	66.53	.399	6.26	18.71	.335	14.09	18.32	.769	9.41	21.47	30.88	15.18	18.29	0.18	8.82	13.62	3.38	73.5
Minn.	34	30.62	66.47	.461	5.74	15.00	.382	16.18	20.91	.774	9.32	24.94	34.26	17.32	20.41	0.09	7.35	15.97	4.12	83.1
N.Y.	34	26.65	63.44	.420	5.65	16.29	.347	15.62	19.79	.789	9.79	25.56	35.35	14.18	17.35	0.21	7.91	16.12	3.65	74.6
Phoe.	34	32.18	75.94	.424	6.03	17.88	.337	18.76	25.03	.750	12.38	25.41	37.79	17.85	19.74	0.06	7.65	13.53	4.21	89.1
Sac.	34	29.24	65.32	.448	6.56	17.76	.369	14.09	17.24	.817	9.59	20.65	30.24	18.44	20.71	0.15	7.71	16.94	4.32	79.1
S.A.	34	29.41	67.03	.439	5.09	14.68	.347	14.35	18.24	.787	10.71	24.24	34.94	15.56	18.91	0.06	7.88	14.76	3.53	78.3
Sea.	34	25.94	63.24	.410	5.94	17.21	.345	15.00	19.74	.760	9.76	21.94	31.71	15.21	19.76	0.21	8.09	16.32	3.85	72.8
Wash.	34	27.79	64.24	.433	4.76	14.06	.339	16.76	22.21	.755	9.47	23.21	32.68	15.41	22.88	0.15	9.26	16.94	4.59	77.1
ONE TEAM		28.35	66.25	.428	5.59	16.24	.344	16.06	20.73	.775	9.99	23.90	33.89	16.21	19.93	0.15	8.18	15.91	3.80	78.3
BOTH TEAMS		56.69	132.50	.428	11.18	32.48	.344	32.13	41.45	.775	19.97	47.81	67.78	32.41	39.86	0.30	16.37	31.81	7.61	156.7

## TEAMS' STATISTICS, RANK WITHIN LEAGUE

	ATL	CHI	CT	DET	IND	LA	MIN	NY	PHO	SAC	SA	SEA	WAS
Points/game	2	10	5	4	8	12	3	13	1	7	6	11	9
FG pct.	2	3	12	5	13	6	10	11	1	4	8	7	9
FT pct.	10	9	12	11	2	3	8	5	1	4	7	6	13
3-pt FG pct.	12	1	11	5	9	13	6	3	2	8	7	4	10
Off. Reb./gm	1	10	6	4	7	5	8	13	11	2	12	9	3
Def. Reb./gm	3	10	5	4	9	2	13	7	1	12	11	8	6
Rebounds/game	1	11	6	3	8	2	10	12	5	7	13	9	4
Assists/game	6	9	2	5	10	4	12	11	1	7	3	8	13
Steals/game	2	11	10	8	1	13	4	6t	12	5	9	6t	3
Turnovers/gm	12	6	1	8	5	10	4	7	2	11	3	9	13
Blocks/gm	7t	4	5	13	10	2	6	7t	1	12	11	3	9
Pers.Fouls/gm	12	3	6	13	7	1	8	4	11	5	2	9	10
DQ/game	6t	1	8t	12	8t	4t	4t	3	8t	2	6t	13	8t

## OPPONENTS' STATISTICS, RANK WITHIN LEAGUE

	ATL	CHI	CT	DET	IND	LA	MIN	NY	PHO	SAC	SA	SEA	WAS
Points/game	11	10	7	6	3	2	12	4	13	9	8	1	5
FG pct.	5	11	7	2	8	1	13	4	6	12	10	3	9
FT pct.	6	9	12	8	4	5	7	11	1	13	10	3	2
3-pt FG pct.	7	11	2	6	1	3	13	9	4	12	10	8	5
Off. Reb./gm	10	11	7	3t	2	3t	1	9	13	6	12	8	5
Def. Reb./gm	7	6	13	4	10	2	9	12	11	1	8	3	5
Rebounds/game	9	6	12	4	8	2	7	11	13	1	10	3	5
Assists/game	12	11	7	5t	2	3	9	1	10	13	8	4	5t
Steals/game	13	8	1	10	7	11	2	6	3	4	5	9	12
Turnovers/gm	2	11	6	9	1	12	8	7	13	3t	10	5	3t
Blocks/gm	9	5	7	1	3	2	10	6	11	12	4	8	13
Pers.Fouls/gm	4t	11	7	2	4t	12	6	13	9	3	10	8	1
DQ/game	9t	9t	2t	2t	1	6	11	2t	12t	7t	12t	2t	7t





# WNBA STATS

## COMBINATION TEAM/OPPONENT STATISTICS, RANK WITHIN LEAGUE

	ATL	CHI	CT	DET	IND	LA	MIN	NY	PHO	SAC	SA	SEA	WAS
Pts/game/diff.	4	13	7	6	2	5	12	8	1	11	10	3	9
Off. Reb. Pct.	3	8	10	5	7	2	9	13	12	1	11	6	4
Def. Reb. Pct.	6	11	3	2	5	1	8	7	12	10	13	9	4
Total Reb. Pct.	5	10	8	3	7	1	9	11	13	2	12	6	4

## MISCELLANEOUS STATISTICS

TEAM	POINTS PER GAME		FIELD GOAL PERCENTAGE		TURNOVERS PER GAME		REBOUND PERCENTAGES			BELOW 70 PTS		OVERTIME 3 PTS. GAMES		DECIDED 10 PTS. OR LESS		DECIDED 10 PTS. OR MORE	
	OWN	OPP	OWN	OPP	OWN	OPP	OFF	DEF	TOT	OWN	OPP	W	L	W	L	W	L
Atlanta	84.1	82.3	.449	.421	17.4	17.7	.330	.708	.519	4	4	2	2	2	4	6	4
Chicago	75.7	79.2	.435	.442	15.6	14.4	.278	.684	.481	11	4	1	0	5	0	5	11
Connecticut	78.0	78.1	.406	.426	13.3*	16.1	.275	.715	.495	7	12	2	4	2	4	8	10
Detroit	78.0	77.8	.430	.410	16.1	15.6	.323	.727	.525	10	9	3	4	3	3	6	8
Indiana	76.6	73.6	.402	.429	15.6	18.8*	.287	.710	.499	10	13	2	2	1	2	11	6
Los Angeles	74.5	73.5	.430	.399*	16.7	13.6	.333	.734*	.534*	11	16	2	1	4	1	9	9
Minnesota	80.3	83.1	.420	.461	15.1	16.0	.277	.706	.492	9	2	1	1	3	4	6	11
New York	73.9	74.6	.415	.420	16.0	16.1	.244	.707	.475	13	17	1	3	4	6	7	5
Phoenix	92.8*	89.1	.460*	.424	14.7	13.5	.247	.683	.465	0	0	4	0	1	2	14	6
Sacramento	76.8	79.1	.431	.448	17.2	16.9	.358*	.701	.529	10	10	1	1	1	4	7	13
San Antonio	76.9	78.3	.427	.439	15.0	14.8	.254	.678	.466	11	8	2	3	5	3	7	9
Seattle	74.8	72.8*	.430	.410	16.3	16.3	.298	.704	.501	13	15	3	3	4	2	11	5
Washington	76.0	77.1	.423	.433	17.9	16.9	.330	.714	.522	10	9	1	1	4	4	7	7
<b>COMPOSITE; 221 games</b>	<b>78.3</b>		<b>.428</b>		<b>15.9</b>		<b>.295</b>	<b>.705</b>		<b>119</b>	<b>119</b>	<b>25</b>	<b>39</b>	<b>104</b>			

\*: League Leader

### REBOUND PERCENTAGES

OFF. - Percentage of a given team's missed shots which that team rebounds.

DEF. - Percentage of opponents' missed shots which a given team rebounds.

TOT. - Average of offensive and defensive rebound percentages.



# WNBA LEADERS

## WNBA LEADERS

### SCORING AVERAGE

	G	FG	FT	PTS	AVG
Taurasi, Pho.	31	200	152	631	20.4
Hammon, S.A.	31	200	128	604	19.5
Jackson, Sea.	26	168	114	499	19.2
Pondexter, Pho.	34	236	133	648	19.1
Young, S.A.	33	219	145	600	18.2
Douglas, Ind.	31	188	105	547	17.6
Nolan, Det.	33	214	91	559	16.9
Powell, Sac.	34	198	94	567	16.7
Christon, N.Y.	32	154	128	514	16.1
Beard, Was.	31	188	84	492	15.9
Dupree, Chi.	34	204	102	534	15.7
Catchings, Ind.	34	157	158	512	15.1
Gastro Marques, Atl.	34	184	71	488	14.4
Holdscraw, Atl.	25	132	78	348	13.9
Smith, Det.	27	128	56	369	13.7
Gruza, Ct.	26	151	48	350	13.5
Perkins, Chi.	34	158	104	450	13.2
Anosike, Min.	30	130	135	396	13.2
Parker, L.A.	25	131	61	328	13.1
Wiggins, Min.	34	135	134	446	13.1

### FIELD GOAL PCT.

	FG	FGA	PCT
Fowles, Chi.	103	172	.599
Langhorne, Was.	163	284	.574
Willingham, Pho.	136	255	.533
de Souza, Atl.	170	322	.528
Braxton, Det.	106	201	.527
Leslie, L.A.	144	278	.518
Lyttle, Atl.	184	363	.507
McCarville, N.Y.	151	301	.502
McWilliams, Det.	139	283	.491
Anosike, Min.	130	265	.491

### STEALS PER GAME

	G	STL	AVG
Catchings, Ind.	34	99	2.91
Anosike, Min.	30	81	2.70
Beard, Was.	31	72	2.32
McCoughtry, Atl.	34	74	2.18
Perkins, Chi.	34	73	2.15
Lyttle, Atl.	34	68	2.00
Moore, N.Y.	34	66	1.94
Bevilaqua, Ind.	34	62	1.82
Douglas, Ind.	31	56	1.81
Hoffman, Ind.	34	57	1.68

### REBOUNDS PER GAME

	G	OFF	DEF	TOT	AVG
Parker, L.A.	25	60	184	244	9.8
de Souza, Atl.	34	119	190	309	9.1
Dupree, Chi.	34	76	192	268	7.9
Langhorne, Was.	34	101	167	268	7.9
Lyttle, Atl.	34	72	182	254	7.5
Ford, Det.	29	71	144	215	7.4
Anosike, Min.	30	73	149	222	7.4
Catchings, Ind.	34	86	159	245	7.2
Brunson, Sac.	27	67	123	190	7.0
Jackson, Sea.	26	48	134	182	7.0
Cash, Sea.	32	62	152	214	6.7
McWilliams, Det.	34	65	160	225	6.6
Little, Sea.	34	75	147	222	6.5
Young, S.A.	33	69	146	215	6.5
Gruza, Ct.	26	66	99	165	6.3
Braxton, Det.	28	66	101	167	6.0
Powell, Sac.	34	51	149	200	5.9
Hoffman, Ind.	34	56	143	199	5.9
Thompson, L.A.	34	46	153	199	5.9
Sutton-Brown, Ind.	27	44	114	158	5.9

### 3-PT FIELD GOAL PCT.

	3FG	3GA	PCT
T. Smith, Pho.	42	93	.452
Toliver, Chi.	40	90	.444
Smith, Det.	57	132	.432
Jackson, Sea.	49	114	.430
Kraayeveld, N.Y.	60	144	.417
Johnson, Pho.	36	87	.414
Taurasi, Pho.	79	194	.407
Thorn, Chi.	37	92	.402
Hodges, Min.	68	171	.398
Jekabsone-Zogota, Ct.	39	99	.394

### BLOCKS PER GAME

	G	BLK	AVG
Parker, L.A.	25	53	2.12
Jackson, Sea.	26	45	1.73
T. Smith, Pho.	34	57	1.68
Gruza, Ct.	26	41	1.58
Sutton-Brown, Ind.	27	40	1.48
Fowles, Chi.	24	35	1.46
Riley, S.A.	31	45	1.45
Taurasi, Pho.	31	43	1.39
McCarville, N.Y.	32	44	1.38
de Souza, Atl.	34	44	1.29

### ASSISTS PER GAME

	G	AST	AVG
Bird, Sea.	31	179	5.8
Penicheiro, Sac.	30	155	5.2
Hammon, S.A.	31	156	5.0
Pondexter, Pho.	34	171	5.0
Johnson, Pho.	34	157	4.6
Whalen, Ct.	34	156	4.6
Harding, Was.	34	154	4.5
Moore, N.Y.	34	133	3.9
Wright, Sea.	33	129	3.9
Lehning, Atl.	34	127	3.7
Taurasi, Pho.	31	109	3.5
Nolan, Det.	33	116	3.5
Quinn, L.A.	34	118	3.5
Canty, Chi.	34	109	3.2
Catchings, Ind.	34	107	3.1
Darling, S.A.	34	100	2.9
Perkins, Chi.	34	100	2.9
McWilliams, Det.	34	98	2.9
Bevilaqua, Ind.	34	97	2.9
Smith, Det.	27	76	2.8

### FREE THROW PCT.

	FT	FTA	PCT
Powell, Sac.	94	96	.979
Smith, Det.	56	61	.918
Wright, Sea.	96	106	.906
Hammon, S.A.	128	142	.901
Hoffman, Ind.	69	77	.896
Taurasi, Pho.	152	170	.894
Lennox, L.A.	59	66	.894
Wiggins, Min.	134	150	.893
Whalen, Ct.	115	129	.891
Pondexter, Pho.	133	151	.881

### MINUTES PER GAME

	G	MIN	AVG
Bird, Sea.	31	1101	35.5
Harding, Was.	34	1194	35.1
Dupree, Chi.	34	1186	34.9
Thompson, L.A.	34	1182	34.8
Cash, Sea.	32	1094	34.2
Hammon, S.A.	31	1049	33.8
Nolan, Det.	33	1113	33.7
Young, S.A.	33	1113	33.7
Smith, Det.	27	894	33.1
Parker, L.A.	25	815	32.6

## ROOKIE LEADERS (SAME QUALIFIERS AS REGULAR LEADERS)

### SCORING AVERAGE

	G	FG	FT	PTS	AVG
McCoughtry, Atl.	34	160	100	435	12.8
Zellous, Det.	34	118	155	406	11.9
Bonner, Pho.	34	127	125	381	11.2
Jekabsone-Zogota, Ct.	27	97	22	255	9.4
Montgomery, Min.	34	102	60	306	9.0
Toliver, Chi.	27	72	21	205	7.6
January, Ind.	33	64	74	227	6.9
Coleman, Was.	28	54	34	171	6.1
Fraze, S.A.	29	52	27	145	5.0
Paris, Sac.	33	68	24	160	4.8

### REBOUNDS PER GAME

	G	OFF	DEF	TOT	AVG
Bonner, Pho.	34	70	126	196	5.8
Paris, Sac.	33	56	78	134	4.1
Black, Ct.	33	41	66	107	3.2
Hollingsworth, Min.	34	47	63	110	3.2
Zellous, Det.	34	25	81	106	3.1
McCoughtry, Atl.	34	35	70	105	3.1
Fraze, S.A.	29	27	57	84	2.9
Jekabsone-Zogota, Ct.	27	12	66	78	2.9
Coleman, Was.	28	22	54	76	2.7
Vaughn, N.Y.	34	35	53	88	2.6

### ASSISTS PER GAME

	G	AST	AVG
Lehning, Atl.	34	127	3.7
January, Ind.	33	77	2.3
Jekabsone-Zogota, Ct.	27	59	2.2
Montgomery, Min.	34	72	2.1
McCoughtry, Atl.	34	71	2.1
Toliver, Chi.	27	51	1.9
Zellous, Det.	34	62	1.8
Montana, Min.	16	19	1.2
Coleman, Was.	28	22	0.8
McCants, Min.	34	26	0.8

### FIELD GOAL PCT.

	FG	FGA	PCT
Paris, Sac.	68	132	.515
Vaughn, N.Y.	73	148	.493
McCoughtry, Atl.	160	336	.476
Bonner, Pho.	127	278	.457
Toliver, Chi.	72	159	.453

### 3-PT FIELD GOAL PCT.

	3FG	3GA	PCT
Toliver, Chi.	40	90	.444
Jekabsone-Zogota, Ct.	39	99	.394
Fraze, S.A.	14	37	.378
Coleman, Was.	29	80	.363
Montgomery, Min.	42	121	.347

### FREE THROW PCT.

	FT	FTA	PCT
Zellous, Det.	155	181	.856
January, Ind.	74	87	.851
Montgomery, Min.	60	72	.833
Bonner, Pho.	125	154	.812
Coleman, Was.	34	45	.756

### STEALS PER GAME

	G	STL	AVG
McCoughtry, Atl.	34	74	2.18
January, Ind.	33	76	1.09
Zellous, Det.	34	27	0.79
Montgomery, Min.	34	25	0.74
Coleman, Was.	28	20	0.71

### BLOCKS PER GAME

	G	BLK	AVG
Black, Ct.	33	27	0.82
Bonner, Pho.	34	25	0.74
Zellous, Det.	34	17	0.50
McCoughtry, Atl.	34	12	0.35
Nan, Chi.	26	9	0.35

### MINUTES PER GAME

	G	MIN	AVG
Jekabsone-Zogota, Ct.	27	644	23.9
Zellous, Det.	34	802	23.6
Montgomery, Min.	34	764	22.5
McCoughtry, Atl.	4	735	21.6
Bonner, Pho.	34	724	21.3





# ATLANTA DREAM



80 Walton Street NW, Suite 500  
Atlanta, GA 30303  
Tel: (404) 604-2626 | Fax: (404) 954-6666



**MARYNELL MEADORS**  
Head Coach

## DIRECTORY

Owner . . . . . Ron Terwilliger  
President & COO . . . . . Bill Bolen  
Executive Vice President, Operations & Finance . . . . . Danielle Donehew  
General Manager & Head Coach . . . . . Marynell Meadors  
Director of Basketball Operations/Assistant Coach . . . . . Sue Panek  
Assistant Coaches . . . . . Fred Williams, Carol Ross  
Athletic Trainer . . . . . Kim Moseley  
Vice President of Media Relations . . . . . Tonya Alleyne  
Community Relations & Public Relations Coordinator . . . . . Sprague Paynter

## GENERAL INFORMATION

Team Colors . . . . . Dream Blue, Dream Red, Dream, Light Blue, Dream Navy  
Arena . . . . . Philips Arena (11,186)  
Radio Station . . . . . 1230 WFOM/1340 WALR  
Television . . . . . Comcast Sports Southeast (CSS)  
Official Website . . . . . www.AtlantaDream.net

## BACKGROUND

Founded . . . . . 2008  
2009 Record . . . . . 18-16, T2nd in Eastern Conference  
2009 Playoffs . . . . . Lost in first round to Detroit (0-2)

## SHOCK VS. ATLANTA DREAM

### 2009 RECORD: 1-3

### HOME (1-1)

### AWAY (0-2)

PLAYER	G	GS	MIN	FG	FGA	PCT	FG3	FG3A	3PCT	FT	FTA	PCT	OR	DR	REB	AST	PF	DQ	STL	TO	BLK	PTS	AVG
Zellous	4	0	93	17	36	.472	0	4	.000	33	36	.917	4	9	13	5	11	0	6	7	0	67	16.8
Nolan	4	4	144	22	84	.262	2	15	.133	17	18	.944	6	8	14	15	12	0	3	11	1	63	15.8
Smith	4	4	133	18	39	.462	11	16	.688	10	13	.769	0	4	4	3	11	1	5	9	0	57	14.3
Braxton	3	1	57	18	29	.621	0	0	---	1	2	.500	8	11	19	4	11	0	4	4	3	37	12.3
McWilliams	4	4	138	18	40	.450	3	4	.750	8	12	.667	12	19	31	16	15	0	3	10	2	47	11.8
Ford	3	3	84	9	28	.321	0	1	.000	14	20	.700	11	17	28	0	11	1	6	3	2	32	10.7
Hornbuckle	3	2	76	9	17	.529	2	6	.333	2	6	.333	8	9	17	12	10	0	7	9	1	22	7.3
Baker	1	0	11	2	3	.667	0	0	---	3	3	1.000	1	0	1	1	1	0	1	1	0	7	7.0
Kelly (TOT)	1	0	9	1	1	1.000	0	0	---	1	2	.500	0	3	3	0	3	0	0	1	0	3	3.0
Kelly (DET)	1	0	9	1	1	1.000	0	0	---	1	2	.500	0	3	3	0	3	0	0	1	0	3	3.0
Haynie	3	1	30	1	8	.125	0	1	.000	2	3	.667	0	5	5	2	3	0	5	2	0	4	1.3
Sanni	4	0	32	2	11	.182	0	0	---	0	0	---	3	2	5	3	10	0	5	0	4	1.0	
DeForge	1	1	7	0	1	.000	0	1	.000	0	0	---	0	1	1	2	1	0	1	1	0	0	0.0
Farris	2	0	9	0	1	.000	0	0	---	0	0	---	0	4	4	1	2	0	0	2	0	0	0.0
<b>SHOCK</b>	<b>4</b>	<b>-</b>	<b>825</b>	<b>117</b>	<b>298</b>	<b>.393</b>	<b>18</b>	<b>48</b>	<b>.375</b>	<b>91</b>	<b>115</b>	<b>.791</b>	<b>53</b>	<b>92</b>	<b>145</b>	<b>64</b>	<b>101</b>	<b>2</b>	<b>41</b>	<b>70</b>	<b>9</b>	<b>343</b>	<b>85.8</b>
<b>DREAM</b>	<b>4</b>	<b>-</b>	<b>825</b>	<b>120</b>	<b>265</b>	<b>.453</b>	<b>19</b>	<b>46</b>	<b>.413</b>	<b>98</b>	<b>126</b>	<b>.778</b>	<b>46</b>	<b>106</b>	<b>152</b>	<b>62</b>	<b>90</b>	<b>1</b>	<b>41</b>	<b>81</b>	<b>10</b>	<b>357</b>	<b>89.3</b>

## ATLANTA DREAM VS. SHOCK

### 2009 RECORD: 3-1

### HOME (2-0)

### AWAY (1-1)

PLAYER	G	GS	MIN	FG	FGA	PCT	FG3	FG3A	3PCT	FT	FTA	PCT	OR	DR	REB	AST	PF	DQ	STL	TO	BLK	PTS	AVG
Holdsclaw	3	3	110	16	42	.381	2	8	.250	21	26	.808	5	10	15	8	7	0	6	7	0	55	18.3
Castro Marques	4	4	114	21	49	.429	6	14	.429	8	10	.800	2	5	7	9	11	0	3	10	0	56	14.0
de Souza	4	4	117	20	42	.476	0	0	---	14	19	.737	16	29	45	6	12	0	2	13	4	54	13.5
Lyttle	4	4	118	19	41	.463	0	0	---	12	16	.750	9	28	37	4	16	1	7	9	2	50	12.5
McCoughtry	4	1	92	15	38	.395	3	10	.300	14	18	.778	1	11	12	8	15	0	12	13	1	47	11.8
Latta	3	0	60	9	10	.900	4	4	1.000	10	10	1.000	0	3	3	4	4	0	3	6	0	32	10.7
Snow	4	0	70	8	17	.471	0	0	---	14	19	.737	7	13	20	2	9	0	5	8	3	30	7.5
Teasley	1	1	34	3	6	.500	1	3	.333	0	0	---	0	3	3	11	2	0	1	3	0	7	7.0
Lacy	3	0	19	3	4	.750	1	1	1.000	3	6	.500	1	1	2	0	4	0	1	2	0	10	3.3
Miller	4	0	18	4	10	.400	2	4	.500	0	0	---	2	1	3	0	4	0	0	0	0	10	2.5
Lehning	4	3	71	2	6	.333	0	2	.000	2	2	1.000	3	2	5	10	6	0	1	7	0	6	1.5
Price (TOT)	2	0	13	0	3	.000	0	0	---	0	0	---	1	0	1	0	2	0	0	1	0	0	0.0
Price (ATL)	1	0	2	0	0	---	0	0	---	0	0	---	0	0	0	0	0	0	0	0	0	0	0.0
<b>DREAM</b>	<b>4</b>	<b>-</b>	<b>825</b>	<b>120</b>	<b>265</b>	<b>.453</b>	<b>19</b>	<b>46</b>	<b>.413</b>	<b>98</b>	<b>126</b>	<b>.778</b>	<b>46</b>	<b>106</b>	<b>152</b>	<b>62</b>	<b>90</b>	<b>1</b>	<b>41</b>	<b>81</b>	<b>10</b>	<b>357</b>	<b>89.3</b>
<b>SHOCK</b>	<b>4</b>	<b>-</b>	<b>825</b>	<b>117</b>	<b>298</b>	<b>.393</b>	<b>18</b>	<b>48</b>	<b>.375</b>	<b>91</b>	<b>115</b>	<b>.791</b>	<b>53</b>	<b>92</b>	<b>145</b>	<b>64</b>	<b>101</b>	<b>2</b>	<b>41</b>	<b>70</b>	<b>9</b>	<b>343</b>	<b>85.8</b>

# ATLANTA DREAM

## 2010 SCHEDULE

Wednesday, June 23 . . . . . at Atlanta . . . . . 11:00 a.m.  
 Tuesday, July 27 . . . . . vs Atlanta . . . . . 12:30 p.m.

## ALL-TIME SERIES RECORDS

	TOTAL	HOME	ROAD
Regular Season	4-3	2-1	2-2
Post-Season	2-0	1-0	1-0
<b>TOTAL</b>	<b>6-3</b>	<b>3-1</b>	<b>3-2</b>

## CURRENT STREAKS (REGULAR SEASON ONLY)

SITE	LAST WIN	SCORE	LAST LOSS	SCORE	STREAK
At home	8/27/09	87-83			Won 1
On the road	6/22/08	97-76	7/22/09	95-98	Lost 3
Overall	8/27/09	87-83			Won 1

## SERIES FACTS (REGULAR SEASON ONLY)

Largest Winning Margin: . . . . . 21, @ Atlanta, June 22, 2008 (97-76)  
 Largest Losing Margin: . . . . . 10 Points  
 Most Points Scored: . . . . . 100, vs. Atlanta, June 29, 2008 (100-92)  
 Most Points Allowed: . . . . . 98, vs. Atlanta, July 22, 2009 (95-98)  
 Fewest Points Scored: . . . . . 88, @ Atlanta, May 23, 2008 (88-76)  
 Fewest Points Allowed: . . . . . 76, @ Atlanta, May 23, 2008 (88-76)  
 . . . . . 76, @ Atlanta, June 22, 2008 (97-76)

## SHOCK INDIVIDUAL RECORDS

Points . . . . . 33, Deanna Nolan @ Atlanta, May 23, 2008  
 Rebounds . . . . . 13, Cheryl Ford @ Atlanta, May 23, 2008  
 Assists . . . . . 1, Deanna Nolan vs. Atlanta, June 29, 2008

## DREAM INDIVIDUAL RECORDS

Points . . . . . 28, Chamique Holdsclaw @ Atlanta, June 26, 2009  
 Rebounds . . . . . 18, Ericka DeSouza @ Atlanta, May 23, 2008  
 Assists . . . . . 13, Nikki Teasley @ Atlanta, June 26, 2009

## ALL-TIME vs. ATLANTA

### 2008

May 23	@ Atl.	W	88-76
June 22	@ Atl.	W	97-76
June 29	Atl.	W	100-92

### 2009

Jun 26	@ Atl.	L	96-86
Jul 22	Atl.	L	98-95
Aug 13	@ Atl.	L	80-75
Aug 27	Atl.	W	87-83

## 2009 RESULTS (1-3)

DATE	SITE	W/L	SCORE	DET. HIGH PTS.	DET. HIGH REB.	DET. HIGH AST	ATL. HIGH PTS.	ATL. HIGH REB	ATL. HIGH AST.
June 26	Atlanta	L	96-86	Zellous 25	T. McWilliams-Franklin 9	T. McWilliams-Franklin 2	Holdsclaw 28	DeSouza 13	Teasley 11
July 22	Detroit	L	98-95	Braxton 25	Braxton 12	Braxton 3	Snow 16	Snow 12	
Aug 13	Atlanta	L	80-75	Nolan 20	McWilliams-Franklin 10	McWilliams-Franklin 5	Castro Marques 16	DeSouza 13	Lehning 5
Aug 27	Detroit	W	87-83	Nolan 29	Ford 12	Hornbuckle 5	Castro Marques 19	DeSouza 13	Mccoughtry 5





# CHICAGO SKY



20 W. Kinzie St., Suite 1010  
Chicago, IL 60610  
Tel: (312) 828-9550 | Fax: (312) 828-9979



**STEVEN KEY**  
Head Coach

## DIRECTORY

- Chairman and Owner . . . . . Michael Alter
- President & Chief Executive Officer . . . . . Margaret Stender
- Chief Operating Officer . . . . . Adam Fox
- Chief Financial Officer . . . . . Rommel Famatid
- Head Coach/General Manager . . . . . Steven Key
- Assistant Coaches . . . . . Stephanie White, Mike Mitchell
- Head Athletic Trainer . . . . . Nick Rubel
- Strength & Conditioning Coach . . . . . Ann Crosby
- Public Relations Manager . . . . . Ronnie Ramirez
- Community Relations/Marketing Manager . . . . . Kristi Faulkner

## GENERAL INFORMATION

- Team Colors . . . . . Sky Blue and Yellow
- Arena . . . . . UIC Pavilion (6,500)
- Radio Station . . . . . WVON
- Television . . . . . TBD
- Official Web Site . . . . . www.chicagosky.net

## BACKGROUND

- Founded . . . . . 2006
- 2009 Record . . . . . 16-18, T4th in Eastern Conference
- 2009 Playoffs . . . . . Did not qualify

### SHOCK VS. CHICAGO SKY

PLAYER	2009 RECORD: 4-0					HOME (2-0)					AWAY (2-0)											
	G	GS	MIN	FG	FGA PCT	FG3	FG3A	3PCT	FT	FTA PCT	OR	DR	REB	AST	PF	DQ	STL	TO	BLK	PTS	AVG	
Zellous	4	0	114	21	49 .429	6	15	.400	17	21	.810	3	11	14	10	14	0	1	6	3	65	16.3
Smith	2	2	67	11	27 .407	5	11	.455	4	4	1.000	2	6	8	8	7	0	3	2	0	31	15.5
Nolan	4	4	136	22	51 .431	3	13	.231	12	17	.706	6	15	21	14	10	0	6	7	1	59	14.8
Braxton	4	0	63	19	41 .463	0	0	---	7	7	1.000	16	10	26	7	10	0	6	3	3	45	11.3
Ford	4	4	106	12	30 .400	0	0	---	5	10	.500	14	17	31	1	17	0	1	5	4	29	7.3
Hornbuckle	3	3	78	7	24 .292	3	9	.333	4	10	.400	3	10	13	11	6	0	5	4	1	21	7.0
McWilliams	4	4	128	13	34 .382	0	2	.000	2	2	1.000	9	25	34	13	7	0	5	8	1	28	7.0
Kelly (TOT)	5	0	36	5	11 .455	0	0	---	8	10	.800	6	3	9	2	2	0	2	1	18	3.6	
Kelly (DET)	3	0	18	1	6 .167	0	0	---	4	4	1.000	2	0	2	1	1	0	0	1	6	2.0	
Teasley (TOT)	5	4	109	6	21 .286	4	15	.267	0	0	---	0	6	6	2	8	0	4	8	1	16	3.2
Teasley (DET)	3	2	67	4	17 .235	3	12	.250	0	0	---	0	4	4	1	3	0	3	6	1	11	3.7
Haynie	1	0	3	1	2 .500	1	2	.500	0	0	---	0	0	0	0	0	0	1	0	0	3	3.0
Davis-Cain	1	0	4	1	5 .200	0	3	.000	0	1	.000	2	0	2	0	0	0	0	0	0	2	2.0
Sanni	3	1	12	1	4 .250	0	0	---	2	4	.500	1	1	2	0	4	0	0	1	2	4	1.3
Farris	1	0	4	0	0	0	0	---	0	0	---	0	1	1	0	0	0	0	0	0	0	0.0
<b>SHOCK</b>	<b>4</b>	<b>-</b>	<b>800</b>	<b>113</b>	<b>290 .390</b>	<b>21</b>	<b>67</b>	<b>.313</b>	<b>57</b>	<b>80</b>	<b>.713</b>	<b>58</b>	<b>100</b>	<b>158</b>	<b>66</b>	<b>79</b>	<b>0</b>	<b>31</b>	<b>43</b>	<b>17</b>	<b>304</b>	<b>76.0</b>
<b>SKY</b>	<b>4</b>	<b>-</b>	<b>800</b>	<b>88</b>	<b>240 .367</b>	<b>18</b>	<b>64</b>	<b>.281</b>	<b>75</b>	<b>102</b>	<b>.735</b>	<b>38</b>	<b>98</b>	<b>136</b>	<b>53</b>	<b>73</b>	<b>0</b>	<b>23</b>	<b>68</b>	<b>14</b>	<b>269</b>	<b>67.3</b>

### CHICAGO SKY VS. SHOCK

PLAYER	2009 RECORD: 0-4					HOME (0-2)					AWAY (0-2)											
	G	GS	MIN	FG	FGA PCT	FG3	FG3A	3PCT	FT	FTA PCT	OR	DR	REB	AST	PF	DQ	STL	TO	BLK	PTS	AVG	
Dupree	4	4	145	27	65 .415	3	12	.250	24	30	.800	10	23	33	8	7	0	5	9	5	81	20.3
Canty	4	4	102	10	23 .435	1	3	.333	15	25	.600	1	6	7	12	13	0	1	8	1	36	9.0
Young (TOT)	3	2	51	9	19 .474	1	4	.250	8	9	.889	3	8	11	2	4	0	4	5	0	27	9.0
Young (CHI)	3	2	51	9	19 .474	1	4	.250	8	9	.889	3	8	11	2	4	0	4	5	0	27	9.0
Thorn	4	0	91	9	24 .375	7	17	.412	4	5	.800	2	5	7	10	5	0	2	6	0	29	7.3
Ely	4	2	52	10	28 .357	1	8	.125	7	8	.875	5	10	15	5	7	0	1	3	0	28	7.0
Fowles	3	1	74	7	14 .500	0	0	---	5	8	.625	5	20	25	1	9	0	2	4	4	19	6.3
Perkins	4	4	95	7	30 .233	2	9	.222	4	4	1.000	5	7	12	4	6	0	5	6	0	20	5.0
Mattera (TOT)	1	0	12	1	1 1.000	0	0	---	1	2	.500	1	2	3	0	5	0	0	3	1	3	3.0
Mattera (CHI)	1	0	12	1	1 1.000	0	0	---	1	2	.500	1	2	3	0	5	0	0	3	1	3	3.0
Sharp	4	0	64	4	13 .308	1	4	.250	3	3	1.000	0	3	3	6	3	0	0	7	0	12	3.0
Bass	3	2	39	2	11 .182	0	1	.000	4	8	.500	1	5	6	1	3	0	3	2	1	8	2.7
Toivler	2	0	12	1	3 .333	1	2	.500	0	0	---	0	1	1	1	1	0	0	1	0	3	1.5
Wyckoff	2	1	47	1	6 .167	1	4	.250	0	0	---	4	7	11	3	5	0	0	4	1	3	1.5
Nan	1	0	5	0	0	0	0	---	0	0	---	0	1	1	0	3	0	0	1	1	0	0.0
Price	1	0	11	0	3 .000	0	0	---	0	0	---	1	0	1	0	2	0	0	0	0	0	0.0
<b>SKY</b>	<b>4</b>	<b>-</b>	<b>800</b>	<b>88</b>	<b>240 .367</b>	<b>18</b>	<b>64</b>	<b>.281</b>	<b>75</b>	<b>102</b>	<b>.735</b>	<b>38</b>	<b>98</b>	<b>136</b>	<b>53</b>	<b>73</b>	<b>0</b>	<b>23</b>	<b>68</b>	<b>14</b>	<b>269</b>	<b>67.3</b>
<b>SHOCK</b>	<b>4</b>	<b>-</b>	<b>800</b>	<b>113</b>	<b>290 .390</b>	<b>21</b>	<b>67</b>	<b>.313</b>	<b>57</b>	<b>80</b>	<b>.713</b>	<b>58</b>	<b>100</b>	<b>158</b>	<b>66</b>	<b>79</b>	<b>0</b>	<b>31</b>	<b>43</b>	<b>17</b>	<b>304</b>	<b>76.0</b>

# CHICAGO SKY

## 2010 SCHEDULE

Saturday, June 5 . . . . . at Chicago . . . . . 7:00 p.m.  
 Saturday, August 21 . . . . . vs. Chicago . . . . . 7:00 p.m..

## ALL-TIME SERIES RECORDS

	TOTAL	HOME	ROAD
Regular Season	12-3	6-1	6-2
Post-Season	--	--	--
<b>TOTAL</b>	<b>12-3</b>	<b>6-1</b>	<b>6-2</b>

## CURRENT STREAKS (REGULAR SEASON ONLY)

SITE	LAST WIN	SCORE	LAST LOSS	SCORE	STREAK
At home	9/6/09	84-75	7/26/07	73-83	Won 2
On the road	9/12/09	80-69			Won 2
Overall	9/12/09	80-69	7/26/07	73-83	Won 4

## SERIES FACTS (REGULAR SEASON ONLY)

Largest Winning Margin: . . . . . 34, vs. Chicago, August 10, 2006 (82-48)  
 Largest Losing Margin: . . . . . 17, at Chicago, June 28, 2008 (59-76)  
 Most Points Scored: . . . . . 92, vs. Chicago, July 10, 2007 (92-84)  
 Most Points Allowed: . . . . . 84, vs. Chicago, July 10, 2007 (92-84)  
 Fewest Points Scored: . . . . . 59, at Chicago, June 28, 2008 (59-76)  
 Fewest Points Allowed: . . . . . 58, vs. Chicago, August 9, 2009 (64-58)

## SHOCK INDIVIDUAL RECORDS

Points . . . . . 23, Katie Smith @ Chicago, August 31, 2008  
 Rebounds . . . . . 14, Ruth Riley @ Chicago, June 4, 2006  
 Assists . . . . . 7, Deanna Nolan, July 10, 2007  
 . . . . . 7, Kedra Holland-Corn, August 10, 2006

## SKY INDIVIDUAL RECORDS

Points . . . . . 27, Candice @ Chicago, September 12, 2009  
 Rebounds . . . . . 14, Candice @ Chicago, September 12, 2009  
 Assists . . . . . 7, Candice Dupree @ Chicago, August 31, 2008

## ALL-TIME vs. CHICAGO

### 2006

June 4	@ CHI	W	81-66
July 22	Chi	W	89-70
Aug. 4	@ Chi	W	76-49
Aug. 10	Chi	W	82-48

### 2007

July 10	Chi	W	92-84
July 12	@ Chi	W	78-65
July 26	Chi	L	73-83
Aug. 3	@ Chi	W	66-60

### 2008

June 28	@ Chi	L	59-76
July 16	Chi	W	66-63
Aug. 31	@ Chi	L	81-82

### 2009

Aug 9	Chi	W	64-58
Aug 22	@Chi	W	76-67
Sept 6	Chi	W	84-75
Sept 12	@Chi	W	80-69

## 2009 RESULTS (4-0)

DATE	SITE	W/L	SCORE	DET. HIGH PTS.	DET. HIGH REB.	DET. HIGH AST	ATL. HIGH PTS.	ATL. HIGH REB	ATL. HIGH AST.
Aug 9	Detroit	W	64-58	Zellous 19	McWilliams-Franklin 12	Smith 4	Dupree 16	Fowles 18	Wyckoff 3
Aug 22	Chicago	W	76-67	Smith 17	Ford 9	Smith/Hornbuckle 4	Dupree 20	Dupree 14	Dupree 3
						McWilliams-Franklin/Nolan 4			
Sept 6	Detroit	W	84-75	Nolan 19	Nolan 8	Nolan/Hornbuckle 4	Dupree 18	Ely 8	Ely 3
						Braxton 4			
Sept 12	Chicago	W	80-69	Zellous 20	McWilliams-Franklin 10	Zellous	Dupree 27	Dupree 7	Cany 6
						Nolan 4			






# CONNECTICUT SUN



1 Mohegan Sun Boulevard  
Uncasville, CT 06382  
Tel: (860) 862-4000 | Fax: (860) 862-4010



**MIKE THIBAUT**  
Head Coach

## DIRECTORY

Owner . . . . . The Mohegan Tribe  
Chief Executive Officer/Governor . . . . . Mitchell Etes  
Chief Financial Officer/Alternate Governor . . . . . Jeffrey Hartmann  
President/Alternate Governor . . . . . Paul Munick  
General Manager . . . . . Christopher Sienko  
Head Coach . . . . . Mike Thibault  
Assistant Coaches . . . . . Bernadette Mattox, Scott Hawk  
Head Athletic Trainer . . . . . Jeremy Norman  
Strength & Conditioning Coach . . . . . Joanna Hopkins  
Basketball Operations Coordinator . . . . . Bill Tinnel  
Media Relations Manager . . . . . Bill Tavares

## GENERAL INFORMATION

Team Colors . . . . . Navy Blue, Red, Orange, Gold  
Arena . . . . . Mohegan Sun Arena (9,518)  
Television . . . . . MYTV9  
Radio . . . . . connecticutsun.com  
Official Web Site . . . . . www.ConnecticutSun.com

## BACKGROUND

Founded . . . . . 1999-2002, Orlando Miracle; 2003, Connecticut Sun  
2009 Record . . . . . 16-18, T4th in Eastern Conference  
2009 Playoffs . . . . . Did not qualify

## SHOCK VS. CONNECTICUT SUN

2009 RECORD: 2-2

HOME (0-2)

AWAY (2-0)

PLAYER	G	GS	MIN	FG	FGA	PCT	FG3	FG3A	3PCT	FT	FTA	PCT	OR	DR	REB	AST	PF	DQ	STL	TO	BLK	PTS	AVG
Smith	4	4	130	30	54	.556	12	18	.667	6	6	1.000	3	6	9	11	14	1	2	11	0	78	19.5
Nolan	3	3	90	18	39	.462	4	7	.571	8	9	.889	2	15	17	11	7	0	3	7	0	48	16.0
Zellous	4	0	97	12	36	.333	1	1	1.000	17	22	.773	3	8	11	9	20	2	3	10	2	42	10.5
Braxton	4	0	77	12	25	.480	0	0	---	10	20	.500	8	23	31	3	11	0	0	5	1	34	8.5
Ford	4	4	96	12	35	.343	0	0	---	9	12	.750	14	18	32	7	14	0	3	6	3	33	8.3
McWilliams	4	4	116	14	33	.424	0	2	.000	3	6	.500	4	10	14	11	8	0	4	4	3	31	7.8
Hornbuckle	4	2	116	12	31	.387	2	8	.250	4	6	.667	9	20	29	8	11	1	7	11	3	30	7.5
Kelly (TOT)	2	0	31	5	8	.625	0	0	---	5	5	1.000	3	5	8	0	6	0	1	3	0	15	7.5
Kelly (DET)	1	0	18	3	6	.500	0	0	---	3	3	1.000	3	5	8	0	3	0	1	3	0	9	9.0
Sanni	4	0	34	5	10	.500	0	0	---	5	6	.833	3	6	9	1	5	0	1	4	0	15	3.8
DeForge	2	2	44	2	5	.400	0	1	.000	0	0	---	1	7	8	2	3	0	1	2	0	4	2.0
Haynie	3	1	24	1	4	.250	0	1	.000	0	0	---	0	5	5	2	4	0	1	1	0	2	0.7
Teasley (TOT)	3	2	60	1	5	.200	0	3	.000	0	0	---	0	2	2	10	9	0	1	2	0	2	0.7
Teasley (DET)	1	0	9	0	0	---	0	0	---	0	0	---	0	0	0	2	1	0	0	0	0	0.0	
<b>SHOCK</b>	<b>4</b>	<b>-</b>	<b>850</b>	<b>121</b>	<b>278</b>	<b>.435</b>	<b>19</b>	<b>38</b>	<b>.500</b>	<b>65</b>	<b>90</b>	<b>.722</b>	<b>50</b>	<b>123</b>	<b>173</b>	<b>67</b>	<b>101</b>	<b>4</b>	<b>26</b>	<b>65</b>	<b>12</b>	<b>326</b>	<b>81.5</b>
<b>SUN</b>	<b>4</b>	<b>-</b>	<b>850</b>	<b>114</b>	<b>280</b>	<b>.407</b>	<b>20</b>	<b>65</b>	<b>.308</b>	<b>77</b>	<b>110</b>	<b>.700</b>	<b>42</b>	<b>95</b>	<b>137</b>	<b>62</b>	<b>86</b>	<b>1</b>	<b>30</b>	<b>48</b>	<b>21</b>	<b>325</b>	<b>81.3</b>

## CONNECTICUT SUN VS. SHOCK

2009 RECORD: 2-2

HOME (0-2)

AWAY (2-0)

PLAYER	G	GS	MIN	FG	FGA	PCT	FG3	FG3A	3PCT	FT	FTA	PCT	OR	DR	REB	AST	PF	DQ	STL	TO	BLK	PTS	AVG
Jones	3	3	105	23	48	.479	2	3	.667	13	17	.765	8	12	20	9	10	0	2	4	1	61	20.3
Whalen	4	4	128	22	47	.468	4	13	.308	13	15	.867	4	10	14	18	10	0	2	10	1	61	15.3
Gruha	4	3	114	22	44	.500	0	0	---	9	15	.600	6	14	20	4	18	1	3	8	7	53	13.3
Phillips	4	2	90	13	27	.481	5	13	.385	13	17	.765	6	9	15	5	6	0	7	7	0	44	11.0
White	4	2	98	10	29	.345	5	15	.333	13	15	.867	3	8	11	9	8	0	7	2	3	38	9.5
Jekabsons-Zogota	4	2	87	9	26	.346	2	7	.286	1	2	.500	3	7	10	9	7	0	3	4	0	21	5.3
Gardin	4	3	76	6	17	.353	2	7	.286	6	12	.500	4	15	19	3	10	0	3	7	2	20	5.0
Whitmore	2	0	27	3	9	.333	0	0	---	1	2	.500	1	1	2	3	1	0	0	0	0	7	3.5
Holt	2	0	23	2	8	.250	0	2	.000	2	4	.500	3	3	6	0	3	0	0	0	0	6	3.0
Black	4	1	68	2	12	.167	0	0	---	5	9	.556	4	13	17	0	8	0	2	1	6	9	2.3
Brown	4	0	34	2	13	.154	0	5	.000	1	2	.500	0	3	3	2	5	0	1	5	1	5	1.3
<b>SUN</b>	<b>4</b>	<b>-</b>	<b>850</b>	<b>114</b>	<b>280</b>	<b>.407</b>	<b>20</b>	<b>65</b>	<b>.308</b>	<b>77</b>	<b>110</b>	<b>.700</b>	<b>42</b>	<b>95</b>	<b>137</b>	<b>62</b>	<b>86</b>	<b>1</b>	<b>30</b>	<b>48</b>	<b>21</b>	<b>325</b>	<b>81.3</b>
<b>SHOCK</b>	<b>4</b>	<b>-</b>	<b>850</b>	<b>121</b>	<b>278</b>	<b>.435</b>	<b>19</b>	<b>38</b>	<b>.500</b>	<b>65</b>	<b>90</b>	<b>.722</b>	<b>50</b>	<b>123</b>	<b>173</b>	<b>67</b>	<b>101</b>	<b>4</b>	<b>26</b>	<b>65</b>	<b>12</b>	<b>326</b>	<b>81.5</b>

# CONNECTICUT SUN

## 2010 SCHEDULE

Tuesday, June 29 . . . . . vs. Connecticut . . . . . 7:00 p.m.  
 Tuesday, July 17 . . . . . @ Connecticut . . . . . 6:30 p.m.

## ALL-TIME SERIES RECORDS

	TOTAL	HOME	ROAD
Regular Season	23-16	12-7	11-9
Post-Season	4-3	2-1	2-2
<b>TOTAL</b>	<b>27-19</b>	<b>14-8</b>	<b>13-11</b>

## CURRENT STREAKS (REGULAR SEASON ONLY)

SITE	LAST WIN	SCORE	LAST LOSS	SCORE	STREAK
At home	7/8/08	88-82	8/2/09	65-83	Lost 2
On the Road	8/9/09	90-70	6/24/08	68-85	Won 2
Overall	8/25/09	90-70	8/2/09	65-83	Won 1

## SERIES FACTS (REGULAR SEASON ONLY)

Largest Winning Margin . . . . . 23, vs. Connecticut, August 13, 2006 (88-65)  
 Largest Losing Margin . . . . . 29, at Connecticut (Orl), August 6, 2000 (63-92)  
 Most Points Scored . . . . . 103, vs. Connecticut, June 5, 2003 (103-89)  
 Most Points Allowed . . . . . 95, vs. Connecticut, July 5, 2009 (92-95)  
 Fewest Points Scored . . . . . 58, at Connecticut (Orl), August 11, 2002 (58-71)  
 Fewest Points Allowed . . . . . 50, vs. Connecticut, July 8, 2003 (66-50)

## SHOCK INDIVIDUAL RECORDS

Points . . . . . 36, Deanna Nolan @ Connecticut, July 24, 2007  
 Rebounds . . . . . 21, Cheryl Ford @ Connecticut, June 22, 2003  
 Assists . . . . . 10, Katie Smith vs. Connecticut, June 15, 2007  
 . . . . . 10, Elaine Powell vs. Connecticut, June 27, 2004

## SUN INDIVIDUAL RECORDS

Points . . . . . 33, Lindsay Whalen @ Connecticut, July 24, 2007  
 Rebounds . . . . . 13, Taj McWilliams-Franklin @ Connecticut, August 18, 1999  
 . . . . . 13, Taj McWilliams-Franklin vs. Connecticut, June 17, 1999  
 Assists . . . . . 13, Lindsay Whalen vs. Connecticut, June 27, 2004

## ALL-TIME vs. CONNECTICUT

<b>1999</b>					
June 17	Orl	W			79-74
July 12	@ Orl	W			76-67
Aug. 18	@ Orl	L			81-93
Aug. 21	Orl	W			74-68
<b>2000</b>					
July 9	Orl	L			62-68
July 19	@ Orl	L			78-88
Aug. 6	@ Orl	L			63-92
<b>2001</b>					
June 5	Orl	L			71-92
July 8	@ Orl	L			67-73
July 29	Orl	W			64-62
<b>2002</b>					
May 30	@ Orl	L			66-80
June 21	Orl	L			59-80
Aug. 11	@ Orl	L			58-71
<b>2003</b>					
June 5	Con	W			103-89
June 22	@ Con (OT)	W			82-73
July 8	Con	W			66-50
Aug. 5	@ Con	W			78-61
Sept. 5	@ Con *	W			73-63
Sept. 7	Con *	W			79-73
<b>2004</b>					
June 6	@ Con	W			74-73
June 25	@ Con (OT)	L			67-71
June 27	Con	L			72-74
July 21	Con	L			68-78
<b>2005</b>					
May 21	Con	W			78-67
June 18	@ Con	L			63-73
July 20	Con	W			66-57
July 30	@ Con	W			75-66
Aug. 31	Con *	L			62-73
Sept. 2	@ Con *	L			67-75
<b>2006</b>					
May 27	@ Con (OT)	W			77-73
June 30	@ Con	W			70-64
Aug. 13	Con	W			88-65
Aug. 24	Con *	W			70-59
Aug. 26	@ Con *	L			68-77
Aug. 27	@ Con *	W			79-55
<b>2007</b>					
June 10	@ Con	W			79-74
June 15	Con	W			75-72
June 27	Con	W			77-74
July 24	@ Con	W			92-88
<b>2008</b>					
June 24	@ Con	L			68-85
June 26	Con	W			70-61
July 8	Con	W			88-82
<b>2009</b>					
July 5	Con	L			92-95(OT)
Jul 11	@ Con	W			79-77 (OT)
Aug 2	Con	L			65-83
Aug 25	@con	W			90-70

\*Denotes playoff game

## 2009 RESULTS (2-2)

DATE	SITE	W/L	SCORE	DET. HIGH PTS.	DET. HIGH REB.	DET. HIGH AST	ATL. HIGH PTS.	ATL. HIGH REB	ATL. HIGH AST.
Jul 5	Detroit	L	92-95 OT	Smith 28	Hornbuckle 12	McWilliams-Franklin 5	Gruda 23	Gruda 5	Jones 5
Jul 11	Connecticut	W	79-77 OT	Smith 25	Braxton 13	Smith 3	Jones 23	Jones 10	Whalen 3
Aug 2	Detroit	L	65-83	Nolan 20	Ford 9	Nolan 4	Whalen 22	Gruda 8	Whalen 4
Aug 25	Connecticut	W	90-70	Smith 19	Kelly 8	Zellous 5	Gruda 19	Gardin 7	Whalen 8





# INDIANA FEVER



125 S. Pennsylvania Street  
Indianapolis, IN 46204

Tel: (317) 917-2500 | Fax: (317) 917-2599



**LIN DUNN**  
Head Coach

## DIRECTORY

- Pacers Sports & Entertainment Owners. . . . . Herb Simon, Melvin Simon
- President, Pacers Sports & Entertainment . . . . . Jim Morris
- Chief Operating Officer & General Manager . . . . . Kelly Krauskopf
- Vice President of Business Operations . . . . . Julie Graue
- Head Coach . . . . . Lin Dunn
- Assistant Coaches . . . . . Gary Kloppenburg, Jim Lewis
- Head Athletic Trainer. . . . . TBD
- Strength and Conditioning Coach . . . . . Brandon Johnson
- Rehabilitation and Medical Consultant . . . . . Holly Heitzman
- Video Coordinator . . . . . Hansen Wong
- Director of Media Relations . . . . . Kevin Messengerr

## GENERAL INFORMATION

- Team Colors. . . . . Blue, Red, Gold
- Arena . . . . . Conesco Fieldhouse (9,823)
- Radio Station . . . . . WIBC 1070-AM
- Television . . . . . Fox Sports Indiana
- Official Web Site . . . . . www.FeverBasketball.com

## BACKGROUND

- Founded. . . . . 2000
- 2009 Record . . . . . 22-12, 1st in Eastern Conference
- 2009 Playoffs . . . . . Lost in WNBA Finals to Phoenix

## SHOCK VS. INDIANA FEVER

2009 RECORD: 1-3

HOME (1-1)

AWAY (0-2)

PLAYER	G	GS	MIN	FG	FGA	PCT	FG3	FG3A	3PCT	FT	FTA	PCT	OR	DR	REB	AST	PF	DQ	STL	TO	BLK	PTS	AVG
Nolan	4	4	142	24	66	.364	4	13	.308	3	5	.600	3	11	14	13	9	0	9	9	1	55	13.8
Zellous	4	1	95	16	36	.444	4	6	.667	17	21	.810	3	11	14	4	11	0	4	13	0	53	13.3
Smith	3	3	94	8	24	.333	4	14	.286	4	4	1.000	1	6	7	6	10	0	2	10	0	24	8.0
McWilliams	4	4	111	12	28	.429	0	0	---	2	5	.400	7	19	26	8	9	0	5	13	1	26	6.5
Ford	4	4	100	10	26	.385	0	2	.000	5	11	.455	7	21	28	2	13	0	4	5	1	25	6.3
Hornbuckle	4	3	117	11	32	.344	1	7	.143	2	4	.500	9	15	24	8	14	0	3	11	1	25	6.3
Teasley (TOT)	2	2	66	2	8	.250	2	4	.500	6	8	.750	1	6	7	6	4	0	3	2	1	12	6.0
Teasley (DET)	1	1	25	0	2	.000	0	2	.000	2	2	1.000	0	1	1	2	2	0	1	1	0	2	2.0
Sanni	4	0	45	8	15	.533	0	0	---	7	9	.778	4	4	8	3	9	0	4	3	0	23	5.8
Braxton	2	0	34	4	10	.400	0	0	---	0	2	.000	2	12	14	2	7	0	0	7	1	8	4.0
Haynie	3	0	27	3	6	.500	1	1	1.000	0	0	---	1	1	2	2	0	0	0	1	0	7	2.3
Farris	3	0	29	1	3	.333	0	0	---	3	4	.750	1	2	3	0	4	0	1	0	0	5	1.7
Kelly (TOT)	1	0	7	0	0	---	0	0	---	0	0	---	0	0	0	0	2	0	1	0	0	0	0.0
Kelly (DET)	1	0	7	0	0	---	0	0	---	0	0	---	0	0	0	0	2	0	1	0	0	0	0.0
<b>SHOCK</b>	<b>4</b>	<b>-</b>	<b>825</b>	<b>97</b>	<b>248</b>	<b>.391</b>	<b>14</b>	<b>45</b>	<b>.311</b>	<b>45</b>	<b>67</b>	<b>.672</b>	<b>38</b>	<b>103</b>	<b>141</b>	<b>50</b>	<b>90</b>	<b>0</b>	<b>34</b>	<b>76</b>	<b>5</b>	<b>253</b>	<b>63.3</b>
<b>SHOCK</b>	<b>4</b>	<b>-</b>	<b>825</b>	<b>96</b>	<b>253</b>	<b>.379</b>	<b>31</b>	<b>95</b>	<b>.323</b>	<b>70</b>	<b>87</b>	<b>.805</b>	<b>42</b>	<b>100</b>	<b>142</b>	<b>66</b>	<b>79</b>	<b>1</b>	<b>46</b>	<b>62</b>	<b>15</b>	<b>293</b>	<b>73.3</b>

## INDIANA FEVER VS. SHOCK

2009 RECORD: 3-1

HOME (2-0)

AWAY (1-1)

PLAYER	G	GS	MIN	FG	FGA	PCT	FG3	FG3A	3PCT	FT	FTA	PCT	OR	DR	REB	AST	PF	DQ	STL	TO	BLK	PTS	AVG
Douglas	3	3	101	18	29	.621	8	16	.500	12	13	.923	3	13	16	7	4	0	3	6	1	56	18.7
Catchings	4	4	141	17	45	.378	5	20	.250	15	17	.882	11	20	31	15	12	0	13	11	6	54	13.5
January	3	1	92	8	27	.296	5	15	.333	14	18	.778	4	3	7	9	11	1	6	9	0	35	11.7
Sutton-Brown	4	3	105	12	29	.414	0	0	---	14	20	.700	8	22	30	6	9	0	2	4	5	38	9.5
Hoffman	4	4	127	15	44	.341	3	11	.273	4	5	.800	9	15	24	7	8	0	7	12	0	37	9.3
Bevilaqua	4	4	96	7	30	.233	5	22	.227	2	2	1.000	1	7	8	12	9	0	8	5	0	21	5.3
Murphy	3	0	18	4	8	.500	3	4	.750	3	4	.750	2	5	7	1	4	0	1	1	0	14	4.7
Dixon	4	0	57	8	20	.400	2	6	.333	0	0	---	1	5	6	7	5	0	5	6	0	18	4.5
Moore	4	1	55	6	13	.462	0	0	---	4	4	1.000	2	7	9	2	11	0	1	4	1	16	4.0
Davenport	4	0	23	1	5	.200	0	0	---	2	4	.500	1	2	3	0	5	0	0	1	2	4	1.0
Wirth	2	0	11	0	3	.000	0	2	.000	0	0	---	0	1	1	0	1	0	0	0	0	0	0.0
<b>FEVER</b>	<b>4</b>	<b>-</b>	<b>825</b>	<b>96</b>	<b>253</b>	<b>.379</b>	<b>31</b>	<b>96</b>	<b>.323</b>	<b>70</b>	<b>87</b>	<b>.805</b>	<b>42</b>	<b>100</b>	<b>142</b>	<b>66</b>	<b>79</b>	<b>1</b>	<b>46</b>	<b>62</b>	<b>15</b>	<b>293</b>	<b>73.3</b>
<b>SHOCK</b>	<b>4</b>	<b>-</b>	<b>825</b>	<b>97</b>	<b>248</b>	<b>.391</b>	<b>14</b>	<b>45</b>	<b>.311</b>	<b>45</b>	<b>67</b>	<b>.672</b>	<b>38</b>	<b>103</b>	<b>141</b>	<b>50</b>	<b>90</b>	<b>0</b>	<b>34</b>	<b>76</b>	<b>5</b>	<b>253</b>	<b>63.3</b>



# INDIANA FEVER

## 2010 SCHEDULE

Saturday, May 29 . . . . . vs. Indiana . . . . . 7:00 p.m.  
 Thursday, July 8 . . . . . at Indiana . . . . . 6:00 p.m.

## ALL-TIME SERIES RECORDS

	TOTAL	HOME	ROAD
Regular Season	18-18	13-6	5-11
Post-Season	6-2	4-2	2-1
<b>TOTAL</b>	<b>24-20</b>	<b>17-8</b>	<b>7-12</b>

## CURRENT STREAKS (REGULAR SEASON ONLY)

SITE	LAST WIN	SCORE	LAST LOSS	SCORE	STREAK
At home	9/4/09	70-63	6/19/09	54-66	Won 1
On the road	5/31/08	74-65	8/15/09	59-82	Lost 2
Overall	9/4/09	70-63	8/15/09	59-82	Won 1

## SERIES FACTS (REGULAR SEASON ONLY)

Largest Winning Margin: . . . . . 37, vs. Indiana, June 18, 2000 (111-74)  
 Largest Losing Margin: . . . . . 31, at Indiana, July 6, 2003 (54-85)  
 Most Points Scored: . . . . . 111, vs. Indiana, June 18, 2000 (111-74)  
 Most Points Allowed: . . . . . 85, at Indiana, July 6, 2003 (54-85) and  
 . . . . . 85, at Indiana, July 16, 2004 (73-85)  
 Fewest Points Scored: . . . . . 54, at Indiana, June 19, 2009 (54-66)  
 Fewest Points Allowed: . . . . . 40, vs. Indiana, August 25, 2005 (55-40)

## SHOCK INDIVIDUAL RECORDS

Points . . . . . 32, Deanna Nolan @ Indiana, June 15, 2005  
 Rebounds . . . . . 18, Cheryl Ford vs. Indiana, June 16, 2006  
 Assists . . . . . 9, Swin Cash @ Indiana, June 9, 2004

## FEVER INDIVIDUAL RECORDS

Points . . . . . 27, Tamika Catchings vs. Indiana, June 2, 2002  
 Rebounds . . . . . 16, Tamika Catchings @ Indiana, June 15, 2005  
 Assists . . . . . 10, Rita Williams @ Indiana, August 12, 2001

## ALL-TIME vs. INDIANA

<b>2000</b>					
June 9	Ind	W			80-76
June 18	Ind	W			111-74
Aug. 7	@ Ind	W			74-63
<b>2001</b>					
June 22	@ Ind	L			56-77
June 23	Ind	L			70-74
Aug. 12	@ Ind	L			66-83
<b>2002</b>					
June 1	@ Ind	L			62-79
June 2	Ind	L			65-78
Aug. 9	Ind	W			55-54
<b>2003</b>					
June 24	Ind	W			68-60
July 6	@ Ind	L			54-85
July 16	@ Ind	W			70-68
Aug. 2	Ind	W			72-58
<b>2004</b>					
June 9	@ Ind	W			83-79
June 12	Ind	W			72-68
June 29	Ind	L			68-69
July 16	@ Ind	L			73-85
<b>2005</b>					
June 15	@ Ind	L			79-84 (OT)
July 15	@ Ind	L			57-62
July 17	Ind	L			58-59
Aug. 25	Ind	W			55-40
<b>2006</b>					
May 20	@ Ind	L			60-67
June 16	Ind	W			71-63
June 29	@ Ind	L			56-66
Aug. 1	Ind	W			70-66
Aug. 17	@ Ind *	W			68-56
Aug. 19	Ind *	W			98-83
<b>2007</b>					
June 16	Ind	L			67-77
July 20	@ Ind	W			89-80
Aug. 11	Ind	W			74-69
Aug. 19	@ Ind	L			66-72
Aug. 31	@ Ind *	L			65-75
Sept. 2	Ind *	W			77-63
Sept. 3	Ind *	W			81-65
<b>2008</b>					
May 21	Ind	W			76-71
May 31	@ Ind	W			74-65
Sept. 5	Ind	W			90-68
Sept. 19	@ Ind *	W			81-72
Sept. 21	Ind *	L			82-89
Sept. 23	Ind *	W			80-61
<b>2009</b>					
Jun 19	Ind	L			54-66
Jun 21	@ Ind	L			70-82
Aug 15	Ind	L			59-82
Sept. 4	@ Ind	W			70-63 (OT)

\* Denotes playoff game

## 2009 RESULTS (1-3)

DATE	SITE	W/L	SCORE	DET. HIGH PTS.	DET. HIGH REB.	DET. HIGH AST	ATL. HIGH PTS.	ATL. HIGH REB	ATL. HIGH AST.
Jun 19	Detroit	L	54-66	Nolan 13	Hornbuckle 10	Hornbuckle/Nolan 2	Catchings 15	Sutton-Brown 9	Catchings 4
					McWilliams-Franklin 10	Smith 2			
Jun 21	Indiana	L	70-82	Nolan 16	Nolan 8	Nolan 6	Douglas 23	Sutton-Brown 9	Catchings 6
Aug 15	Indiana	L	59-82	Zellous 16	Braxton 10	Zellous 3	Douglas 19	Catchings 9	Douglas 4
						McWilliams-Franklin 3			
Sept 4	Detroit	W	70-63 OT	Nolan 22	Ford 12	Nolan 4	Catchings 14	Catchings 12	Catchings 3





# LOS ANGELES SPARKS



888 S. Figueroa St., Suite 2010  
Los Angeles, CA 90017  
Tel: (213) 929-1300 | Fax: (213) 929-1325



**MICHAEL COOPER**  
Head Coach

## DIRECTORY

Owners . . . . . Carla Christofferson, Katherine Goodman  
Vice President/General Manager . . . . . Penny Toler  
Chief Operating Officer . . . . . Allison McGowen  
Head Coach . . . . . Michael Cooper  
Assistant Coaches . . . . . Laura Beeman, Marianne Stanley  
Athletic Trainer . . . . . Rachel Schlachet  
Equipment Manager . . . . . Thomas Archie  
Strength & Conditioning Coach . . . . . Bruce Deziel  
Director of Public Relations . . . . . Alayne Ingram

## GENERAL INFORMATION

Team Colors . . . . . Purple, Teal, Gold  
Arena . . . . . STAPLES Center (13,141)  
Radio Station . . . . . KTLK AM 1150  
Television . . . . . Fox Sports West, FSN Prime Ticket  
Official Web Site . . . . . www.lasparks.com

## BACKGROUND

Founded . . . . . 2007  
2009 Record . . . . . 18-16, 3rd in Western Conference  
2009 Playoffs . . . . . Lost in Western Conference Finals to Phoenix

## SHOCK VS. LOS ANGELES SPARKS

### 2009 RECORD: 1-1

### HOME (1-0)

### AWAY (0-1)

PLAYER	G	GS	MIN	FG	FGA	PCT	FG3	FG3A	3PCT	FT	FTA	PCT	OR	DR	REB	AST	PF	DQ	STL	TO	BLK	PTS	AVG
Nolan	2	2	58	17	34	.500	1	4	.250	7	9	.778	2	5	7	3	7	0	3	6	1	42	21.0
Smith	2	2	56	9	30	.300	4	16	.250	3	3	1.000	3	6	9	3	1	0	2	3	0	25	12.5
Sanni	2	0	49	8	13	.615	0	0	---	4	5	.800	7	6	13	2	7	0	2	3	1	20	10.0
McWilliams	2	2	60	8	19	.421	0	2	.000	3	4	.750	2	11	13	5	3	0	1	3	0	19	9.5
Zellous	2	2	49	4	12	.333	0	2	.000	6	6	1.000	0	6	6	2	8	0	0	3	1	14	7.0
Haynie	2	0	18	3	6	.500	0	3	.000	3	4	.750	1	4	5	3	1	0	0	2	0	9	4.5
Farris	2	2	44	0	3	.000	0	0	---	5	6	.833	1	6	7	4	6	0	2	4	0	5	2.5
Hornbuckle	2	0	54	1	8	.125	0	3	.000	3	4	.750	1	10	11	5	5	0	1	2	0	5	2.5
Kelly (TOT)	4	0	32	1	5	.200	0	0	---	0	0	---	2	2	4	0	5	0	1	2	0	2	0.5
Miller	1	0	8	0	1	.000	0	0	---	0	0	---	0	0	0	0	1	0	1	0	0	0.0	
Pierson	1	0	5	0	2	.000	0	0	---	0	0	---	0	0	0	0	2	0	1	0	1	0	0.0
<b>SHOCK</b>	<b>2</b>	<b>-</b>	<b>400</b>	<b>50</b>	<b>128</b>	<b>.391</b>	<b>5</b>	<b>30</b>	<b>.167</b>	<b>34</b>	<b>41</b>	<b>.829</b>	<b>17</b>	<b>54</b>	<b>71</b>	<b>27</b>	<b>41</b>	<b>0</b>	<b>13</b>	<b>26</b>	<b>4</b>	<b>139</b>	<b>69.5</b>
<b>SPARKS</b>	<b>2</b>	<b>-</b>	<b>400</b>	<b>49</b>	<b>136</b>	<b>.360</b>	<b>10</b>	<b>40</b>	<b>.250</b>	<b>22</b>	<b>31</b>	<b>.710</b>	<b>18</b>	<b>54</b>	<b>72</b>	<b>32</b>	<b>43</b>	<b>0</b>	<b>16</b>	<b>28</b>	<b>5</b>	<b>130</b>	<b>65.0</b>

## LOS ANGELES SPARKS VS. SHOCK

### 2009 RECORD: 1-1

### HOME (1-0)

### AWAY (0-1)

PLAYER	G	GS	MIN	FG	FGA	PCT	FG3	FG3A	3PCT	FT	FTA	PCT	OR	DR	REB	AST	PF	DQ	STL	TO	BLK	PTS	AVG
Thompson	2	2	68	13	30	.433	3	10	.300	3	3	1.000	4	13	17	4	3	0	3	7	0	32	16.0
Lennox	2	2	39	9	20	.450	2	6	.333	3	5	.600	1	9	10	2	6	0	3	2	0	23	11.5
Hayden	2	0	35	7	10	.700	0	0	---	2	4	.500	2	6	8	0	8	0	2	2	2	16	8.0
Leslie	2	2	56	7	22	.318	0	0	---	0	2	.000	3	9	12	2	7	0	0	5	2	14	7.0
Ferdinand-Harris	2	0	37	2	12	.167	1	6	.167	7	8	.875	1	3	4	3	8	0	3	1	0	12	6.0
Milton-Jones	2	2	47	5	15	.333	2	5	.400	0	0	---	2	4	6	5	5	0	4	0	4	12	6.0
Quinn	2	0	47	4	11	.364	1	4	.250	2	3	.667	2	4	6	5	0	0	0	1	1	11	5.5
Harrower	2	2	47	2	11	.182	1	6	.167	5	6	.833	0	3	3	9	3	0	5	1	0	10	5.0
Bobbitt	2	0	19	0	3	.000	0	3	.000	0	0	---	3	2	5	2	3	0	0	1	0	0	0.0
Wisdom-Hylton	2	0	5	0	2	.000	0	0	---	0	0	---	0	1	1	0	0	0	0	0	0	0	0.0
<b>SPARKS</b>	<b>2</b>	<b>-</b>	<b>400</b>	<b>49</b>	<b>136</b>	<b>.360</b>	<b>10</b>	<b>40</b>	<b>.250</b>	<b>22</b>	<b>31</b>	<b>.710</b>	<b>18</b>	<b>54</b>	<b>72</b>	<b>32</b>	<b>43</b>	<b>0</b>	<b>16</b>	<b>28</b>	<b>5</b>	<b>130</b>	<b>65.0</b>
<b>SHOCK</b>	<b>2</b>	<b>-</b>	<b>400</b>	<b>50</b>	<b>128</b>	<b>.391</b>	<b>5</b>	<b>30</b>	<b>.167</b>	<b>34</b>	<b>41</b>	<b>.829</b>	<b>17</b>	<b>54</b>	<b>71</b>	<b>27</b>	<b>41</b>	<b>0</b>	<b>13</b>	<b>26</b>	<b>4</b>	<b>139</b>	<b>69.5</b>

# LOS ANGELES SPARKS

## 2010 SCHEDULE

Tuesday July 13	vs. Los Angeles	6:00 p.m.
Tuesday July 20	at Los Angeles	2:00 p.m.
Friday August 6	at Los Angeles	9:30 p.m.
Saturday August 14	vs. Los Angeles	7:00 p.m.

## ALL-TIME SERIES RECORDS

	TOTAL	HOME	ROAD
Regular Season	10-12	7-5	3-7
Postseason	2-1	2-0	0-1
<b>TOTAL</b>	<b>12-13</b>	<b>9-5</b>	<b>3-8</b>

## CURRENT STREAKS (REGULAR SEASON ONLY)

SITE	LAST WIN	SCORE	LAST LOSS	SCORE	STREAK
At home	6/8/09	81-52	7/22/08	81-84	Won
On the road	6/18/08	79-73	6/6/09	58-78	Lost 1
Overall	6/8/09	81-52	6/6/09	58-78	Won 1

## SERIES FACTS (REGULAR SEASON ONLY)

Largest Winning Margin	. . . . . 29, vs. Los Angeles, June 8, 2009 (81-52)
Largest Losing Margin	. . . . . 22, at Indiana, July 2, 2000 (63-85)
Most Points Scored	. . . . . 89, vs. Los Angeles, June 26, 2001 (89-98, OT)
Most Points Allowed	. . . . . 98, vs. Los Angeles, June 26, 2001 (89-98, OT)
Fewest Points Scored	. . . . . 60, vs. Los Angeles, September 9, 2004 (60-63)
Fewest Points Allowed	. . . . . 59, at Los Angeles, August 9, 1999 (84-59)
	. . . . . 59, vs. Los Angeles, July 21, 2006 (73-59) *

\*At Grand Rapids Van Andel Arena

## SHOCK INDIVIDUAL RECORDS

Points	. . . . . 27, Deanna Nolan vs. Los Angeles, June 8, 2009
Rebounds	. . . . . 15, Cheryl Ford vs. Los Angeles, June 26, 2005
	. . . . . 15, Cheryl Ford vs. Los Angeles, June 17, 2003 (ot)
Assists	. . . . . 7, Swin Cash @ Los Angeles, June 18, 2007
	. . . . . 7, Elaine Powell vs. Los Angeles, June 26, 2005

## SPARKS INDIVIDUAL RECORDS

Points	. . . . . 30, Lisa Leslie @ Los Angeles, August 16, 1998
	. . . . . 30, Lisa Leslie vs. Los Angeles, August 5, 1998
Rebounds	. . . . . 15, Lisa Leslie @ Los Angeles, September 9, 2004
Assists	. . . . . 9, Penny Toler @ Los Angeles, August 16, 1998

## 2009 RESULTS (1-1)

DATE	SITE	W/L	SCORE	DET. HIGH PTS.	DET. HIGH REB.	DET. HIGH AST	ATL. HIGH PTS.	ATL. HIGH REB	ATL. HIGH AST.
Jun 6	Los Angeles	L	58-78	Nolan 15	Sanni 8	McWilliams-Franklin 4	Thompson 18	Lennox 10	Harrower 7
Jun 8	Detroit	W	81-52	Nolan 27	Hornbuckle 7	Haynie/Hornbuckle 3	Thompson 14	Thompson 11	Quinn 3

McWilliams-Franklin 7     Smith 3

## ALL-TIME vs. LOS ANGELES

1998			
July 25	LA	W	69-67
Aug. 5	LA	W	73-61
Aug. 16	@ LA	W	77-76

1999			
July 2	LA	L	81-91
Aug. 9	@ LA	W	84-59

2000			
July 2	@ LA	L	63-85
Aug. 2	LA	L	81-84

2001			
June 26	LA (OT)	L	89-98

2002			
June 11	@ LA	L	80-90

2003			
June 17	LA (OT)	W	87-78
Sept. 12	@ LA *	L	63-75
Sept. 14	LA *	W	62-61
Sept. 16	LA *	W	83-78

2004			
May 29	LA	L	60-63
Sept. 9	@ LA	L	63-81

2005			
June 26	LA	W	79-73
Aug. 19	@ LA	L	67-74

2006			
June 7	@ LA	L	78-86
July 21	LA **	W	73-59

2007			
June 18	@ LA	W	79-73
July 29	LA	W	75-73

2008			
June 11	@ LA	L	73-80
July 22	LA	L	81-84

2009			
Jun 6	@LA	L	58-78
Jun 8	LA	W	81-52

\*Denotes Playoff Game

\*\*At Grand Rapids Van Andel Arena





# MINNESOTA LYNX



600 First Avenue North  
 Minneapolis, MN 55403  
 Tel: (612) 673-1600 | Fax: (612) 673-8407

## DIRECTORY

Owner . . . . . Glen Taylor  
 Chief Operating Officer, Lynx . . . . . Conrad Smith  
 Chief Executive Officer . . . . . Rob Moor  
 President . . . . . Chris Wright  
 Head Coach . . . . . Donald Zierden  
 Assistant Coaches . . . . . Jennifer Gillom, Ed Prohovsky, Jim Peterson  
 Head Athletic Trainer . . . . . Chuck Barta  
 Manager of Basketball Operations and Video . . . . . Katie Alsdurf

## GENERAL INFORMATION

Team Colors . . . . . Green, Blue, Silver, Light Blue, Red  
 Arena . . . . . Target Center (9,181)  
 Radio Station . . . . . BOB 106.1 FM  
 Television . . . . . Fox Sports Net North  
 Official Web Site . . . . . www.lynxbasketball.com

## BACKGROUND

Founded . . . . . 1999  
 2009 Record . . . . . 14-20, 5th in Western Conference  
 2009 Playoffs . . . . . Did not qualify



**DONALD ZIERDEN**  
 Head Coach

### SHOCK VS. MINNESOTA LYNX

PLAYER	G			FG			FG3			FT			OR			AST			PF			DQ			STL			TO			BLK			PTS			AVG		
	G	GS	MIN	FG	FGA	PCT	FG3	FG3A	3PCT	FT	FTA	PCT	OR	DR	REB	AST	PF	DQ	STL	TO	BLK	PTS	AVG																
Nolan	2	2	67	9	29	.310	2	5	.400	11	15	.733	3	7	10	9	6	0	4	3	1	31	15.5																
Ford	2	2	57	11	20	.550	0	0	---	6	10	.600	3	18	21	5	9	0	2	1	1	28	14.0																
McWilliams	2	2	59	12	22	.545	0	2	.000	2	4	.500	4	8	12	8	4	0	2	2	2	26	13.0																
Hornbuckle	2	1	54	9	15	.600	3	4	.750	2	3	.667	2	6	8	3	9	1	1	5	0	23	11.5																
Zellous	2	0	41	7	20	.350	1	4	.250	7	9	.778	2	5	7	5	3	0	0	5	1	22	11.0																
Smith	1	1	32	3	9	.333	0	2	.000	4	4	1.000	0	0	0	4	2	0	0	2	0	10	10.0																
Braxton	2	0	32	5	12	.417	0	0	---	1	1	1.000	4	4	8	5	4	0	0	1	1	11	5.5																
Teasley (TOT)	2	2	37	3	4	.750	2	3	.667	0	0	---	0	3	3	6	3	0	1	6	0	8	4.0																
Teasley (DET)	1	1	24	3	3	1.000	2	2	1.000	0	0	---	0	3	3	4	2	0	0	4	0	8	8.0																
Kelly (TOT)	3	0	29	2	6	.333	0	0	---	6	7	.857	3	0	3	2	3	0	0	0	0	10	3.3																
Kelly (DET)	1	0	1	0	0	---	0	0	---	0	0	---	0	0	0	0	0	0	0	0	0	0	0.0																
Sanni	2	0	16	2	5	.400	0	0	---	0	0	---	2	0	2	1	1	0	0	2	0	4	2.0																
DeForge	1	1	15	0	1	.000	0	1	.000	0	0	---	0	1	1	1	0	0	0	1	0	0	0.0																
Haynie	1	0	2	0	0	---	0	0	---	0	0	---	0	0	0	0	0	0	0	0	0	0	0.0																
<b>SHOCK</b>	<b>2</b>	<b>-</b>	<b>400</b>	<b>61</b>	<b>136</b>	<b>.449</b>	<b>8</b>	<b>20</b>	<b>.400</b>	<b>33</b>	<b>46</b>	<b>.717</b>	<b>20</b>	<b>52</b>	<b>72</b>	<b>45</b>	<b>40</b>	<b>1</b>	<b>9</b>	<b>26</b>	<b>6</b>	<b>163</b>	<b>81.5</b>																
<b>LYNX</b>	<b>2</b>	<b>-</b>	<b>400</b>	<b>54</b>	<b>132</b>	<b>.409</b>	<b>17</b>	<b>43</b>	<b>.395</b>	<b>33</b>	<b>44</b>	<b>.750</b>	<b>16</b>	<b>42</b>	<b>58</b>	<b>28</b>	<b>45</b>	<b>0</b>	<b>10</b>	<b>21</b>	<b>8</b>	<b>158</b>	<b>79.0</b>																

### MINNESOTA LYNX VS. SHOCK

PLAYER	G			FG			FG3			FT			OR			AST			PF			DQ			STL			TO			BLK			PTS			AVG		
	G	GS	MIN	FG	FGA	PCT	FG3	FG3A	3PCT	FT	FTA	PCT	OR	DR	REB	AST	PF	DQ	STL	TO	BLK	PTS	AVG																
McCants	2	0	39	10	17	.588	2	3	.667	4	8	.500	3	5	8	2	4	0	1	1	1	26	13.0																
Houston	2	2	34	9	19	.474	1	4	.250	5	6	.833	1	7	8	1	8	0	0	3	1	24	12.0																
Miller	2	1	46	6	12	.500	3	7	.429	6	6	1.000	0	3	3	5	4	0	2	3	0	21	10.5																
Montgomery	2	1	43	6	13	.462	5	10	.500	0	0	---	0	3	3	3	4	0	1	3	1	17	8.5																
Hollingsworth	2	0	46	5	12	.417	0	0	---	5	10	.500	2	7	9	0	6	0	2	3	1	15	7.5																
Wiggins	2	2	43	3	11	.273	1	4	.250	8	9	.889	2	4	6	4	0	0	2	1	0	15	7.5																
Montana	2	0	36	5	10	.500	2	2	1.000	2	2	1.000	3	4	7	7	5	0	1	2	0	14	7.0																
Hodges	2	2	50	3	12	.250	3	9	.333	0	0	---	2	2	4	5	3	0	1	0	2	9	4.5																
Humphrey (TOT)	3	1	55	6	23	.261	0	6	.000	1	1	1.000	1	4	5	2	11	0	0	3	4	13	4.3																
Humphrey (MIN)	2	1	44	6	19	.316	0	4	.000	1	1	1.000	1	4	5	1	9	0	0	3	2	13	6.5																
Anosike	1	1	18	1	7	.143	0	0	---	2	2	1.000	2	3	5	0	2	0	0	2	0	4	4.0																
<b>LYNX</b>	<b>2</b>	<b>-</b>	<b>400</b>	<b>54</b>	<b>132</b>	<b>.409</b>	<b>17</b>	<b>43</b>	<b>.395</b>	<b>33</b>	<b>46</b>	<b>.717</b>	<b>20</b>	<b>52</b>	<b>72</b>	<b>45</b>	<b>40</b>	<b>1</b>	<b>9</b>	<b>26</b>	<b>6</b>	<b>163</b>	<b>81.5</b>																
<b>SHOCK</b>	<b>2</b>	<b>-</b>	<b>400</b>	<b>61</b>	<b>136</b>	<b>.449</b>	<b>8</b>	<b>20</b>	<b>.400</b>	<b>33</b>	<b>44</b>	<b>.750</b>	<b>16</b>	<b>42</b>	<b>58</b>	<b>28</b>	<b>45</b>	<b>0</b>	<b>10</b>	<b>21</b>	<b>8</b>	<b>158</b>	<b>79.0</b>																

# MINNESOTA LYNX

## 2010 SCHEDULE

Saturday, May 15	vs. Minnesota	7:00 p.m.
Sunday, May 23	at Minnesota	6:00 p.m.
Friday, June 4	vs. Minnesota	7:00 p.m.
Friday, June 18	at Minnesota	7:00 p.m.
Saturday, June 19	vs. Minnesota	7:00 p.m.

## ALL-TIME SERIES RECORDS

	TOTAL	HOME	ROAD
Regular Season	9-10	7-2	2-8
Post-Season	--	--	--
<b>TOTAL</b>	<b>9-10</b>	<b>7-2</b>	<b>2-8</b>

## CURRENT STREAKS (REGULAR SEASON ONLY)

SITE	LAST WIN	SCORE	LAST LOSS	SCORE	STREAK
At home	7/31/09	91-83	8/1/04	58-59	Won 5
On the road	7/7/06	92-80	9/9/09	72-75	Lost 3
Overall	7/31/09	91-83	9/9/09	72-75	Lost 1

## SERIES FACTS (REGULAR SEASON ONLY)

Largest Winning Margin	12, at Minnesota, July 7, 2006 (92-80)
Largest Losing Margin	20, at Minnesota, June 5, 2000 (68-88)
Most Points Scored	98, vs. Minnesota (OT), June 20, 2008 (98-93)
Most Points Allowed	93, vs. Minnesota (OT), June 20, 2008 (98-93)
Fewest Points Scored	51, at Minnesota, June 12, 1999 (51-68)
Fewest Points Allowed	56, vs. Minnesota, August 4, 1999 (59-56)

## SHOCK INDIVIDUAL RECORDS

Points	44, Deanna Nolan vs. Minnesota, May 18, 2008
Rebounds	16, Val Whiting @ Minnesota, June 12, 1999
Assists	8, Elaine Powell @ Minnesota, August 23, 2003 (ot)

## LYNX INDIVIDUAL RECORDS

Points	40, Katie Smith vs. Minnesota, June 17, 2001
Rebounds	12, Kristin Folk @ Minnesota, June 5, 2000
Assists	9, Helen Darling @ Minnesota, July 3, 2004

## 2009 RESULTS (1-1)

DATE	SITE	W/L	SCORE	DET. HIGH PTS.	DET. HIGH REB.	DET. HIGH AST	ATL. HIGH PTS.	ATL. HIGH REB	ATL. HIGH AST.
Jul 31	Detroit	W	91-83	Nolan 22	Ford 9	Nolan 6	Houston 14	Houston 5	Hodges 4
Sept 9	Minnesota	L	72-75	Ford 16	Ford 12	Ford/Teasley 4 Zellous 4	Montanana 12	Mccants 6	Montanana 3

## ALL-TIME vs. MINNESOTA

<b>1999</b>				
June 12	@ Min	L	51-68	
Aug. 4	Min	W	59-56	

<b>2000</b>				
June 5	@ Min	L	68-88	

<b>2001</b>				
June 17	Min	L	63-71	

<b>2002</b>				
July 1	@ Min (OT)	L	80-85	
July 12	Min	W	72-69	

<b>2003</b>				
Aug. 23	@ Min (OT)	W	86-77	

<b>2004</b>				
July 3	@ Min	L	70-78	
Aug. 1	Min	L	58-59	

<b>2005</b>				
July 13	@ Min	L	61-71	
Aug. 11	Min (OT)	W	72-66	

<b>2006</b>				
May 24	Min	W	78-69	
July 7	@Min	W	92-80	

<b>2007</b>				
May 22	Min	W	85-75	
Aug. 16	@Min	L	77-87	

<b>2008</b>				
May 18	@ Min	L	70-84	
June 20	Min (OT)	W	98-93	

<b>2009</b>				
July 31	Min	W	91-83	
Sept. 9	@Min	L	72-75	





# NEW YORK LIBERTY



Two Pennsylvania Plaza  
New York, NY 10121

Tel: (212) 564-WNBA | Fax: (212) 465-6250

## DIRECTORY

President & CEO, Cablevision Systems Corporation; . . . . .  
 Chairman, Madison Square Garden . . . . . James L. Dolan  
 President & General Manager . . . . . Carol Blazejowski  
 Head Coach . . . . . Pat Coyle  
 Assistant Coaches . . . . . Nick DiPillo  
 Head Athletic Trainer/Manager, Basketball Operations . . . . . Lisa White  
 Manager, Scouting & Video Operations . . . . . Catherine Proto  
 Communications Coordinator . . . . . Casey Sherman

## GENERAL INFORMATION

Team Colors . . . . . Seafoam Green, Orange, Black and Blue  
 Arena . . . . . Madison Square Garden (19,763)  
 Television . . . . . MSG Network  
 Official Web Site . . . . . www.nyliberty.com

## BACKGROUND

Founded . . . . . 1997  
 2009 Record . . . . . 13-21, 7th in Eastern Conference  
 2009 Playoffs . . . . . Did not qualify



### PAT COYLE

Head Coach

### SHOCK VS. NEW YORK LIBERTY

### 2009 RECORD: 2-1

### HOME (2-0)

### AWAY (0-1)

PLAYER	G	GS	MIN	FG	FGA	PCT	FG3	FG3A	3PCT	FT	FTA	PCT	OR	DR	REB	AST	PF	DQ	STL	TO	BLK	PTS	AVG
Nolan	3	3	100	26	45	.578	8	17	.471	12	16	.750	4	18	22	9	10	1	3	9	1	72	24.0
Smith	2	2	74	8	26	.308	3	14	.214	4	4	1.000	1	4	5	9	4	0	2	1	2	23	11.5
Braxton	3	0	58	11	16	.688	0	0	---	9	9	1.000	8	13	21	5	9	0	0	8	4	31	10.3
Ford	3	3	84	11	21	.524	0	0	---	6	11	.545	7	13	20	2	11	0	4	9	0	28	9.3
McWilliams	3	3	82	8	16	.500	0	0	---	11	12	.917	4	13	17	9	5	0	1	5	2	27	9.0
Zellous	3	0	52	6	17	.353	1	2	.500	8	8	1.000	2	7	9	5	9	1	3	12	3	21	7.0
Hornbuckle	3	3	106	6	20	.300	5	10	.500	2	4	.500	3	14	17	6	7	0	3	6	1	19	6.3
Sanni	2	0	14	3	4	.750	0	0	---	2	2	1.000	1	1	2	0	1	0	1	1	0	8	4.0
Teasley (TOT)	2	2	55	2	8	.250	2	7	.286	0	0	---	0	2	2	9	4	0	2	4	0	6	3.0
Teasley (DET)	1	1	28	1	5	.200	1	5	.200	0	0	---	0	0	0	4	3	0	0	3	0	3	3.0
Kelly (TOT)	3	0	29	1	4	.250	0	1	.000	6	6	1.000	1	2	3	1	1	0	2	4	0	8	2.7
Kelly (DET)	1	0	6	0	1	.000	0	0	---	2	2	1.000	0	0	0	0	0	0	1	1	0	2	2.0
Farris	1	0	6	0	0	---	0	0	---	0	0	---	0	0	0	0	1	0	1	0	0	0	0.0
Haynie	2	0	15	0	3	.000	0	2	.000	0	0	---	0	2	2	0	2	0	1	2	0	0	0.0
<b>SHOCK</b>	<b>3</b>	<b>-</b>	<b>625</b>	<b>80</b>	<b>174</b>	<b>.460</b>	<b>18</b>	<b>50</b>	<b>.360</b>	<b>56</b>	<b>68</b>	<b>.824</b>	<b>30</b>	<b>85</b>	<b>115</b>	<b>49</b>	<b>62</b>	<b>2</b>	<b>20</b>	<b>59</b>	<b>13</b>	<b>234</b>	<b>78.0</b>
<b>LIBERTY</b>	<b>3</b>	<b>-</b>	<b>625</b>	<b>76</b>	<b>188</b>	<b>.404</b>	<b>28</b>	<b>74</b>	<b>.378</b>	<b>51</b>	<b>59</b>	<b>.864</b>	<b>16</b>	<b>55</b>	<b>71</b>	<b>39</b>	<b>57</b>	<b>0</b>	<b>35</b>	<b>42</b>	<b>5</b>	<b>231</b>	<b>77.0</b>

### NEW YORK LIBERTY VS. SHOCK

### 2009 RECORD: 1-2

### HOME (1-0)

### AWAY (0-2)

PLAYER	G	GS	MIN	FG	FGA	PCT	FG3	FG3A	3PCT	FT	FTA	PCT	OR	DR	REB	AST	PF	DQ	STL	TO	BLK	PTS	AVG
Carson	3	3	83	14	34	.412	4	12	.333	10	10	1.000	0	5	5	5	7	0	5	5	0	42	14.0
Christon	3	3	85	8	20	.400	4	12	.333	21	21	1.000	1	6	7	3	5	0	3	6	1	41	13.7
Kraayeveld	3	2	82	11	26	.423	9	19	.474	2	2	1.000	2	7	9	5	10	0	3	4	1	33	11.0
Moore	3	3	89	10	29	.345	6	16	.375	0	4	.000	2	5	7	10	5	0	10	6	0	26	8.7
McCarville	2	2	49	6	15	.400	0	0	---	5	5	1.000	3	5	8	6	8	0	1	3	2	17	8.5
Jackson	3	1	45	8	15	.533	0	0	---	5	6	.833	2	6	8	1	5	0	2	3	1	21	7.0
Vaughn	3	1	55	9	13	.692	0	0	---	3	4	.750	5	3	8	2	6	0	1	2	0	21	7.0
Mitchell	3	0	34	3	11	.273	1	6	.167	2	2	1.000	0	4	4	3	3	0	2	2	0	9	3.0
Spencer	3	0	52	3	11	.273	3	7	.429	0	0	---	1	5	6	1	2	0	1	3	0	9	3.0
Battle	3	0	34	2	9	.222	1	2	.500	3	4	.750	0	5	5	3	2	0	4	3	0	8	2.7
Larkins	3	0	19	2	5	.400	0	0	---	0	1	.000	0	4	4	0	4	0	3	3	0	4	1.3
<b>LIBERTY</b>	<b>3</b>	<b>-</b>	<b>625</b>	<b>76</b>	<b>188</b>	<b>.404</b>	<b>28</b>	<b>74</b>	<b>.378</b>	<b>51</b>	<b>59</b>	<b>.864</b>	<b>16</b>	<b>55</b>	<b>71</b>	<b>39</b>	<b>57</b>	<b>0</b>	<b>35</b>	<b>42</b>	<b>5</b>	<b>231</b>	<b>77.0</b>
<b>SHOCK</b>	<b>3</b>	<b>-</b>	<b>625</b>	<b>80</b>	<b>174</b>	<b>.460</b>	<b>18</b>	<b>50</b>	<b>.360</b>	<b>56</b>	<b>68</b>	<b>.824</b>	<b>30</b>	<b>85</b>	<b>115</b>	<b>49</b>	<b>62</b>	<b>2</b>	<b>20</b>	<b>59</b>	<b>13</b>	<b>234</b>	<b>78.0</b>

# NEW YORK LIBERTY

## 2010 SCHEDULE

Friday, June 25 . . . . . vs. New York . . . . . 7:00 p.m.  
 Thursday, August 18 . . . . . at New York . . . . . 6:30 p.m.

## ALL-TIME SERIES RECORDS

	TOTAL	HOME	ROAD
Regular Season	25-18	18-5	7-13
Post-Season	5-4	4-1	1-3
<b>TOTAL</b>	<b>30-22</b>	<b>22-6</b>	<b>8-16</b>

## CURRENT STREAKS (REGULAR SEASON ONLY)

SITE	LAST WIN	SCORE	LAST LOSS	SCORE	STREAK
At home	9/10/09	94-87 OT	7/6/07	81-82 (OT)	Won 5
On the road	9/14/08	61-59	7/2/09	64-80	Lost 1
Overall	9/10/09	94-87 (OT)	7/2/09	64-80	Won 2

## SERIES FACTS (REGULAR SEASON ONLY)

Largest Winning Margin . . . . . 20, vs. New York, June 28, 1999 (91-71)  
 Largest Losing Margin . . . . . 22, at New York, Aug. 24, 2007\* (51-73)  
 Most Points Scored . . . . . 94, vs. New York, September 10, 2009 (94-87 OT)  
 Most Points Allowed . . . . . 87, vs. New York, August 10, 2003 (90-87 OT)  
 Fewest Points Scored . . . . . 51, at New York, Aug. 24, 2007\* (51-73)  
 Fewest Points Allowed . . . . . 53, vs. New York, August 6, 2006 (65-53)

\* Denotes Playoff Game

## SHOCK INDIVIDUAL RECORDS

Points . . . . . 34, Deanna Nolan vs. New York, June 3, 2005 (ot)  
 . . . . . 34, Deanna Nolan vs New York, September 10, 2009  
 Rebounds . . . . . 18, Three times, most recently  
 . . . . . Cheryl Ford vs. New York, July 18, 2007  
 Assists . . . . . 8, Deanna Nolan vs. New York, July 6, 2007  
 . . . . . 8, Dominique Canty vs. New York, August 9, 2000

## LIBERTY INDIVIDUAL RECORDS

Points . . . . . 26, Sophia Witherspoon vs. New York, August 19, 1998  
 Rebounds . . . . . 12, Four times, most recently  
 . . . . . Janel McCarville vs. New York, July 6, 2007  
 Assists . . . . . 10, Teresa Weatherspoon @ New York, August 1, 2001  
 . . . . . 10, Teresa Weatherspoon @ New York, June 20, 1999

## ALL-TIME vs. NEW YORK

<b>1998</b>			
July 1	NY	W	82-65
July 6	@ NY	L	56-59
July 26	@ NY	L	62-78
Aug. 19	NY	W	82-68
<b>1999</b>			
June 20	@ NY	L	62-69
June 28	NY	W	91-71
Aug. 13	NY	L	56-60
Aug. 15	@ NY	W	63-57
<b>2000</b>			
June 7	NY	L	69-73
June 21	@ NY	W	67-63
Aug. 9	NY	W	66-63
<b>2001</b>			
July 2	@ NY	L	60-66
July 18	NY	L	67-80
Aug. 1	@ NY	L	63-66
<b>2002</b>			
June 5	@ NY	L	59-60
June 9	NY	L	63-70
July 10	NY	W	66-63
<b>2003</b>			
June 20	NY	W	88-83
June 27	@ NY	W	75-69
Aug. 1	@ NY	W	62-60
Aug. 10	NY (OT)	W	90-87
<b>2004</b>			
May 26	@ NY	L	52-64
July 24	@ NY	L	69-78
July 30	NY	W	88-79
Sept. 14	NY (OT)	W	82-71
Sept. 24	NY *	L	62-75
Sept. 26	@ NY *	W	76-66
Sept. 28	@ NY *	L	64-66
<b>2005</b>			
May 22	@ NY	W	78-71
June 3	NY	(OT)	W
68-66			
July 12	@ NY	L	69-72
Aug. 7	NY	W	72-67
<b>2006</b>			
June 1	NY	W	64-63
Aug. 3	@ NY	L	67-75
Aug. 6	NY	W	65-53
<b>2007</b>			
June 8	@ NY	W	67-57
July 6	NY (OT)	L	81-82
July 18	NY (OT)	W	87-82
Aug. 12	@ NY	L	84-85
Aug. 24	@ NY *	L	51-73
Aug. 26	NY *	W	76-73
Aug. 28	NY *	(OT)	W
71-70			
<b>2008</b>			
May 25	NY	W	72-62
July 12	@ NY	L	64-74
Aug. 29	NY	W	83-69
Sept. 14	@ NY	W	61-59
Sept. 26	@ NY *	L	56-60
Sept. 28	NY *	W	64-55
Sept. 29	NY *	W	75-73
<b>2009</b>			
July 2	@ NY	L	64-80
Aug. 4	NY	W	76-64
Sept.	NY	W	94-87

\* Denotes Playoff Game

## 2009 RESULTS (2-1)

DATE	SITE	W/L	SCORE	DET. HIGH PTS.	DET. HIGH REB.	DET. HIGH AST	ATL. HIGH PTS.	ATL. HIGH REB	ATL. HIGH AST.
Jul 2	New York	L	64-80	Ford 13	Hornbuckle/Ford 10	Smith 5	Christon 25	Kraayeveld 5	McCarville 5
Aug 4	Detroit	W	76-64	Nolan 26	Nolan 14	Nolan/Smith 4	Christon 14	Christon 4	Christon 1
						McWilliams-Franklin 4			
Sep 10	Detroit	W	94-87 OT	Nolan 34	McWilliams-Franklin 8	Zellous 5	Essence Carson 28	Vaughn 4	Moore 6
					Braxton 8	Hornbuckle 5			





# PHOENIX MERCURY



201 E. Jefferson Street  
Phoenix, AZ 85004  
Tel: (602) 514-8333 | Fax: (602) 379-7540



**COREY GAINES**  
Head Coach

## DIRECTORY

Managing Partner . . . . . Robert Sarver  
President and COO, Phoenix Suns . . . . . Rick Welts  
President and COO, Phoenix Mercury . . . . . Jay Parry  
General Manager . . . . . Ann Meyers Drysdale  
Head Coach . . . . . Corey Gaines  
Assistant Coaches . . . . . Julie Brase-Hairgrove, Bridget Pettis  
Head Athletic Trainer . . . . . Tamara Pool  
Basketball Communications Manager . . . . . Eric Barkyoub  
Public/Community Relations Manager . . . . . Lesley Factor

## GENERAL INFORMATION

Team Colors . . . . . Chartreuse, Black, Purple, Red and Silver  
Arena . . . . . US Airways Center (9,473)  
Radio Station . . . . . phoenixmercury.com  
Television . . . . . Fox Sports Net-Arizona  
Official Web Site . . . . . www.PhoenixMercury.com

## BACKGROUND

Founded . . . . . 1997  
2009 Record . . . . . 23-11, 1st in Western Conference  
2009 Playoffs . . . . . WNBA Champions -- Defeated Indiana in WNBA Finals

## SHOCK VS. PHOENIX MERCURY

### 2009 RECORD: 1-1

### HOME (1-0)

### AWAY (0-1)

PLAYER	G	GS	MIN	FG	FGA	PCT	FG3	FG3A	3PCT	FT	FTA	PCT	OR	DR	REB	AST	PF	DQ	STL	TO	BLK	PTS	AVG
Smith	1	1	36	8	15	.533	4	9	.444	1	2	.500	0	2	2	5	4	0	1	5	0	21	21.0
Nolan	2	2	67	14	28	.500	4	10	.400	3	4	.750	1	3	4	6	6	0	1	4	1	35	17.5
Ford	2	2	58	14	28	.500	0	0	---	2	6	.333	7	12	19	5	10	0	3	7	0	30	15.0
Braxton	2	0	36	12	23	.522	0	0	---	4	5	.800	5	8	13	3	2	0	2	2	1	28	14.0
McWilliams	2	2	55	10	17	.588	0	1	.000	4	6	.667	5	13	18	7	3	0	2	2	0	24	12.0
Zellous	2	0	48	8	23	.348	0	6	.000	2	3	.667	1	4	5	5	6	0	3	3	3	18	9.0
Teasley (TOT)	1	1	28	3	5	.600	2	4	.500	0	0	---	0	3	3	5	3	0	1	1	1	8	8.0
Teasley (DET)	1	1	28	3	5	.600	2	4	.500	0	0	---	0	3	3	5	3	0	1	1	1	8	8.0
Kelly (TOT)	4	2	56	6	19	.316	0	0	---	12	15	.800	6	5	11	3	11	0	1	3	0	24	6.0
Kelly (DET)	1	0	12	2	7	.286	0	0	---	4	5	.800	1	0	1	1	1	0	1	0	0	8	8.0
Hornbuckle	2	1	50	4	14	.286	2	5	.400	1	2	.500	3	7	10	6	3	0	4	1	0	11	5.5
Haynie	1	0	9	1	2	.500	0	1	.000	2	2	1.000	0	1	1	1	0	0	1	0	0	4	4.0
Sanni	1	0	11	2	4	.500	0	0	---	0	0	---	1	0	1	1	2	0	1	1	0	4	4.0
DeForge	1	1	16	0	3	.000	0	1	.000	0	0	---	1	2	3	2	1	0	0	0	0	0	0.0
<b>SHOCK</b>	<b>2</b>	<b>-</b>	<b>425</b>	<b>78</b>	<b>169</b>	<b>.462</b>	<b>12</b>	<b>37</b>	<b>.324</b>	<b>23</b>	<b>35</b>	<b>.657</b>	<b>25</b>	<b>55</b>	<b>80</b>	<b>47</b>	<b>41</b>	<b>0</b>	<b>20</b>	<b>26</b>	<b>6</b>	<b>191</b>	<b>95.5</b>
<b>MERCURY</b>	<b>2</b>	<b>-</b>	<b>425</b>	<b>68</b>	<b>156</b>	<b>.436</b>	<b>20</b>	<b>46</b>	<b>.435</b>	<b>40</b>	<b>46</b>	<b>.870</b>	<b>21</b>	<b>54</b>	<b>75</b>	<b>37</b>	<b>38</b>	<b>0</b>	<b>15</b>	<b>29</b>	<b>11</b>	<b>196</b>	<b>98.0</b>

## PHOENIX MERCURY VS. SHOCK

### 2009 RECORD: 1-1

### HOME (1-0)

### AWAY (0-1)

PLAYER	G	GS	MIN	FG	FGA	PCT	FG3	FG3A	3PCT	FT	FTA	PCT	OR	DR	REB	AST	PF	DQ	STL	TO	BLK	PTS	AVG
Pondexter	2	2	70	16	36	.444	4	11	.364	15	16	.938	1	9	10	12	4	0	3	7	0	51	25.5
Taurasi	1	1	30	5	13	.385	2	7	.286	8	8	1.000	0	6	6	6	3	0	1	6	1	20	20.0
Willingham	2	2	55	15	28	.536	0	0	---	4	5	.800	5	9	14	3	6	0	2	1	0	34	17.0
Johnson	2	2	51	8	18	.444	5	6	.833	2	2	1.000	3	5	8	6	1	0	1	2	0	23	11.5
T. Smith	2	2	58	9	18	.500	4	7	.571	1	2	.500	4	9	13	3	5	0	1	3	5	23	11.5
Taylor	1	0	26	4	11	.364	1	3	.333	2	3	.667	1	2	3	1	1	0	1	2	0	11	11.0
Swanier	2	0	26	5	8	.625	4	5	.800	2	2	1.000	2	5	7	4	2	0	0	3	0	16	8.0
Bonner	2	0	44	5	15	.333	0	1	.000	5	6	.833	5	5	10	1	6	0	3	3	1	15	7.5
Ohlde	2	0	29	1	3	.333	0	0	---	1	2	.500	0	3	3	1	6	0	1	2	4	3	1.5
Mazzante	2	1	35	0	6	.000	0	6	.000	0	0	---	0	1	1	0	3	0	2	0	0	0	0.0
B. Smith	1	0	3	0	0	---	0	0	---	0	0	---	0	0	0	0	1	0	0	0	0	0	0.0
<b>MERCURY</b>	<b>2</b>	<b>-</b>	<b>425</b>	<b>68</b>	<b>156</b>	<b>.436</b>	<b>20</b>	<b>46</b>	<b>.435</b>	<b>40</b>	<b>46</b>	<b>.870</b>	<b>21</b>	<b>54</b>	<b>75</b>	<b>37</b>	<b>38</b>	<b>0</b>	<b>15</b>	<b>29</b>	<b>11</b>	<b>196</b>	<b>98.0</b>
<b>SHOCK</b>	<b>2</b>	<b>-</b>	<b>425</b>	<b>78</b>	<b>169</b>	<b>.462</b>	<b>12</b>	<b>37</b>	<b>.324</b>	<b>23</b>	<b>35</b>	<b>.657</b>	<b>25</b>	<b>55</b>	<b>80</b>	<b>47</b>	<b>41</b>	<b>0</b>	<b>20</b>	<b>26</b>	<b>6</b>	<b>191</b>	<b>95.5</b>



# PHOENIX MERCURY

## 2010 SCHEDULE

Tuesday, May 25	vs. Phoenix	6:00 p.m.
Saturday, June 12	at Phoenix	9:00 p.m.
Saturday, July 17	at Phoenix	9:00 p.m.
Thursday, July 22	vs. Phoenix	7:00 p.m.

## ALL-TIME SERIES RECORDS

	TOTAL	HOME	ROAD
Regular Season	10-14	6-5	4-9
Post-Season	2-3	1-2	1-1
TOTAL	12-17	7-7	5-10

## CURRENT STREAKS (REGULAR SEASON ONLY)

SITE	LAST WIN	SCORE	LAST LOSS	SCORE	STREAK
At home	9/1/09	101-99	7/6/06	76-91	Won 3
On the road	6/14/08	89-79	7/18/09	90-97 (OT)	Lost 1
Overall	9/1/09	101-99	7/18/09	90-97 (OT)	Won 1

## SERIES FACTS (REGULAR SEASON ONLY)

Largest Winning Margin	29, vs. Phoenix, July 8, 2007 (111-82)
Largest Losing Margin	28, vs. Phoenix, September 8, 2007* (70-98)
Most Points Scored	111, vs. Phoenix, July 8, 2007 (111-82)
Most Points Allowed	108, vs. Phoenix, September 16, 2007* (92-108)
Fewest Points Scored	51, at Phoenix, August 16, 2005 (51-58)
Fewest Points Allowed	58, at Phoenix, August 16, 2005 (51-58)

\* Denotes Playoff Game

## SHOCK INDIVIDUAL RECORDS

Points	28, Tasha Humphrey @ Phoenix, June 14, 2008
Rebounds	15, Cheryl Ford @ Phoenix, June 9, 2006
Assists	15, Alexis Hornbuckle @ Phoenix, June 14, 2008
	8, Shannon Johnson vs. Phoenix, July 8, 2007
	8, Sandy Brondello vs. Phoenix, July 8, 1998
	8, Deanna Nolan @ Phoenix, June 14, 2008

## MERCURY INDIVIDUAL RECORDS

Points	35, Cappie Pondexter @ Phoenix, July 6, 2006
Rebounds	13, Jennifer Gillom vs. Phoenix, June 26, 1999
Assists	9, Tamicha Jackson vs. Phoenix, June 28, 2003

## 2009 RESULTS (1-1)

DATE	SITE	W/L	SCORE	DET. HIGH PTS.	DET. HIGH REB.	DET. HIGH AST	ATL. HIGH PTS.	ATL. HIGH REB	ATL. HIGH AST.
Jul 18	Phoenix	L	90-97 OT	Smith 21	McWilliams-Franklin 12	Smith 5	Pondexter 26	Pondexter 7	Pondexter 8
Sept. 1	Detroit	W	101-99	Ford 22	Ford 11	Zellous/Teasley 5	Pondexter 25	Smith 7	Taurasi 6

## ALL-TIME vs. PHOENIX

### 1998

July 8	Pho	L	76-78
July 15	@ Pho	L	60-73
Aug. 14	@ Pho	L	59-84

### 1999

June 26	Pho	L	60-66
Aug. 11	@ Pho	L	57-68

### 2000

July 6	@ Pho	L	69-81
--------	-------	---	-------

### 2001

June 29	Pho	W	75-71
July 26	@ Pho	L	62-63

### 2002

June 13	@ Pho	L	67-70
Aug. 4	Pho	W	91-75

### 2003

June 28	Pho	L	65-68
Aug. 13	@ Pho	W	78-76

### 2004

Sept. 1	Pho	L	58-63
Sept. 11	@ Pho	W	80-72

### 2005

July 31	Pho	W	66-63
Aug. 16	@ Pho	L	51-58

### 2006

June 9	@ Pho	L	79-93
July 6	Pho	L	76-91

### 2007

June 22	@ Pho	W	87-84
July 8	Pho	W	111-82
Sept. 5	Pho*	W	108-100
Sept. 8	Pho*	L	70-98
Sept. 11	@ Pho*	W	88-83
Sept. 13	@ Pho*	L	76-77
Sept. 16	Pho*	L	92-108

### 2008

June 14	@ Pho	W	89-79
Sept. 9	Pho	W	89-78

### 2009

Jul 18	@ Pho	L	90-97 (OT)
Sept.	Pho	W	101-99

\*Denotes Playoff Game





# SAN ANTONIO SILVER STARS



AT&T Center  
One AT&T Center  
San Antonio, TX 78219  
Tel: (210) 444-5000 | Fax: (210) 444-5003



**DAN HUGHES**  
Head Coach

## DIRECTORY

- Owner . . . . . Spurs Sports & Entertainment
- Chairman & CEO . . . . . Peter Holt
- Executive Vice President/Business Operations, Governor . . . . . Russ Bookbinder
- General Manager/Head Coach . . . . . Dan Hughes
- Assistant Coaches . . . . . Sandy Brondello, Olaf Lange
- Head Athletic Trainer . . . . . Tonya Holley
- Strength and Conditioning Coach . . . . . Mike Ekanem
- Equipment Manager . . . . . Will Grove
- Media Service Manager . . . . . Leigh Anne Gullett

## GENERAL INFORMATION

- Team Colors . . . . . Silver and Black
- Arena . . . . . AT&T Center (18,797)
- Radio Station . . . . . KTRK 760-AM
- Television . . . . . KMYS (My35)
- Official Web Site . . . . . www.sasilverstars.com

## BACKGROUND

- Founded . . . . . 1997 Utah Starzz, 2003 San Antonio Silver Stars
- 2009 Record . . . . . 15-19, 4th in Western Conference
- 2009 Playoffs . . . . . Lost in First Round to Phoenix

## SHOCK VS. SILVER STARS

PLAYER	G			FG			FG3			FT			OR			REB			AST			PF			DQ			STL			TO			BLK			PTS			AVG		
	1	2	3	1	2	3	1	2	3	1	2	3	1	2	3	1	2	3	1	2	3	1	2	3	1	2	3	1	2	3	1	2	3	1	2	3	1	2	3	1	2	3
Smith	1	1	32	10	15	.667	6	9	.667	5	6	.833	0	1	1	3	3	0	0	0	0	3	3	0	0	0	0	0	0	0	0	0	0	0	0	0	0	0	0	31	31.0	
Nolan	2	2	74	16	39	.410	6	14	.429	5	5	1.000	2	8	10	10	5	0	2	0	2	0	2	0	2	0	1	4	3	21.5												
McWilliams	2	2	68	11	21	.524	0	0	---	1	1	1.000	4	9	13	3	7	0	2	4	2	4	2	4	2	4	2	23	11.5													
Zellous	2	0	52	6	15	.400	2	4	.500	9	10	.900	1	3	4	5	4	0	1	5	1	5	1	23	11.5																	
Braxton	2	0	44	8	13	.615	0	0	---	4	6	.667	4	6	10	1	6	0	2	3	1	20	10.0																			
Hornbuckle	2	2	62	7	15	.467	3	6	.500	3	4	.750	2	5	7	10	6	0	4	4	1	20	10.0																			
Ford	2	2	36	4	9	.444	0	0	---	2	4	.500	0	7	7	1	9	0	2	4	0	10	5.0																			
Teasley (TOT)	2	1	35	3	5	.600	2	4	.500	0	0	---	1	2	3	5	2	0	1	1	2	8	4.0																			
Teasley (DET)	2	1	35	3	5	.600	2	4	.500	0	0	---	1	2	3	5	2	0	1	1	2	8	4.0																			
Sanni	2	0	8	2	2	1.000	0	0	---	2	4	.500	0	2	2	0	4	0	0	0	0	6	3.0																			
Kelly (TOT)	4	0	33	3	5	.600	0	0	---	1	2	.500	0	2	2	2	9	0	3	8	0	7	1.8																			
Kelly (DET)	2	0	14	1	1	1.000	0	0	---	1	2	.500	0	0	0	2	6	0	5	0	3	1.5																				
<b>SHOCK</b>	<b>2</b>	<b>-</b>	<b>425</b>	<b>68</b>	<b>135</b>	<b>.504</b>	<b>19</b>	<b>37</b>	<b>.514</b>	<b>32</b>	<b>42</b>	<b>.762</b>	<b>14</b>	<b>43</b>	<b>57</b>	<b>40</b>	<b>52</b>	<b>0</b>	<b>14</b>	<b>27</b>	<b>8</b>	<b>187</b>	<b>93.5</b>																			
<b>SILVER STARS</b>	<b>2</b>	<b>-</b>	<b>425</b>	<b>63</b>	<b>135</b>	<b>.467</b>	<b>16</b>	<b>48</b>	<b>.333</b>	<b>42</b>	<b>49</b>	<b>.857</b>	<b>19</b>	<b>44</b>	<b>63</b>	<b>42</b>	<b>44</b>	<b>0</b>	<b>9</b>	<b>30</b>	<b>3</b>	<b>184</b>	<b>92.0</b>																			

## SILVER STARS VS. SHOCK

PLAYER	G			FG			FG3			FT			OR			REB			AST			PF			DQ			STL			TO			BLK			PTS			AVG		
	1	2	3	1	2	3	1	2	3	1	2	3	1	2	3	1	2	3	1	2	3	1	2	3	1	2	3	1	2	3	1	2	3	1	2	3	1	2	3	1	2	3
Young	2	2	73	18	34	.529	2	6	.333	12	15	.800	3	8	11	1	2	0	1	4	0	50	25.0																			
Hammon	2	2	68	14	23	.609	6	9	.667	12	13	.923	2	1	3	12	4	0	1	5	0	46	23.0																			
Wauters	2	2	57	14	21	.667	0	1	.000	5	5	1.000	7	7	14	4	7	0	2	10	0	33	16.5																			
Snell	1	0	25	4	12	.333	2	10	.200	3	4	.750	2	1	3	2	3	0	2	1	0	13	13.0																			
Crossley	2	0	15	4	9	.444	2	4	.500	0	0	---	0	0	0	0	1	0	0	0	0	10	5.0																			
Johnson	2	2	37	2	7	.286	2	4	.250	2	2	1.000	1	5	6	4	6	0	0	1	7	3.5																				
Lawson-Wade	2	1	32	2	7	.286	2	5	.400	1	2	.500	0	1	1	3	2	0	1	3	0	7	3.5																			
Perperoglou	2	1	45	2	7	.286	0	3	.000	3	3	1.000	1	4	5	2	7	0	0	3	1	7	3.5																			
Frazee	1	0	12	1	2	.500	1	1	1.000	0	0	---	0	3	3	0	3	0	0	0	0	3	3.0																			
Riley	2	0	22	2	6	.333	0	2	.000	2	2	1.000	2	9	11	1	3	0	1	2	1	6	3.0																			
Darling	2	0	38	0	7	.000	0	3	.000	2	3	.667	1	5	6	13	6	0	1	0	0	2	1.0																			
<b>SILVER STARS</b>	<b>2</b>	<b>-</b>	<b>425</b>	<b>63</b>	<b>135</b>	<b>.467</b>	<b>16</b>	<b>48</b>	<b>.333</b>	<b>42</b>	<b>49</b>	<b>.857</b>	<b>19</b>	<b>44</b>	<b>63</b>	<b>42</b>	<b>44</b>	<b>0</b>	<b>9</b>	<b>30</b>	<b>3</b>	<b>184</b>	<b>92.0</b>																			
<b>SHOCK</b>	<b>2</b>	<b>-</b>	<b>425</b>	<b>68</b>	<b>135</b>	<b>.504</b>	<b>19</b>	<b>37</b>	<b>.514</b>	<b>32</b>	<b>42</b>	<b>.762</b>	<b>14</b>	<b>43</b>	<b>57</b>	<b>40</b>	<b>52</b>	<b>0</b>	<b>14</b>	<b>27</b>	<b>8</b>	<b>184</b>	<b>92.0</b>																			

# SAN ANTONIO SILVER STARS

## 2010 SCHEDULE

Thursday, May 20	vs. San Antonio	11:30 a.m.
Friday, June 11	at San Antonio	7:00 p.m.
Friday, July 16	at San Antonio	7:00 p.m.
Friday, July 30	vs. San Antonio	7:00 p.m.
Friday, August 13	at San Antonio	7:00 p.m.

## ALL-TIME SERIES RECORDS

	TOTAL	HOME	ROAD
Regular Season	15-8	7-4	8-4
Post-Season	3-0	1-0	2-0
<b>TOTAL</b>	<b>18-8</b>	<b>8-4</b>	<b>10-4</b>

## CURRENT STREAKS (REGULAR SEASON ONLY)

SITE	LAST WIN	SCORE	LAST LOSS	SCORE	STREAK
At home	8/23/09	99-84	7/27/08	64-76	Won 1
On the road	7/31/07	84-79	8/29/09	88-100 (OT)	Lost 3
Overall	8/23/09	99-84	8/29/09	88-100 (OT)	Lost 1

## SERIES FACTS (REGULAR SEASON ONLY)

Largest Winning Margin	19, at San Antonio, June 7, 2003 (74-55)
Largest Losing Margin	18, at San Antonio (Utah), July 8, 2002 (76-94)
Most Points Scored	99, vs. San Antonio, July 1, 2003 (99-88)
	99, vs. San Antonio, Aug 23, 2009 (99-84)
Most Points Allowed	104, at San Antonio (Utah), July 6, 1999 (94-104, 2OT)
Fewest Points Scored	60, at San Antonio, August 13, 2005 (60-59)
Fewest Points Allowed	55, at San Antonio, June 7, 2003 (74-55)

## SHOCK INDIVIDUAL RECORDS

Points	33, Sandy Brondello @ Utah (2OT), 7/6/99
Rebounds	22, Cheryl Ford @ San Antonio, 5/22/04
Assists	10, Deanna Nolan vs. San Antonio, 5/24/05

## SILVER STARS INDIVIDUAL RECORDS

Points	32, Becky Hammon, vs. San Antonio 8/29/09
Rebounds	16, Erin Buescher vs. San Antonio, 7/1/07
	16, Margo Dydek @ Utah (2OT), 7/6/99
Assists	10, Debbie Black @ Utah (2OT), 7/6/99

## 2009 RESULTS (1-1)

DATE	SITE	W/L	SCORE	DET. HIGH PTS.	DET. HIGH REB.	DET. HIGH AST	ATL. HIGH PTS.	ATL. HIGH REB	ATL. HIGH AST.
Aug 23	Detroit	W	99-84	Smith 31	McWilliams-Franklin 7	Hornbuckle 7	Young 19	Young 5	Darling 7
Aug 29	San Antonio	L	88-100 (OT)	Nolan 34	Braxton 7	Teasley 5	Hammon 32	Wauters 11	Hammon 9

## ALL-TIME vs. SAN ANTONIO

### 1998

July 13	@ Utah	W	74-67
July 17	Utah	W	79-67
Aug. 10	@ Utah	W	77-73

### 1999

July 6	@ Utah (2OT)	L	94-104
July 21	Utah	W	86-77

### 2000

July 7	@ Utah	W	73-69
2001			
Aug. 7	Utah	L	69-76

### 2002

July 8	@ Utah	L	76-94
July 23	Utah	L	75-86

### 2003

June 7	@ SA	W	74-55
July 1	SA	W	99-88

### 2004

May 22	@ SA	W	73-60
July 18	SA	W	77-71

### 2005

May 24	SA	W	74-65
Aug. 13	@ SA	W	60-59

### 2006

June 27	@ SA	W	63-59
July 16	SA	W	77-67

### 2007

July 1	SA	L	68-71
July 31	@ SA	W	84-79

### 2008

July 1	@ SA (OT)	L	72-79
July 27	SA	L	64-76
Oct. 1	@ SA *	W	77-69
Oct. 3	@ SA *	W	69-61
Oct. 5	SA *	W	76-61

### 2009

Aug. 23	SA	W	99-84
Aug. 29	@ SA	L	88-100 (OT)

\*Denotes Playoff Game





# SEATTLE STORM



3421 Thorndyke Ave. W.  
Seattle, WA 98119  
Tel: (206) 217-WNBA | Fax: (206) 281-5817



**BRIAN AGLER**  
Head Coach

## DIRECTORY

- Ownership . . . . . Force 10 Hoops L.L.C.
- Chairperson . . . . . Anne Levinson
- Chief Executive Officer, Storm . . . . . Karen Bryant
- Head Coach & Director of Player Personnel . . . . . Brian Agler
- Assistant Coaches . . . . . Shelley Patterson, Nancy Darsch
- Director of Basketball Operations . . . . . Missy Bequette
- Head Athletic Trainer . . . . . Tom Spencer
- Strength & Conditioning Coach . . . . . TBD
- Equipment Manager/Video Coordinator . . . . . Danielle Yellam
- Public Relations Manager . . . . . Jennifer Carroll

## GENERAL INFORMATION

- Team Colors . . . . . Storm Green, Storm Gold, Storm Red, Storm Bronze
- Arena . . . . . KeyArena at Seattle Center (9,686)
- Radio Station . . . . . SportsRadio KKNW 1150 AM
- Television . . . . . TBD
- Official Web Site . . . . . www.storm.wnba.com

## BACKGROUND

- Founded . . . . . 2000
- 2009 Record . . . . . 20-14, 2nd in Western Conference
- 2009 Playoffs . . . . . Lost in First Round to Los Angeles

## SHOCK VS. SEATTLE STORM

### 2009 RECORD: 1-1

### HOME (0-1)

### AWAY (1-0)

PLAYER	G	GS	MIN	FG	FGA	PCT	FG3	FG3A	3PCT	FT	FTA	PCT	OR	DR	REB	AST	PF	DQ	STL	TO	BLK	PTS	AVG
Nolan	2	2	69	16	36	.444	3	9	.333	5	6	.833	0	10	10	7	5	0	6	8	2	40	20.0
Smith	2	2	73	7	18	.389	3	9	.333	7	7	1.000	1	2	3	9	4	0	1	4	0	24	12.0
Zellous	2	0	48	6	12	.500	0	1	.000	11	11	1.000	2	7	9	1	8	0	0	3	2	23	11.5
McWilliams	2	2	55	9	14	.643	0	0	---	1	1	1.000	3	7	10	6	8	0	1	3	0	19	9.5
DeForge	1	1	18	3	4	.750	0	0	---	0	0	---	0	1	1	1	1	0	0	2	0	6	6.0
Ford	2	2	58	4	10	.400	0	0	---	4	12	.333	0	9	9	1	3	0	0	3	0	12	6.0
Kelly (TOT)	4	2	63	3	12	.250	0	0	---	14	18	.778	3	5	8	2	6	0	2	5	1	20	5.0
Braxton	2	0	37	4	7	.571	0	0	---	0	2	.000	2	4	6	4	4	0	1	7	0	8	4.0
Hornbuckle	2	1	26	2	5	.400	0	1	.000	1	2	.500	1	2	3	5	5	0	0	4	0	5	2.5
Teasley (TOT)	1	0	6	1	2	.500	0	1	.000	0	0	---	0	0	0	1	0	0	0	0	0	2	2.0
Teasley (DET)	1	0	6	1	2	.500	0	1	.000	0	0	---	0	0	0	1	0	0	0	0	0	2	2.0
Sanni	2	0	10	1	1	1.000	0	0	---	0	0	---	1	2	3	0	1	0	1	2	0	2	1.0
<b>SHOCK</b>	<b>2</b>	<b>-</b>	<b>400</b>	<b>53</b>	<b>109</b>	<b>.486</b>	<b>6</b>	<b>21</b>	<b>.286</b>	<b>29</b>	<b>41</b>	<b>.707</b>	<b>10</b>	<b>44</b>	<b>54</b>	<b>35</b>	<b>39</b>	<b>0</b>	<b>10</b>	<b>36</b>	<b>4</b>	<b>141</b>	<b>70.5</b>
<b>STORM</b>	<b>2</b>	<b>-</b>	<b>400</b>	<b>50</b>	<b>116</b>	<b>.431</b>	<b>9</b>	<b>27</b>	<b>.333</b>	<b>33</b>	<b>41</b>	<b>.805</b>	<b>14</b>	<b>36</b>	<b>50</b>	<b>36</b>	<b>48</b>	<b>3</b>	<b>15</b>	<b>34</b>	<b>5</b>	<b>142</b>	<b>71.0</b>

## SEATTLE STORM VS. SHOCK

### 2009 RECORD: 1-1

### HOME (0-1)

### AWAY (1-0)

PLAYER	G	GS	MIN	FG	FGA	PCT	FG3	FG3A	3PCT	FT	FTA	PCT	OR	DR	REB	AST	PF	DQ	STL	TO	BLK	PTS	AVG
Jackson	2	2	58	18	36	.500	5	10	.500	6	7	.857	3	8	11	1	4	0	4	5	1	47	23.5
Bird	2	2	74	8	18	.444	1	7	.143	6	6	1.000	2	3	5	14	2	0	6	6	0	23	11.5
Cash	2	2	62	8	22	.364	1	3	.333	6	7	.857	2	8	10	7	7	1	0	6	2	23	11.5
Gearlds	1	0	16	4	6	.667	2	2	1.000	0	0	---	1	1	2	1	0	0	1	1	0	10	10.0
Little	2	2	60	5	14	.357	0	0	---	8	13	.615	4	6	10	3	7	0	3	5	0	18	9.0
Wright	2	2	48	5	9	.556	0	0	---	2	2	1.000	1	1	2	7	12	0	3	1	12	6.0	
Burse	2	0	34	2	5	.400	0	0	---	1	2	.500	1	4	5	1	9	0	1	4	0	5	2.5
Johnson	2	0	35	0	6	.000	0	5	.000	4	4	1.000	0	2	2	2	4	0	0	0	4	2.0	
Batkovic-Brown	2	0	4	0	0	---	0	0	---	0	1	1	0	1	1	0	1	0	0	3	0	0	0.0
Robinson	2	0	9	0	0	---	0	0	---	0	0	---	0	2	2	0	2	0	0	1	0	0	0.0
<b>STORM</b>	<b>2</b>	<b>-</b>	<b>400</b>	<b>50</b>	<b>116</b>	<b>.431</b>	<b>9</b>	<b>27</b>	<b>.333</b>	<b>33</b>	<b>41</b>	<b>.805</b>	<b>14</b>	<b>36</b>	<b>50</b>	<b>36</b>	<b>48</b>	<b>3</b>	<b>15</b>	<b>34</b>	<b>5</b>	<b>142</b>	<b>71.0</b>
<b>SHOCK</b>	<b>2</b>	<b>-</b>	<b>400</b>	<b>53</b>	<b>109</b>	<b>.486</b>	<b>6</b>	<b>21</b>	<b>.286</b>	<b>29</b>	<b>41</b>	<b>.707</b>	<b>10</b>	<b>44</b>	<b>54</b>	<b>35</b>	<b>39</b>	<b>0</b>	<b>10</b>	<b>36</b>	<b>4</b>	<b>141</b>	<b>70.5</b>

# SEATTLE STORM

## 2010 SCHEDULE

Sunday, June 27	vs. Seattle	3:00 p.m.
Sunday, July 25	at Seattle	8:00 p.m.
Tuesday, August 3	vs. Seattle	7:00 p.m.
Saturday, August 7	at Seattle	9:00 p.m.

## ALL-TIME SERIES RECORDS

	TOTAL	HOME	ROAD
Regular Season	10-8	5-4	5-4
Post-Season	--	--	--
<b>TOTAL</b>	<b>10-8</b>	<b>5-4</b>	<b>5-4</b>

## CURRENT STREAKS (REGULAR SEASON ONLY)

SITE	LAST WIN	SCORE	LAST LOSS	SCORE	STREAK
At home	6/4/08	77-67	8/18/09	75-79	Lost 1
On the road	7/15/09	66-63	6/7/08	67-75	Won 1
Overall	7/15/09	66-63	8/18/09	75-79	Lost 1

## SERIES FACTS (REGULAR SEASON ONLY)

Largest Winning Margin	27, vs. Seattle, June 20, 2007 (97-70)
Largest Losing Margin	19, at Seattle, August 8, 2004 (67-86)
Most Points Scored	97, vs. Seattle, June 20, 2007 (97-70)
Most Points Allowed	86, at Seattle, August 17, 2003 (95-86)
Fewest Points Scored	59, vs. Seattle, July 28, 2002 (59-72)
Fewest Points Allowed	56, vs. Seattle, July 12, 2000 (61-56)

## SHOCK INDIVIDUAL RECORDS

Points	33, Katie Smith vs. Seattle, June 4, 2008
Rebounds	18, Cheryl Ford @ Seattle, July 28, 2006
Assists	8, Deanna Nolan vs. Seattle, June 4, 2008

## STORM INDIVIDUAL RECORDS

Points	36, Lauren Jackson August 18, 2009
Rebounds	13, Lauren Jackson @ Seattle, August 17, 2003
	13, Ashley Robinson vs. Seattle, July 28, 2006
Assists	8, Sue Bird vs. Seattle, September 8, 2004
	8, Sue Bird vs. Seattle, June 4, 2008
	8, Sue Bird @ Seattle, June 7, 2008

## 2009 RESULTS (1-1)

DATE	SITE	W/L	SCORE	DET. HIGH PTS.	DET. HIGH REB.	DET. HIGH AST	ATL. HIGH PTS.	ATL. HIGH REB	ATL. HIGH AST.
Jul 15	Seattle	W	66-63	Smith 19	Ford 8	Nolan 7	Little 12	Little 6	Bird 6
Aug 18	Detroit	L	75-79	Nolan 29	McWilliams-Franklin 8	Smith 5	Jackson 36	Jackson 7	Bird 8

## ALL-TIME vs. SEATTLE

### 2000

June 28	@ SEA	W	82-78
July 12	SEA	W	61-56

### 2001

July 24	@ SEA (OT)	L	69-74
---------	------------	---	-------

### 2002

July 28	SEA	L	59-72
---------	-----	---	-------

### 2003

July 18	SEA	W	74-61
Aug. 17	@ SEA	W	95-86

### 2004

July 10	SEA	W	70-65
Sept. 8	@ SEA	L	67-86

### 2005

June 8	SEA	L	61-76
July 23	@ SEA	L	71-74

### 2006

July 28	@ SEA	W	77-67
Aug. 8	SEA	L	79-81

### 2007

June 20	@ SEA	W	87-71
Aug. 9	SEA	W	97-70

### 2008

June 4	SEA	W	77-67
June 7	@ SEA	L	67-75

### 2009

July 15	@SEA	W	66-63
Aug. 18	SEA	L	75-79





# WASHINGTON MYSTICS



Verizon Center  
601 F ST NW, 3rd Floor  
Washington, DC 20004  
Tel: (202) 527-7540 | Fax: (202) 827-7539



**JULIE PLANK**  
Head Coach

## DIRECTORY

- Owner . . . . . Lincoln Holdings LLC
- Chairman . . . . . Ted Leonsis
- President & Managing Partner . . . . . Sheila C. Johnson
- Chief Operating Officer . . . . . Greg Bibb
- General Manager & Vice President . . . . . Angela Taylor
- Head Coach . . . . . Julie Plank
- Assistant Coaches . . . . . Lubomyr Lichonsak, Trudi Lacey, Vicky Bullett
- Certified Athletic Trainer . . . . . Navin Hettiarachchi
- Strength & Conditioning Coach . . . . . Lisa Ciaravella
- Basketball Operations Coordinator . . . . . Natalia Isaac
- Manager, Team Operations . . . . . Mikhail Ovechkin
- Equipment Manager . . . . . Cassandra Lockett
- Vice President, Communications . . . . . Ketsia Colimon

## GENERAL INFORMATION

- Team Colors . . . . . Black, Blue and Bronze
- Arena . . . . . Verizon Center (10,152)
- Radio Station . . . . . www.washingtonmystics.com
- Television . . . . . www.washingtonmystics.com
- Official Web Site . . . . . www.washingtonmystics.com

## BACKGROUND

- Founded . . . . . 1998
- 2009 Record . . . . . 16-18, T4th in Eastern Conference
- 2009 Playoffs . . . . . Lost in First Round to Indiana

### SHOCK VS. WASHINGTON MYSTIC

2009 RECORD: 1-2

HOME (0-1)

AWAY (1-1)

PLAYER	G	GS	MIN	FG	FGA	PCT	FG3	FG3A	3PCT	FT	FTA	PCT	OR	DR	REB	AST	PF	DQ	STL	TO	BLK	PTS	AVG
Nolan	3	3	103	20	47	.426	1	9	.111	5	8	.625	6	4	10	14	10	0	1	6	0	46	15.3
McWilliams	3	3	99	14	25	.560	0	1	.000	9	10	.900	3	18	21	9	9	0	3	6	3	37	12.3
Smith	3	3	109	11	23	.478	4	10	.400	6	6	1.000	2	10	12	9	6	0	1	9	0	32	10.7
Kelly (TOT)	1	0	11	3	5	.600	0	0	---	4	4	1.000	1	0	1	0	3	0	0	2	1	10	10.0
Zellous	3	1	66	8	25	.320	0	4	.000	13	18	.722	0	9	9	6	12	0	3	5	1	29	9.7
Braxton	2	0	32	7	15	.467	0	0	---	3	6	.500	3	6	9	2	8	0	2	6	1	17	8.5
Sanni	3	0	37	8	15	.533	0	0	---	3	4	.750	2	5	7	5	6	0	1	3	2	19	6.3
Teasley (TOT)	2	2	26	3	5	.600	2	3	.667	4	4	1.000	1	1	2	4	9	0	1	1	0	12	6.0
Ford	2	2	45	5	10	.500	0	0	---	0	2	.000	6	6	12	0	5	0	2	3	0	10	5.0
Hornbuckle	3	2	71	6	19	.316	3	4	.750	0	0	---	3	9	12	8	10	0	6	8	1	15	5.0
Haynie	2	0	11	2	3	.667	1	2	.500	0	0	---	0	1	1	0	3	0	0	1	0	5	2.5
Farris	3	1	17	1	2	.500	0	0	---	4	4	1.000	1	2	3	0	3	0	1	3	0	6	2.0
Schumacher	1	0	10	0	0	---	0	0	---	0	0	---	0	0	0	0	2	0	0	0	1	0	0.0
<b>SHOCK</b>	<b>3</b>	<b>-</b>	<b>600</b>	<b>82</b>	<b>184</b>	<b>.446</b>	<b>9</b>	<b>30</b>	<b>.300</b>	<b>43</b>	<b>58</b>	<b>.741</b>	<b>26</b>	<b>70</b>	<b>96</b>	<b>53</b>	<b>74</b>	<b>0</b>	<b>20</b>	<b>53</b>	<b>9</b>	<b>216</b>	<b>72.0</b>
<b>MYSTICS</b>	<b>3</b>	<b>-</b>	<b>600</b>	<b>80</b>	<b>188</b>	<b>.426</b>	<b>15</b>	<b>49</b>	<b>.306</b>	<b>47</b>	<b>65</b>	<b>.723</b>	<b>31</b>	<b>66</b>	<b>97</b>	<b>44</b>	<b>63</b>	<b>0</b>	<b>25</b>	<b>49</b>	<b>11</b>	<b>222</b>	<b>74.0</b>

### WASHINGTON MYSTIC VS. SHOCK

2009 RECORD: 2-1

HOME (1-1)

AWAY (1-0)

PLAYER	G	GS	MIN	FG	FGA	PCT	FG3	FG3A	3PCT	FT	FTA	PCT	OR	DR	REB	AST	PF	DQ	STL	TO	BLK	PTS	AVG
Beard	3	3	95	17	41	.415	4	13	.308	9	11	.818	2	8	10	5	10	0	5	10	2	47	15.7
Langhorne	3	2	88	13	22	.591	0	1	.000	8	9	.889	7	13	20	5	10	0	4	6	1	34	11.3
Harding	3	3	109	11	27	.407	1	6	.167	6	9	.667	1	7	8	17	4	0	3	5	1	29	9.7
Ajavon	3	0	45	9	18	.500	4	8	.500	6	8	.750	3	3	6	3	5	0	5	3	0	28	9.3
Sanford	3	1	61	10	17	.588	0	0	---	6	13	.462	7	10	17	3	9	0	2	7	3	26	8.7
Coleman	3	0	54	7	16	.438	4	10	.400	3	3	1.000	2	6	8	1	9	0	1	4	0	21	7.0
Melvin	3	3	65	8	20	.400	0	0	---	2	4	.500	8	9	17	3	6	0	2	7	2	18	6.0
Currie	3	3	55	3	17	.176	0	4	.000	7	8	.875	0	8	8	4	5	0	2	2	0	13	4.3
Mann	2	0	11	2	5	.400	2	5	.400	0	0	---	1	1	2	2	2	0	0	1	0	6	3.0
Blue	1	0	2	0	1	.000	0	0	---	0	0	---	0	1	1	0	0	0	0	0	0	0	0.0
Humphrey	1	0	10	0	4	.000	0	2	.000	0	0	---	0	0	0	1	2	0	0	0	0	2	0.0
Mosby	2	0	5	0	0	---	0	0	---	0	0	---	0	0	0	0	1	0	1	0	1	0	0.0
<b>MYSTICS</b>	<b>3</b>	<b>-</b>	<b>600</b>	<b>80</b>	<b>188</b>	<b>.426</b>	<b>15</b>	<b>49</b>	<b>.306</b>	<b>47</b>	<b>65</b>	<b>.723</b>	<b>31</b>	<b>66</b>	<b>97</b>	<b>44</b>	<b>63</b>	<b>0</b>	<b>25</b>	<b>49</b>	<b>11</b>	<b>222</b>	<b>74.0</b>
<b>SHOCK</b>	<b>3</b>	<b>-</b>	<b>600</b>	<b>82</b>	<b>184</b>	<b>.446</b>	<b>9</b>	<b>30</b>	<b>.300</b>	<b>43</b>	<b>58</b>	<b>.741</b>	<b>26</b>	<b>70</b>	<b>96</b>	<b>53</b>	<b>74</b>	<b>0</b>	<b>20</b>	<b>53</b>	<b>9</b>	<b>216</b>	<b>72.0</b>

# WASHINGTON MYSTICS

## 2010 SCHEDULE

Saturday, July 3 . . . . . at Tulsa . . . . . 7:00 p.m.  
 Sunday, August 1 . . . . . at Washington. . . . . 3:00 p.m.

## ALL-TIME SERIES RECORDS

	TOTAL	HOME	ROAD
Regular Season	25-18	13-7	12-11
Post-Season	--	--	--
<b>TOTAL</b>	<b>25-18</b>	<b>13-7</b>	<b>12-11</b>

## CURRENT STREAKS (REGULAR SEASON ONLY)

SITE	LAST WIN	SCORE	LAST LOSS	SCORE	STREAK
At home	9/11/08	78-66	6/10/09	69-75	Lost 1
On the road	8/11/09	81-77	8/7/09	66-70	Won 1
Overall	8/11/09	81-77	8/7/09	66-70	Won 1

## SERIES FACTS (REGULAR SEASON ONLY)

Largest Winning Margin . . . . . 37, at Washington, June 14, 2003 (93-56)  
 . . . . . 37, at Washington, July 18, 2008 (99-62)  
 Largest Losing Margin. . . . . 25, at Washington, July 11, 1998 (53-78)  
 . . . . . 25, at Washington, June 19, 2000 (55-80)  
 Most Points Scored . . . . . 99, at Washington, July 18, 2008 (99-62)  
 Most Points Allowed. . . . . 96, at Washington, August 4, 2000 (72-96)  
 Fewest Points Scored . . . . . 53, at Washington, July 11, 1998 (53-78)  
 Fewest Points Allowed . . . . . 52, at Washington, July 11, 2001 (64-52)  
 . . . . . 52, vs Washington, August 21, 2005 (66-52)

## SHOCK INDIVIDUAL RECORDS

Points . . . . . 26, Deanna Nolan @ Washington, June 29, 2007  
 . . . . . 26, Deanna Nolan @ Washington, July 18, 2008  
 Rebounds . . . . . 18, Cheryl Ford @ Washington, July 7, 2005  
 Assists . . . . . 9, Katie Smith vs. Washington, June 24, 2006

## MYSTIC INDIVIDUAL RECORDS

Points . . . . . 27, Chamique Holdsclaw vs. Washington, July 27, 2003  
 . . . . . 27, Chamique Holdsclaw vs. Washington, June 22, 2003  
 Rebounds . . . . . 16, Chamique Holdsclaw vs. Washington, July 10, 1999 (2ot)  
 Assists . . . . . 9, Andrea Nagy vs. Washington, July 10, 1999 (2ot)

## ALL-TIME vs. WASHINGTON

**1998**

June 21	@ WASH	W	70-57
June 25	WASH	W	79-71
July 11	@ WASH	L	53-78
July 22	WASH	W	76-71

**1999**

June 18	@ WASH	W	76-69
July 10	WASH (OT)	L	78-83
July 16	@ WASH	W	78-68
Aug. 2	WASH	L	70-75

**2000**

June 19	@ WASH	L	55-80
June 24	WASH	L	70-76
Aug. 4	@ WASH	L	72-96

**2001**

June 14	WASH	W	80-65
July 11	@ WASH	W	64-52
Aug. 10	WASH	W	69-63

**2002**

June 18	@ WASH	L	67-75
July 18	@ WASH	L	59-63
July 25	WASH	W	64-58

**2003**

June 14	@ WASH	W	93-56
July 27	WASH	W	81-71
Aug. 6	@ WASH	L	81-92
Aug. 25	WASH	W	68-60

**2004**

June 2	WASH	L	63-65
June 11	@ WASH	W	74-60
June 22	WASH	L	72-78
July 28	@ WASH	W	73-65

**2005**

June 24	WASH	L	55-69
July 7	@ WASH	W	76-62
Aug. 21	WASH	W	66-52
Aug. 27	@ WASH	L	67-76

**2006**

June 3	@ WASH	L	68-92
June 24	WASH	W	92-86
Aug. 11	@ WASH	L	66-78

**2007**

May 30	WASH	W	94-79
June 29	@ WASH	L	64-65
July 21	WASH	W	66-58
July 28	@ WASH	W	76-64

**2008**

July 11	WASH	W	79-66
July 18	@ WASH	W	99-62
Sept. 6	@ WASH	W	84-69
Sept. 11	WASH	W	78-66

**2009**

June 10	WASH	L	69-75
Aug 7	@ WASH	L	66-70
Aug 11	@ WASH	W	81-77

## 2009 RESULTS (1-2)

DATE	SITE	W/L	SCORE	DET. HIGH PTS.	DET. HIGH REB.	DET. HIGH AST	WAS. HIGH PTS.	WAS. HIGH REB	WAS. HIGH AST
Jun 10	WASHINGTON	L	69-75	McWilliams-14 Smith-14	Zellous-7 Sanni-7	Nolan-6	Beard-15		
Aug 7	Washington	L	66-70	Braxton-14	McWilliams-7	Nolan-6	Beard-15		
Aug 11	Washington	W	81-77	Nolan-23	McWilliams-13	McWilliams-4 Zellous-4	Beard-17		






# YEAR-BY-YEAR VS. OPPONENTS

			1998	1999	2000	2001	2002	2003	2004	2005	2006	2007	2008	2009
OPPONENT	OVERALL %		W/L	W/L	W/L	W/L	W/L	W/L	W/L	W/L	W/L	W/L	W/L	W/L
Atlanta	4/3	1.000	-	-	-	-	-	-	-	-	-	-	3/0	1/3
Charlotte	15/16	0.484	1/3	2/2	2/1	1/2	1/2	0/3	4/0	2/2	2/1	-	-	-
Chicago	12/3	0.727	-	-	-	-	-	-	-	-	4/0	3/1	1/2	4/0
Cleveland	12/9	0.571	2/2	3/1	1/2	1/2	1/2	4/0	-	-	-	-	-	-
Connecticut	19/7	0.773	-	-	-	-	-	4/0	1/3	3/1	3/0	4/0	2/1	2/2
Houston	5/14	0.263	0/2	0/2	0/1	0/2	0/1	0/1	1/1	0/2	2/0	1/1	1/1	-
Indiana	18/18	0.531	-	-	3/0	0/3	1/2	3/1	2/2	1/3	2/2	2/2	3/0	1/3
Los Angeles	10/12	0.450	3/0	1/1	0/2	0/1	0/1	1/0	0/2	1/1	1/1	2/0	0/2	1/1
Miami	4/5	0.444	-	-	2/1	1/2	1/2	-	-	-	-	-	-	-
Minnesota	9/10	0.471	-	1/1	0/1	0/1	1/1	1/0	0/2	1/1	2/0	1/1	1/1	1/1
New York	25/18	0.575	2/2	2/2	2/1	0/3	1/2	4/0	2/2	3/1	2/1	2/2	3/1	2/1
Orlando	4/9	0.308	-	3/1	0/3	1/2	0/3	-	-	-	-	-	-	-
Phoenix	10/14	0.409	0/3	0/2	0/1	1/1	1/1	1/1	1/1	1/1	0/2	2/0	2/0	1/1
Portland	2/2	0.500	-	-	0/1	2/0	0/1	-	-	-	-	-	-	-
Sacramento	11/11	0.450	3/0	0/2	1/1	0/1	1/0	0/1	1/1	0/2	1/1	1/1	1/1	2/0
San Antonio	9/4	0.727	-	-	-	-	-	1/0	2/0	2/0	2/0	1/1	0/2	1/1
Seattle	10/8	0.563	-	-	2/0	0/1	0/1	2/0	1/1	0/2	1/1	2/0	1/1	1/1
Utah	5/4	0.556	3/0	1/1	1/0	0/1	0/2	-	-	-	-	-	-	-
Washington	25/18	0.600	3/1	2/2	0/3	3/0	1/2	3/1	2/2	2/2	1/2	3/1	4/0	1/2
<b>Totals</b>	<b>209/185</b>	<b>0.531</b>	<b>17/13</b>	<b>15/17</b>	<b>14/18</b>	<b>10/22</b>	<b>9/23</b>	<b>24/8</b>	<b>17/17</b>	<b>16/18</b>	<b>23/11</b>	<b>24/10</b>	<b>22/12</b>	<b>18/16</b>
			<b>0.567</b>	<b>0.469</b>	<b>0.438</b>	<b>0.313</b>	<b>0.281</b>	<b>0.750</b>	<b>0.500</b>	<b>0.471</b>	<b>0.676</b>	<b>0.706</b>	<b>0.647</b>	<b>.529</b>





**MISCELLANEOUS**



Tulsa is nestled in the northeastern quadrant of Oklahoma, right in the heart of “Green Country.” The rolling green hills and wooded terrain of the city lies at an elevation of 700 feet above sea level and offers a temperate climate. Tulsans enjoy 227 days of sunshine a year and an average daily temperature of 61 degrees. The rainfall average is approximately 40 inches, and continually changing conditions occur in the city during all four seasons.

Our city boasts a widely diversified business base, including aerospace, telecommunications, manufacturing, construction, high technology, healthcare, education, transportation and energy.

Tulsa, one of “America’s Most Livable Communities,” is known as the Mecca for arts in Oklahoma. Art deco masterpieces are prevalent in many of our downtown buildings and churches. Spectacular works of art dot the trails of our beautiful River Parks. From the Tulsa Ballet and Tulsa Opera, to Broadway plays and musicals at the Performing Arts Center, to the Philbrook and the largest collection of Western American art at the Gilcrease, Tulsa’s rich cultural legacy greatly enhances our citizen’s quality of life.

The Tulsa Port of Catoosa is acclaimed as one of the largest, most inland river-ports in the United States. The Tulsa International Airport offers direct service to most major U.S. cities and is another important contributor to our economic growth.

Ten higher education facilities serve the metropolitan Tulsa area. Options range from community college and vocational studies to undergraduate, graduate, and professional degree programs at both public and private universities.

# BOK CENTER



The BOK Center, or Bank of Oklahoma Center, is a 19,199-seat multi-purpose arena and a primary indoor sports and event venue in Tulsa, Oklahoma. Designed to accommodate arena football, hockey, basketball, concerts, and similar events, the facility was built at a cost of \$178 million in public funds and an additional \$18 million in privately-funded upgrades. Ground was broken on August 31, 2005 and a ribbon cutting involving Tulsa musicians Garth Brooks and Hanson took place on August 30, 2008.

Designed by Cesar Pelli, the architect of the Petronas Towers in Malaysia, the BOK Center is the flagship project of Tulsa County's Vision 2025 long-range development initiative.

Location . . . . .	200 South Denver
. . . . .	Tulsa, Oklahoma, U.S.A.
Broke ground . . . . .	August 31, 2005
Opened . . . . .	August 30, 2008
Owner . . . . .	City of Tulsa
Operator . . . . .	SMG
Construction cost . . . . .	\$196 Million
Architect . . . . .	César Pelli
Capacity . . . . .	Central Stage: 19,199
	Basketball: 17,839
	Hockey: 17,096
	Arena Football: 16,582
	End Stage: 13,644





# WNBA HISTORY

## LEAGUE OFFICE

645 Fifth Ave; New York, NY 10022; (212) 688-WNBA (9622)

## WNBA TEAMS

### EASTERN CONFERENCE

Atlanta Dream

Chicago Sky

Connecticut Sun

Indiana Fever

New York Liberty

Washington Mystics

### WESTERN CONFERENCE

Los Angeles Sparks

Minnesota Lynx

Phoenix Mercury

San Antonio Silver Stars

Seattle Storm

Tulsa Shock

## HISTORY

On April 24, 1996, women's basketball announced "We Got Next" as the NBA Board of Governors approved the concept of a Women's National Basketball Association (WNBA) to begin play in June of 1997.

Since that day in 1996 there have been many firsts for the WNBA:

Val Ackerman -- the first president of the WNBA

Sheryl Swoopes -- the first player signed to the WNBA

Cynthia Cooper -- the league's first Most Valuable Player

Houston Comets -- the first WNBA Champions

Lisa Leslie -- the first WNBA player to dunk (7/30/02 vs. Miami)

Lauren Jackson -- the first international player to win MVP (2007)

Candace Parker -- the first rookie to earn the league's MVP honor (2008)

Sylvia Fowles -- the first goaltending call (vs. LA 6/3/2008)

The inaugural WNBA season tipped off on June 21, 1997, with the New York Liberty taking on the Los Angeles Sparks at the Great Western Forum in Inglewood, California. A crowd of 14,284 watched as Sparks' guard Penny Toler scored the first basket in WNBA history. The Liberty defeated the Sparks, 67-57.

## A GROWING GAME

The influence of the WNBA can be seen in the explosive growth of organized women's basketball over the past 12 seasons. An estimated 100 million women play basketball worldwide, and our league reflects this trend, featuring 23 international players from 16 countries and territories at the end of the 2008 season. Female AAU youth basketball participation has increased +277 percent since 1990 (from 28,840 to 108,758 players). Female high school basketball participation has increased 18 percent since 1990 (from 387,802 to 456,967 players). And female NCAA basketball participation has increased 43 percent since 1990 (from 10,551 to 15,096 players).

# WNBA HISTORY

## KEY PERSONNEL

Donna Orender – President

Renee Brown – Chief of Basketball Operations and Player Relations

Christopher Granger – Sr. Vice President, Team Marketing & Business Operations

Christine Godleski – COO

Jamin Dershowitz – General Counsel

Dee Kantner – Supervisor of Officials

Hilary Shaev – Vice President, Marketing

## KEY PLAYERS

Top veterans: Alana Beard (Mystics), Seimone Augustus (Lynx), Sue Bird (Storm), Tamika Catchings (Fever), Katie Douglas (Fever), Cheryl Ford (Shock), Becky Hammon (Silver Stars), Ebony Hoffman (Fever), Asjha Jones (Sun), Kara Lawson (Sun), Janel McCarville (Liberty), Cappie Pondexter (Liberty), Nicole Powell (Liberty), Katie Smith (Mystics), Diana Taurasi (Mercury), Tina Thompson (Sparks), Lindsay Whalen (Lynx), Sophia Young (Silver Stars).

## RISING YOUNG STARS

Nicky Anosike (Lynx), DeWanna Bonner (Mercury), Sylvia Fowles (Sky), Lindsey Harding (Mystics), Alexis Hornbuckle (Shock), Charde Houston (Lynx), Angel McCoughtry (Dream), Renee Montgomery (Sun), Candace Parker (Sparks), Candice Wiggins (Lynx), Shavonte Zellous (Shock).

## KEY STATS

Ball size: 28.5" (high school and NCAA women's)

3-point line: 20'6 1/4" (International)

Length of game: Four 10-minute quarters

## ALL-STAR GAME

This summer's marquee event "WNBA vs. USA Basketball: The Stars at the Sun" will showcase the world's best female basketball players under one roof when the WNBA's top talent faces the USA Basketball Women's National Team. This special event, hosted by the WNBA and the Connecticut Sun, will take place at the Mohegan Sun Arena in Uncasville, CT on Saturday, July 10. ESPN will broadcast the game with tip-off set for 3:30 p.m. ET. The USA Basketball squad will be coached Geno Auriemma.

The 2009 WNBA All-Star Game was held at Mohegan Sun Arena in Uncasville, Conn. on Saturday, July 25. It was the ninth such game in league history, and second played at Mohegan Sun, and was played in front of a sellout crowd of 9,518. The West beat the East 130-118 in the highest scoring All-Star Game in WNBA history. Swin Cash of the Seattle Storm claimed MVP honors. Cash, who tallied an All-Star record 22 points on 10-of-16, was one of five former UConn Huskies who were participating in the game.

## INSPIRING COACH

The Inspiring Coach Award is an annual honor introduced in 2007 to honor coaches who have positively influenced athletes across numerous levels and whose achievements leave an indelible mark on sports as a whole. The University of Tennessee's Pat Summitt earned the honor in 2009 for her profound impact on female athletes and her demonstrated commitment, passion, and dedication to work, family, and community. Previous winners include Kay Yow and Jody Conradt.

## INSPIRING WOMEN

The Inspiring Woman Award is an annual honor that celebrates an individual who, on a daily basis, demonstrates her ability to inspire others through her commitment, passion and dedication to work, family, and community. Past honorees include Emmy-award winning journalist Cokie Roberts, Good Morning America's Robin Roberts, Secretary of State Condoleezza Rice, and the WNBA All-Decade Team.





# WNBA HISTORY

## DAWN STALEY AWARD

The Dawn Staley Community Leadership Award was announced in 2006 and is now presented annually to the player who best exemplifies the characteristics of a leader in the community and reflects Staley's contagious leadership, spirit, charitable efforts and love for the game. Tamika Catchings won the inaugural award in 2007 while Tamika Raymond was named the winner for 2008. A member of the WNBA's All-Decade Team, Staley, who retired following the 2006 season, established herself as one of the greatest ambassadors in women's basketball history, while also demonstrating outstanding leadership qualities as a coach on the collegiate level and as a philanthropist and humanitarian.

## MARKETING

The WNBA maintains marketing, promotional, and media partnerships with a variety of top companies, each with varying levels of activation and integration in league operations.

## MARKETING PARTNERS

adidas, EA SPORTS, Gatorade, HP, Kia Motors, NIKE, Peak, Pitney Bowes, Russell, Southwest, Spalding, Starwood, T-Mobile, Toyota

## PROMOTIONAL PARTNERS

1-800-Flowers, Booz Allen, Meredith, General Mills, OfficeMax, Protégé

## MEDIA PARTNERS

IHOP, Merck, Sanofi Pasteur

New partners in 2008 included such major companies as Kia Motors, IHOP and Pitney Bowes. HP, Starwood Hotels and Resorts and "Got Milk?" all joined the WNBA as partners for the 2009 season.

The WNBA's marketing partners utilize the league to support women's sports and reach its strong fan base of women, families, and young girls through advertising in WNBA nationally televised games, national promotions, player endorsements, and special events. Through the WNBA's extensive, highly integrated relationship with adidas, the sporting goods and apparel giant not only serves as the official outfitter of the WNBA – having unveiled new uniforms across the league in 2007 – but also as the presenter of the 2007, 2008, and 2009 WNBA Drafts and in 2008 became the first-ever presenting partner of the WNBA's entire postseason, including both the playoffs and Finals.

Two WNBA teams entered the 2009 season as forerunners in the league's Marquee Partnership program, which includes multiyear deals featuring branded sponsorship of game jerseys – the Phoenix Mercury partnering with LifeLock, a giant in the identity theft industry, and the Los Angeles Sparks partnering with Farmers Insurance Group.

## ATTENDANCE / TV RATINGS

The WNBA concluded the 2009 regular season with its third consecutive year of increased attendance and second consecutive year of increased viewership on ESPN2. The WNBA regular season on ESPN2 concluded with an average of 269,000 viewers, up 8 percent versus 2008 (248,000 viewers). Regular-season games on ESPN2 saw increases in key demographics, including men 18-34 (+9 percent), men 18-49 (+14 percent), and men 23-54 (+23 percent).

For the 2009 WNBA Finals presented by adidas, average viewership on ESPN2 jumped 76 percent from 2008. The five-game series featuring the Indiana Fever and Phoenix Mercury also featured three sellouts and the highest total attendance figure (82,018) in WNBA Finals history.

# WNBA HISTORY

The WNBA has one of the top five Facebook fanbases among sports leagues, with more than 275,000 fans ([www.Facebook.com/wnba](http://www.Facebook.com/wnba)).

The WNBA's broadcast coverage in 2009 included live national telecasts of 29 regular-season and postseason contests on ESPN2 and ABC, and another 50 games on NBA TV, as well as games streamed on ESPN360.com.

In addition, fans watched more than two million streams of live and archived games through WNBA LiveAccess, a new feature on WNBA.com that provided fans with free access to more than 200 live game Webcasts - the league's most comprehensive offering - throughout the season.

In July 2007, the WNBA signed a new, eight-year TV deal with ESPN that tips off in 2009 and runs through 2016, the WNBA's 20th season. The agreement, which calls for ABC, ESPN and ESPN2 to telecast WNBA games, includes rights fees, a first for any women's pro team sports league in the U.S.

## GLOBAL REACH

Now in its second decade, the WNBA has a wide impact on overseas markets. In 2009, for the third straight year, WNBA games and programming reached a record 203 countries in 32 languages, surpassing the previous total of 198 countries. Included were television agreements in six new countries: Argentina, Bulgaria, Jamaica, Pan Africa, South Korea and China. In addition, for the fourth consecutive year, fans in China were able to view WNBA action via live Webcasts on [NBA.com/china](http://NBA.com/china).

WNBA rosters for the 2009 season featured 18 international players from 11 countries and territories. Among the league's international contingent are the Seattle Storm's Lauren Jackson (Australia), Indiana Fever's Tammy Sutton-Brown (Canada), San Antonio Silver Stars' Sophia Young (St. Vincent), and Los Angeles Sparks' Ticha Penicheiro (Portugal).

## OWNERSHIP

Seven WNBA teams now fall under the independent ownership model: the Atlanta Dream, Chicago Sky, Connecticut Sun, Los Angeles Sparks, Seattle Storm, Tulsa Shock and Washington Mystics.

With the announcement on Oct. 20, 2009 that the Detroit Shock would relocate to Tulsa, Okla., Tulsa Pro Hoops L.L.C. will begin play in 2010 and is led by Bill Cameron and David Box. Force 10 Hoops, L.L.C., the entity owned by Seattle businesswomen and civic leaders Anne Levinson, Ginny Gilder, Lisa Brummel and Dawn Trudeau, purchased the Seattle Storm on Feb. 28, 2008. In October, 2009, Kathy Betty purchased the Atlanta Dream. In addition, the Los Angeles Sparks opened the 2007 season with new ownership after Kathy Goodman and Carla Christofferson, two long-time season ticket holders, bought the Sparks on Dec. 7, 2006. They joined Sheila Johnson's Washington Mystics, Michael Alter's Chicago Sky, and the Mohegan Tribe's Connecticut Sun as independently owned WNBA franchises.

Seven women serve as owners of WNBA teams: Dr. Sheila Johnson (Washington Mystics); Kathy Goodman and Carla Christofferson (Los Angeles Sparks); Kathy Betty (Atlanta); and Anne Levinson, Ginny Gilder, Lisa Brummel and Dawn Trudeau (Seattle Storm). An eighth, musical artist Michelle Williams, formerly of "Destiny's Child," is a minority owner of the Chicago Sky.

Johnson, a co-founder of Black Entertainment Television, became the WNBA's first African-American female owner on May 24, 2005 when she joined Ted Leonsis' Lincoln Holdings LLC, which in turn purchased the Washington Mystics from Washington Wizards' owner Abe Pollin.



## KEY HIGHLIGHTS

Diana Taurasi won both the 2009 WNBA MVP award and the 2009 WNBA Finals MVP award. Lisa Leslie of the Los Angeles Sparks became the first WNBA player to capture the regular-season, All-Star and Finals MVP awards during the 2001 season.

In 2008, Candace Parker became the first WNBA player to win Rookie of the Year and Most Valuable Player of the Year in the same season. The first selection in the 2008 WNBA Draft, she earned both honors after leading the league in double-doubles and rebounds per game, while also ranking second in blocks per game and fourth in points per game. She also became just the second player (Lisa Leslie), to dunk in a WNBA game.

While Diana Taurasi of the Phoenix Mercury won her first WNBA MVP award in 2009, there have been several repeat honorees. Lisa Leslie of the Los Angeles Sparks earned the award in 2006, 2001, and 2004. Leslie joined the Houston Comets' Sheryl Swoopes as the only players in WNBA history to capture MVP honors three times. Two players have won the award twice in a career: Houston's Cynthia Cooper (1997, 1998) and Seattle's Lauren Jackson (2003, 2007). The others to capture MVP honors are Yolanda Griffith (then with Sacramento in 1999) and Los Angeles' Candace Parker (2008, when she became the first rookie in league history to earn the award).

Taurasi rewrote the WNBA scoring records in 2006 when she led the league with 25.3 points per contest, became the first WNBA player to top 800 points in a single season (860), and the single-season mark for three-point field-goals (121) and the single-game mark for points (47, a number later equaled by the Storm's Lauren Jackson in 2007).

There is only one player who has reached 6,000 points in her WNBA career. Lisa Leslie, who retired following the 2009 season, ranks at the top of the WNBA's all-time scoring leaders with 6,263 points. The players who have passed the 5,000 point plateau are Tina Thompson, Katie Smith, and Lauren Jackson.

Lauren Jackson became the youngest (26 years, 77 days) and fastest (209 games) to score her 4,000th career point on July 27, 2007. However, that record was broken when Diana Taurasi reached the same milestone on July 27, 2009 in just 197 games.

Sheryl Swoopes, who earned MVP and Defensive Player of the Year honors in 2000 and 2002, made WNBA history with the league's first triple-double (14 points, 15 rebounds, 10 assists) vs. the Detroit Shock on July 27, 1999.





# WNBA CARES



Through WNBA Cares, the WNBA is deeply committed to creating programs that improve the quality of life for all people, with a special emphasis on education, youth and family development and health and wellness.



## WNBA GREEN

The WNBA is committed to a long-term environmental plan through the implementation of sustainable business practices and procedures that decrease the league's carbon footprint and contribute to a clean, healthy environment. The WNBA Greening Initiative is an innovative program designed to reduce the environmental impact of the league's operations and events.



## BREAST HEALTH AWARENESS

The WNBA Breast Health Awareness program has focused on generating awareness and educating women about breast cancer in addition to raising funds for the initiative.



## WNBA FIT

Encourages girls and women of all ages to learn more about their bodies and the importance of physical fitness through programs related to health, fitness, nutrition and self-esteem. Programming inspires girls and women to get started on "being fit" through small changes in their daily routine.

The NBA FIT/WNBA FIT Challenge is free for boys and girls ages 14 and under, and encourages participants to maintain healthy, active lifestyles. The competition will offer more than 100,000 youngsters the chance to demonstrate their physical fitness through a time-based fitness course that includes line sprints, jump rope, speed revolutions, wall passes, and defensive shuffles. The challenge tests participants' speed, strength, agility, and overall physical fitness.

Dribble, Dish & Swish is free for boys and girls ages 7 to 12 and encourages participants to be active and to maintain healthy lifestyles. The competition gives participants the opportunity to showcase their fundamental basketball skills and physical fitness through a time-based, half-court obstacle course. The local champion in each age and gender group will receive an all-expense paid trip to NBA All-Star 2010 in Dallas, Texas, where they will compete in the national finals for the chance serve as a ball kid at a select NBA All-Star event.



## READ TO ACHIEVE

A year-round, league-wide initiative that promotes the values of reading and on-line literacy and encourages families and adults to read regularly with young children. The program includes special reading time-outs, the donation of books and literacy materials to schools and community based organizations, and the creation of Reading and Learning Centers and Reading Corners throughout the world.



## VACCINES FOR TEENS

A national multimedia campaign designed to educate teens and their parents about the importance of vaccination against, potentially life-threatening diseases.





# 2010 WNBA OFFICIALS LIST

<b>LAST, FIRST</b>	<b>UNIFORM #</b>
BASS, LAUREN . . . . .	11
BLAUCH, SUSAN . . . . .	4
BONNER, AMY . . . . .	31
BREWTON, ERIC . . . . .	55
BROOKS, DENISE . . . . .	9
CLAYTON, MARCUS . . . . .	25
DAVIS, PENNY . . . . .	27
DAWKINS, TONY . . . . .	24
FORSBERG, MAJ . . . . .	34
GREENE, TIM . . . . .	46
GRINTER, FELICIA . . . . .	44
GULBEYAN, ROY . . . . .	42
HUMPHREY, DARYL . . . . .	8
INOUYE, CAMERON . . . . .	13
JARRETT, BYRON . . . . .	21
MAUER, THOMAS . . . . .	45
PANTOJA, BRENDA . . . . .	43
PRICE, MICHAEL . . . . .	39
SIMPSON, LAMONT . . . . .	38
SMITH, BILLY . . . . .	35
SMITH, JEFFREY . . . . .	53
SPARROCK, KEVIN . . . . .	49
STEVENS, CLARKE . . . . .	7
SUFFREN, ANGELICA . . . . .	28
TIVEN, JOSH . . . . .	58
TWARDOSKI, SCOTT . . . . .	17
WALKER, KURT . . . . .	18
WHALEY, MARISSA . . . . .	48
WILLIAMS, JAMES . . . . .	52





## NEWSPAPER

### Tulsa World

**Address:** . . . . .315 S. Boulder Ave.  
 . . . . .Tulsa, OK 74103  
**Phone:** . . . . .(918) 583-2161  
**Sports Dept:** . . . . .(918) 581-8354  
 . . . . .www.tulsaworld.com.  
**Sports Editor:** . . . . .Mike Strain  
 . . . . .(918) 581-8356  
 . . . . .mike.strain@tulsaworld.com  
**Shock Beat Reporter:** .Lynn Jacobsen  
 . . . . .(918) 581-8461  
 . . . . .lynn.jacobsen@tulsaworld.com

## WIRE SERVICES

### Associated Press-Tulsa Bureau

**Address:** . . . . .PO Box 1770  
 . . . . .Tulsa, OK 74102  
**Phone:** . . . . .584-4346  
**Fax:** . . . . .584-4654  
**News Editor:** . . . . .Justin Juozapavicius  
 . . . . .jjuozapavicius@ap.org

## TELEVISION

### KJRH- 2NBC

**Address:** . . . . .3701 S. Peoria  
 . . . . .P.O. Box 2, 74101  
**Phone:** . . . . .743-2222  
**Newsroom:** . . . . .742-6397  
 . . . . .news@kjrh.com  
**Phone:** . . . . .748-1590  
**Fax:** . . . . .748-1436  
**Sports Director:** . . . . .Al Jerkens  
 . . . . .jerkens@kjrh.com

### KOTV- 6CBS

**Address:** . . . . .302 S. Frankfort Ave.  
 . . . . .P.O. Box 6, 74101  
**Phone:** . . . . .582-6666  
 . . . . .newsdesk@newson6.net  
 . . . . .Newsroom  
**Phone:** . . . . .732-6105  
**Fax:** . . . . .732-6185  
**Sports Director:** . . . . .John Holcomb  
 . . . . .john.holcomb@newson6.net

### KTUL- 8ABC

**Address:** . . . . .3333 S. 29th W. Ave  
 . . . . .P.O. Box 8 74101  
**Phone:** . . . . .445-8888  
**Fax:** . . . . .445-9359

### Newsroom

**Phone:** . . . . .445-9371  
**Fax:** . . . . .445-9359  
 . . . . .desk@ktulhome.net  
**Sports Director:** . . . . .Chris Lincoln  
 . . . . .clincoln@ktul.com

### KOKI- 23FOX

**Address:** . . . . .2625 S. Memorial, 74129  
**Phone:** . . . . .491-0023  
**Fax:** . . . . .388-0516  
 . . . . .news@fox23.com

### Newsroom

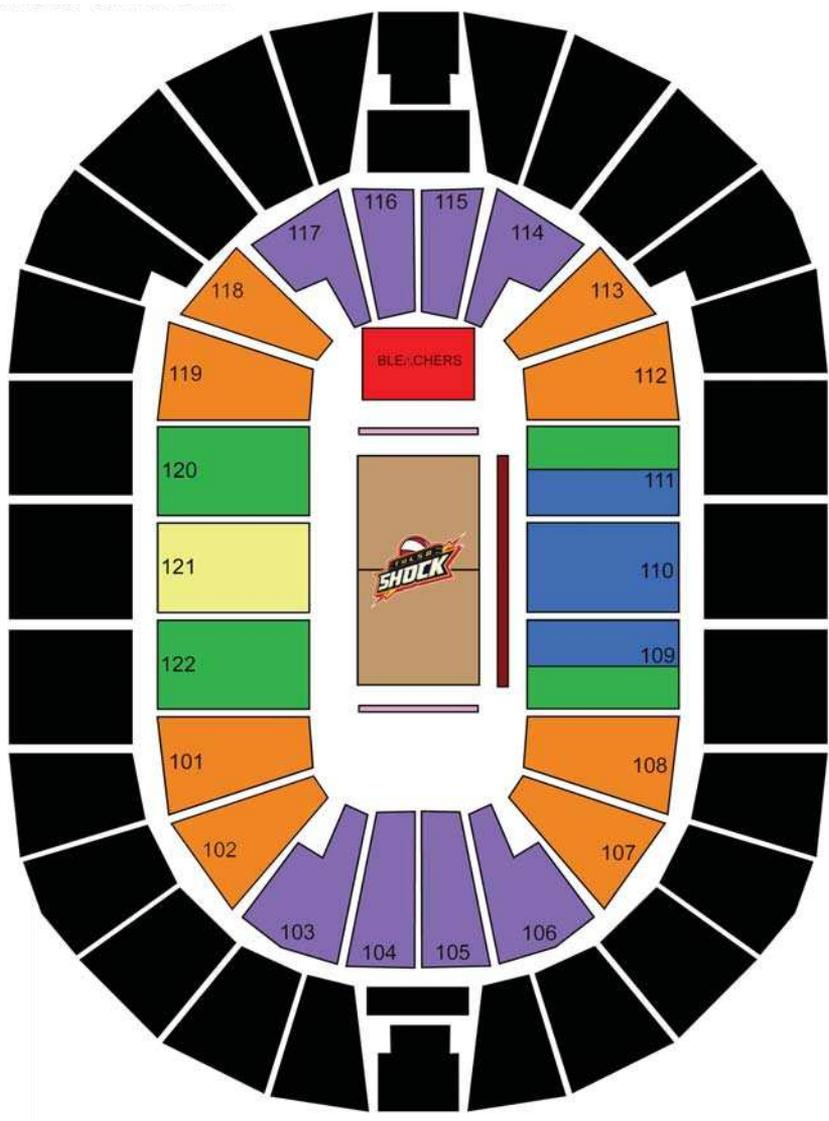
**Phone:** . . . . .388-5353  
**Sports Director:** . . . . .Steve Layman  
 . . . . .slayman@fox23.com

# SHOCK PARTNERS





# TICKET PRICES



**Prices** – Single game price/Season price

- \$125/\$1890
- \$115/\$1710
- \$70/\$1062
- \$48/\$630
- \$39/\$450
- \$31/\$360
- \$21/\$270
- \$15/\$180
- \$10

1-877-90-HOOPS | 599-WNBA | [tulsashock.net](http://tulsashock.net) | [bokcenter.com](http://bokcenter.com)



# 2010 SCHEDULE

## TULSA SHOCK

### MAY

SUN	MON	TUES	WED	THURS	FRI	SAT
						1
						2
	3	4	5	6	7	8
9 Sea 1pm Preseason	10	11	12	13	14	15 Min 7pm
16	17	18	19	20 SA 11:30am	21	22
23 @Min 6pm	24	25 Phx 6pm	26	27 Ind 7pm	28	29
30						
31						

### JUNE

SUN	MON	TUES	WED	THURS	FRI	SAT
		1	2	3	4 Min 7pm	5 @Chi 7pm
6	7	8	9	10	11 @SA 7pm	12 @Phx 9pm
13	14	15	16	17	18 @Min 7pm	19 Min 7pm
20	21	22	23 @Atl 11am	24	25 NY 7pm	26
27 Sea 3pm	28	29 Con 7pm	30			

### JULY

SUN	MON	TUES	WED	THURS	FRI	SAT
				1	2	3 Wash 7pm
4	5	6	7	8 @Ind 6pm	9	10
11	12	13 LA 6pm	14	15	16 @SA 7pm	17 @Phx 9pm
18	19	20 @LA 6pm	21	22 Phx 7pm	23	24
25 @Sea 8pm	26	27 Atl 12:30pm	28	29	30 SA 7pm	31

### AUGUST

SUN	MON	TUES	WED	THURS	FRI	SAT
1 @Wash 3pm	2	3 Sea 7pm	4	5	6	7 @Sea 9pm
8	9	10	11	12	13 @SA 7pm	14 LA 7pm
15	16	17 @Con 6:30pm	18	19 @NY 7pm	20	21 Chi 7pm
22	23	24	25	26	27	28
29	30	31				



Atl - Atlanta



Chi - Chicago



Con - Connecticut



NY - New York



Phx - Phoenix



SA - San Antonio



Ind - Indiana



LA - Los Angeles



Min - Minnesota



Sea - Seattle



Wash - Washington

All times Central

Home games